
Hellenic Exchanges – Athens Stock Exchange S.A.



Friday, 24 May, 2024

Year: 145 Trading Day No: 96





Daily Official List

Year: 145 Trading Day No: 96

Friday, 24 May, 2024

Disclaimer:

Hellenic Exchanges-Athens Stock Exchange S.A endeavours to ensure that the data and other material ("Information") presented on the Daily Official List are accurate and complete, but it is not liable for any errors or omissions of data or /and for the accuracy, credibility, updating and completeness of the aforesaid information nor it has any liability arising directly or indirectly from the use of the above Information.

The Company is not liable for the accuracy of the data included in listed companies' announcements. Only the sender of such an announcement is fully and solely liable for any infringement of third party's rights from the content of such announcement, All contents of the Daily Official List are provided only for information purposes and do not constitute investment advice or solicitation to invest in securities or other products listed for trading on the Exchange.

You acknowledge and agree that the Company is the owner of any property rights related to any Information appearing on the Daily Official List including intellectual property rights copyright, trademarks, etc.

The above data are a property of the Hellenic Exchanges-Athens Exchange and are copyright protected. Users are forbidden to reproduce, modify, copy, sale, transmit or redistribute, by all reproduction means and methods, part or the whole of the above data, without reference to their source.

The commercial exploitation of these data is, also, forbidden by third parties. Hellenic Exchanges-Athens Exchange does not carry any responsibility, direct or indirect, derived from usage or accidental alteration of the above data when used by third parties.

Hellenic Exchanges – Athens Stock Exchange S.A.

110 Athinon Ave.,10442 Athens, Tel: (210) 33.66.800, Fax: (210) 32.13.938 www.athexgroup.gr

Thessalonica Stock Exchange Center (T.S.E.C)

Athex Members Guarantee Fund

16-18 Katouni Str., Thessalonica 546 25 Tel: (2310) 567.667, Fax: (2310) 530.545

14-16 Fidiou Str., Athens 106 78, Tel: (210) 33.04.682, Fax: (210) 33.04.155

Hellenic Republic Capital Market Commission

1 Kolokotroni Str. & 1 Stadiou Str., Athens 10562 Tel: (210) 33.77.100 Fax: (210) 33.77.173

Hellenic Exchanges – Athens Stock Exchange S.A. Sales & Business Development Division

Daily Official List

Year: 145 Trading Day No: 96

Friday, 24 May, 2024

Table of Contents

Section 1: Statistical Figures of Securities, Derivatives and Lending

Summary of Markets

Athex Indices

Analytic Figures for Athex Market's Boards and Categories

Trading Details by Athex Sectors and Financial Instruments (ETFs)

Top 10 best & worst performing Shares

Derivatives Summary

Section 2: Analytic Figures of Shares Transactions

Analytic Figures of Shares Transactions

Shares' Notes

Section 3: Figures of Securities Transactions

Securities Blocks Details

Shares Rights Details

Stock Borrowing

Forced Sales Details

Forced Sales Registered Shares

Exchange Traded Funds (ETFs) Characteristics

Section 5: Bonds traded in Fixed Income Assets Market

Convertible Corporate Bonds - Regulated Market

Non Convertible Corporate Bonds - Regulated Market

Government Bonds

Treasury Bills & Zero Coupon Government Bonds

Government Bonds Traded with the Open Outcry Method

State Banks Bonds

Section 6: Additional Infos

Athex & ATHEXClear Members List

List of Stocks under Market Making operations

Section 7: Derivatives Market Analytic Figures

Index Futures

Stock Futures

Index Options

Stock Options

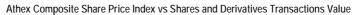
Stock Lending Analytic Figures

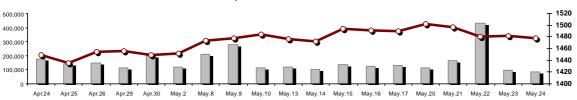
Appendix A: Sectors codification for listed companies

Section codification follows the corresponding from the Greek version of Daily Official List for reference purposes.

Year: 145 Trading Day No: 96 Friday, 24 May, 2024

Summary of Markets

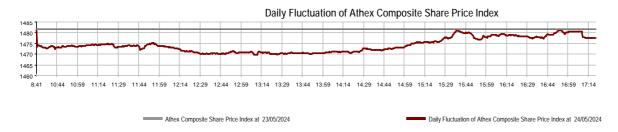






| - | | | | | |
|---------------------------------------------------------------------------------------------|----------------------|---------|----------------------------------------------------|----------|---------|
| Athex Capitalisation (mill. €) **: | 101,863.93 | | Derivatives Total Open Interest | 512,935 | |
| Daily change: mill. € % | -199.69 | -0.20% | in Index Futures % daily chng | 4,922 | 1.21% |
| Yearly Avg Capitalisation: mill. € % chng prev year Avg | 96,372.42 | 19.89% | in Stock Futures % daily chng | 506,680 | 0.34% |
| Athex Composite Share Price Index % daily chng | 1,477.69 | -0.27% | in Index Options % daily chng | 841 | 20.14% |
| Athex Composite Share Price Index Capitalisation (mill. \in) Daily change (mill. \in) | 92,589.06 -228.38 | | in Stock Options % daily chng | 492 | 0.00% |
| Securities' Transactions Value with Block Trades Method 6-1 (t | 86,483.50 | | Derivatives Contracts Volume: | 18,788 | |
| Daily change: % | -11,553.29 | -11.78% | Daily change: pieces % | 3,613 | 23.81% |
| YtD Avg Trans. Value: thou. \in \mid % chng prev year Avg | 143,747.58 | 31.19% | YtD Avg Derivatives Contracts % chng prev year Avg | 36,245 | -17.55% |
| Blocks Transactions Value of Method 6-1 (thou. €) | 5,045.20 | | Derivatives Trades Number: | 1,133 | |
| Blocks Transactions Value of Method 6-2 & 6-3 (thou. €) | 0.00 | | Daily change: number % | -234 | -17.12% |
| Bonds Transactions Value (thou.€) | 621.40 | | YtD Avg Trades number % chng prev year Avg | 2,022 | -13.24% |
| Securities' Transactions Volume with Block Trades Method 6-1 (| (tho 16,593. | 01 | Lending Total Open Interest | 259,539 | |
| Daily change: thou. pieces % | -2,006.57 | -10.79% | Daily change: pieces % | -107,367 | -29.26% |
| YtD Avg Volume: % chng prev year Avg | 31,924.47 | -5.04% | Lending Volume (Multilateral/Bilateral) | 9,822 | |
| Blocks Transactions Volume of Method 6-1 (thou. Pieces) | 892.24 | | Daily change: pieces % | 7,522 | |
| Blocks Transactions Volume of Method 6-2 & 6-3 (thou. Pieces) Bonds Transactions Volume | 0.00 | | Multilateral Lending | 3,822 | |
| Donus Hansactions volume | - 12,000 | | Bilateral Lending | 6,000 | |
| | | | | | |
| Securities' Trades Number with Block Trades Method 6-1 | 31,995 | | Lending Trades Number: | 6 | 500.00% |
| Daily change: number % | -3,118 | -8.88% | Daily change: % | 5 | |
| YtD Avg Trades number % chng prev year Avg | 41,357 | 14.17% | Multilateral Lending Trades Number | 5 | |
| Number of Blocks Method 6-1 | 8 | | Bilateral Lending Trades Number | 1 | |
| Number of Blocks Method 6-2 & 6-3 | 0 144 | | Ended Lending Hudoo Humbol | | |
| Number of Bonds Transactions | 144 | | | | |





| Athex Indices | | | | | | | | | |
|------------------------------------------|-------------------|------------|--------|--------|-----------|-----------|----------|-----------|-------------|
| Index name | 24/05/2024 | 23/05/2024 | pts. | % | Min | Max | Year min | Year max | Year change |
| Athex Composite Share Price Index | 1,477.69 Œ | 1,481.65 | -3.96 | -0.27% | 1,469.72 | 1,481.65 | 1,293.14 | 1,505.35 | 14.27% # |
| Athex Composite Index Total Return Index | 2,708.23 Œ | 2,715.48 | -7.25 | -0.27% | 2,693.62 | 2,715.48 | 2,355.44 | 2,756.70 | 14.98% # |
| Athex ESG Index | 1,683.19 Œ | 1,687.50 | -4.31 | -0.26% | 1,673.42 | 1,688.61 | 1,471.77 | 1,722.97 | 14.37% # |
| ATHEX Alternative Market Price Index | 14,149.78 Œ | 14,150.77 | -0.99 | -0.01% | 14,097.94 | 14,236.41 | 9,352.11 | 15,217.49 | 51.30% # |
| FTSE/Athex Large Cap | 3,581.13 Œ | 3,589.74 | -8.61 | -0.24% | 3,560.43 | 3,592.72 | 3,122.79 | 3,665.50 | 14.68% # |
| FTSE/Athex Mid Cap Index | 2,367.02 Œ | 2,379.64 | -12.62 | -0.53% | 2,353.76 | 2,379.64 | 2,167.92 | 2,459.55 | 5.16% # |
| FTSE/ATHEX High Dividend Yield Index | 4,137.01 Œ | 4,144.03 | -7.02 | -0.17% | 4,117.31 | 4,145.45 | 3,752.57 | 4,217.66 | 9.69% # |
| FTSE/Athex Market Index | 855.52 Œ | 857.67 | -2.15 | -0.25% | 850.76 | 858.20 | 746.82 | 875.18 | 14.56% # |
| FTSE/Athex Banks | 1,304.46 Œ | 1,306.48 | -2.02 | -0.15% | 1,289.06 | 1,310.16 | 1,057.67 | 1,349.28 | 22.87% # |
| FTSE/ATHEX TECHNOLOGY & TELECOMMUNICAT | 5,501.61 Œ | 5,518.16 | -16.55 | -0.30% | 5,479.68 | 5,542.88 | 4,915.95 | 5,705.00 | 8.46% # |
| FTSE/ATHEX FINANCIAL SERVICES | 6,131.83 Œ | 6,141.50 | -9.67 | -0.16% | 6,061.16 | 6,158.50 | 4,996.31 | 6,339.99 | 22.29% # |
| FTSE/ATHEX REAL ESTATE | 4,730.57 Œ | 4,742.09 | -11.52 | -0.24% | 4,701.86 | 4,748.11 | 4,639.72 | 5,120.52 | -4.64% Œ |
| FTSE/ATHEX CONSUMER DISCRETIONARY | 5,198.80 Œ | 5,203.86 | -5.06 | -0.10% | 5,183.44 | 5,219.46 | 4,993.33 | 5,557.48 | 3.65% # |
| FTSE/ATHEX CONSUMER STAPLES | 6,352.76 Œ | 6,357.30 | -4.54 | -0.07% | 6,321.23 | 6,374.88 | 5,069.68 | 6,458.99 | 24.85% # |
| FTSE/ATHEX INDUSTRIALS | 6,376.31 Œ | 6,439.22 | -62.91 | -0.98% | 6,345.58 | 6,439.22 | 5,044.08 | 6,445.12 | 25.48% # |
| FTSE/ATHEX BASIC MATERIALS | 5,362.28 Œ | 5,369.91 | -7.63 | -0.14% | 5,288.86 | 5,387.10 | 4,577.28 | 5,876.05 | 10.12% # |
| FTSE/ATHEX ENERGY & UTILITIES | 5,305.36 Œ | 5,323.03 | -17.67 | -0.33% | 5,273.82 | 5,323.03 | 4,961.47 | 5,474.06 | 6.37% # |
| Athex All Share Index | 341.52 Œ | 342.19 | -0.67 | -0.20% | 341.52 | 341.52 | 304.60 | 347.29 | 13.09% # |
| Hellenic Mid & Small Cap Index | 2,124.31 Œ | 2,132.53 | -8.22 | -0.39% | 2,112.37 | 2,132.53 | 1,929.00 | 2,157.15 | 10.12% # |
| FTSE/Athex Large Cap Total Return | 5,960.00 Œ | 5,974.33 | -14.33 | -0.24% | | | 5,201.70 | 6,088.15 | 15.34% # |
| FTSE/Athex Mid Cap Total Return | 3,187.72 Œ | 3,204.72 | -17.00 | -0.53% | | | 2,922.90 | 3,302.69 | 5.16% # |
| MSCI GREECE REBASED | 5,663.70 Œ | 5,679.11 | -15.41 | -0.27% | 5,626.19 | 5,689.79 | 4,984.69 | 5,837.84 | 13.62% # |
| Hellenic Corporate Bond Index | 131.90 Œ | 131.94 | -0.04 | -0.03% | | | 129.54 | 131.96 | 1.74% # |
| Hellenic Corporate Bond Price Index | 91.10 Œ | 91.13 | -0.03 | -0.04% | | | 90.52 | 91.29 | 0.50% # |
| | | | | | | | | | |

Note 1: FTSE/Med 100, Hellenic Corporate Bond Price Index and Hellenic Corporate Bond Index closing prices refer to the previous trading day of 22/05/2024.

Note 2: The Hellenic Mid & Small Cap Index is a Customized index calculated by the Athens Exchange.

Analytic Figures for Athex Market's Boards and Categories

| | Total Traded Securities | Main Market | Surveillance | ксhange Traded Funds (ETFs) | |
|---------------------------------------|----------------------------|--------------|--------------|--------------------------------|--|
| Totals | 128 | 118 | 9 | 1 | |
| Gain / Lose / Same: | 37 / 62 / 29 | 35 / 60 / 23 | 2/1/6 | 0/1/0 | |
| Athex Capitalisation (mill. €) ** | 101,863.93 | 101,789.89 | 74.04 | | |
| Daily Average Trans/ons Value(thou.€) | 143,747.58 | 143,522.92 | 43.21 | 303.17 | |
| Transactions Value | 86,483.50 | 86,392.64 | 9.84 | 81.03 | |
| Main Board: | 81,438.30 | 81,347.43 | 9.84 | 81.03 | |
| Blocks Board 6_2_3: | 5,045.20 | 5,045.20 | 0.00 | 0.00 | |
| Forced Sales Board: | 0.00 | 0.00 | 0.00 | 0.00 | |
| Special Terms Board: | 0.00 | 0.00 | 0.00 | 0.00 | |
| Daily Average Transactions Volume | 31,924,472 | 31,743,559 | 191,631 | 8,806 | |
| Transactions Volume | 16,593,011 | 16,534,780 | 55,983 | 2,248 | |
| Main Board: | 15,700,769 | 15,642,538 | 55,983 | 2,248 | |
| Blocks Board 6_2_3: | 892,242 | 892,242 | 0 | 0 | |
| Forced Sales Board: | 0 | 0 | 0 | 0 | |
| Special Terms Board: | 0 | 0 | 0 | 0 | |
| Daily Average Number of Trades | 41,357 | 41,228 | 75 | 55 | |
| Number of Trades | 31,995 | 31,922 | 55 | 18 | |
| Main Board: | 31,987 | 31,914 | 55 | 18 | |
| Blocks Board 6_2_3: | 8 | 8 | 0 | 0 | |
| Forced Sales Board: | 0 | 0 | 0 | 0 | |
| Special Terms Board: | 0 | 0 | 0 | 0 | |

Trading Details by Athex Sectors and Financial Instruments (ETFs)

| Code | Sectors | Gain / Lose / Same | Number of Trades | Transactions Volume | Transactions Value | % of Total Trans. Value |
|---------|--------------------------------------|--------------------|---------------------|------------------------|-----------------------|----------------------------|
| 3010 - | Banks | 1/3/3 | 9,746 | 11,627,680 | 36,122,980.61 | 41.77% |
| 5510 - | Basic Resources | 3/7/3 | 1,328 | 454,479 | 2,056,535.92 | 2.38% |
| 5010 - | Construction & Materials | 2/10/3 | 2,313 | 720,044 | 3,713,300.13 | 4.29% |
| 4020 - | Consumer Products & Services | 1/3/3 | 325 | 90,337 | 305,566.07 | 0.35% |
| 6010 - | Energy | 1/2/1 | 3,645 | 415,454 | 6,353,546.83 | 7.35% |
| 12000 - | Financial Instruments | 0/1/0 | 18 | 2,248 | 81,025.68 | 0.09% |
| 3020 - | Financial Services | 2/3/0 | 240 | 41,211 | 217,754.73 | 0.25% |
| 4510 - | Food Beverage & Tobacco | 2/2/3 | 195 | 27,757 | 549,012.73 | 0.63% |
| 2010 - | Health Care | 1/1/1 | 276 | 162,067 | 161,064.37 | 0.19% |
| 5020 - | Industrial Goods & Services | 6/9/2 | 1,417 | 276,598 | 1,844,813.94 | 2.13% |
| 3030 - | Insurance | 1/0/0 | 30 | 3,547 | 17,376.57 | 0.02% |
| 4030 - | Media | 0/1/1 | 12 | 28,005 | 12,456.56 | 0.01% |
| 4520 - | Personal Care, Drug & Grocery Stores | 0/0/2 | 375 | 96,427 | 1,036,692.80 | 1.20% |
| 3510 - | Real Estate | 3/6/4 | 805 | 247,771 | 758,944.90 | 0.88% |
| 4040 - | Retail | 3/3/1 | 909 | 166,717 | 2,393,892.02 | 2.77% |
| 1010 - | Technology | 4/5/1 | 1,172 | 313,183 | 1,462,611.95 | 1.69% |
| 1510 - | Telecommunications | 1/1/0 | 1,153 | 240,556 | 3,301,414.22 | 3.82% |
| 4050 - | Travel & Leisure | 4/2/0 | 1,968 | 712,164 | 5,806,596.57 | 6.71% |
| 6510 - | Utilities | 2/3/1 | 6,068 | 966,766 | 20,287,913.82 | 23.46% |
| | | | | | | |

Top 10 best & worst performing Shares

| | | Main | Market | | |
|-------------------------------------|-----------------|-----------------|--------------------------------------|---------------|-----------------|
| With positive Price change | Closing price | change | With negative Price change | Closing price | change |
| AUTOHELLAS SA (CR) | 12.3 | 2.50% # | NAFPAKTOS TEXTILE (CR) | 0.966 | -3.40% Œ |
| FLEXOPACK SA (CR) | 8.2 | 2.50% # | AVE (CR) | 0.44 | -2.44% Œ |
| KARELIA (CR) | 340 | 2.41% # | EUROCONSULTANTS S.A. (CR) | 1.285 | -2.28% Œ |
| HELLENIQ ENERGY (CR) | 8.58 | 2.39% # | FOURLIS (CR) | 4.08 | -2.16% Œ |
| ILYDA S.A. (CR) | 1.71 | 2.09% # | TRADE ESTATES REIC (CR) | 1.732 | -2.15% Œ |
| ATTICA HOLDINGS (CR) | 2.45 | 2.08% # | CENERGY HOLDINGS (CB) | 8.81 | -2.11% Œ |
| LAVIPHARM SA (CR) | 0.979 | 1.56% # | MOTOR OIL (CR) | 28 | -1.96% Œ |
| EVROFARMA SA (CR) | 1.64 | 1.55% # | ELLAKTOR (CR) | 2.62 | -1.87% Œ |
| AS COMPANY SA (CR) | 2.8 | 1.08% # | REVOIL (CR) | 1.64 | -1.50% Œ |
| SPACE HELLAS SA (CR) | 7.58 | 1.07% # | IDEAL HOLDINGS (CR) | 6.08 | -1.46% Œ |
| With the highest Transactions Value | Value (thou. €) | change | With the highest Transactions Volume | Volume | change |
| MYTILINEOS (CR) | 15,703.64 | -0.32% (| ALPHA SERVICES HOLD (CR) | 4,159,463 | -0.67% Œ |
| NATIONAL BANK (CR) | 11,690.04 | -0.17% a | EUROBANK HOLDINGS (CR) | 3,515,806 | -0.53% Œ |
| PIRAEUS FINANCIAL HOLD (CR) | 9,275.21 | 0.85% # | PIRAEUS FINANCIAL HOLD (CR) | 2,468,320 | 0.85% # |
| EUROBANK HOLDINGS (CR) | 7,265.65 | -0.53% Q | : NATIONAL BANK (CR) | 1,411,483 | -0.17% Œ |
| ALPHA SERVICES HOLD (CR) | 7,040.83 | -0.67% (| MYTILINEOS (CR) | 426,650 | -0.32% Œ |
| OPAP (CR) | 4,841.12 | 0.87% # | INTRALOT (CR) | 325,469 | -0.17% Œ |
| MOTOR OIL (CR) | 4,187.86 | -1.96% (| OPAP (CR) | 320,301 | 0.87% # |
| OTE (CR) | 3,283.25 | -0.22% (| VIOHALCO SA/NV (CB) | 260,753 | -0.15% Œ |
| PPC (CR) | 2,965.21 | -0.17% a | PPC (CR) | 255,537 | -0.17% Œ |
| HELLENIQ ENERGY (CR) | 2,143.61 | 2.39% # | HELLENIQ ENERGY (CR) | 253,140 | 2.39% # |

Note: Stocks that are not included in the "Under Supervision" category, and the transactions value is more than 10,000 €.

Derivatives Summary

| | Number of Trades | Volume | Open Interest |
|--------------------------------|------------------|--------|---------------|
| Index Futures | 170 | 649 | 4,922 |
| FTSE/Athex Banks | 5 | 53 | 884 |
| FTSE/Athex Large Cap | 165 | 596 | 4,025 |
| MSCI GREECE REBASED | 0 | 0 | 13 |
| Stock Futures | 959 | 18,117 | 506,680 |
| ADMIE (IPTO) HOLDING S.A. (CR) | 32 | 564 | 27,967 |
| AEGEAN AIRLINES (CR) | 19 | 83 | 4,192 |
| ALPHA SERVICES HOLD (CR) | 184 | 9,923 | 175,766 |
| ATHENS INTL AIRPORT (CR) | 1 | 5 | 1,237 |
| AUTOHELLAS SA (CR) | 2 | 2 | 207 |
| AVAX S.A. (CR) | 4 | 14 | 965 |
| CC HBC AG (CR) | 2 | 2 | 49 |
| CENERGY HOLDINGS (CB) | 7 | 15 | 3,999 |
| ELLAKTOR (CR) | 25 | 91 | 4,575 |
| ELVALHALCOR (CR) | 8 | 39 | 4,861 |
| EUROBANK HOLDINGS (CR) | 52 | 871 | 28,257 |
| EYDAP S.A. (CR) | 0 | 0 | 4,344 |
| FOURLIS (CR) | 1 | 5 | 1,115 |
| GEK TERNA (CR) | 10 | 28 | 15,828 |
| HELLENIC EXCHANGES-A.S.E. (CR) | 7 | 57 | 8,671 |
| HELLENIQ ENERGY (CR) | 38 | 223 | 5,629 |
| INTRACOM HOLDINGS (CR) | 13 | 48 | 7,958 |
| INTRAKAT (CR) | 0 | 0 | 2,174 |
| JUMBO SA (CR) | 3 | 4 | 554 |
| LAMDA DEVELOPMENT SA (CR) | 4 | 30 | 7,523 |
| MIG (CR) | 2 | 10 | 142 |
| MOTOR OIL (CR) | 8 | 16 | 313 |
| MYTILINEOS (CR) | 30 | 205 | 6,215 |
| NATIONAL BANK (CR) | 72 | 285 | 10,508 |
| OPAP (CR) | 29 | 246 | 2,700 |
| OPTIMA BANK (CR) | 0 | 0 | 209 |
| OTE (CR) | 14 | 36 | 6,052 |
| P.P.A. S.A. (CR) | 0 | 0 | 128 |
| PIRAEUS FINANCIAL HOLD (CR) | 242 | 4,534 | 103,125 |
| PPC (CR) | 54 | 465 | 33,705 |
| QUEST HOLDINGS (CR) | 5 | 25 | 308 |
| TERNA ENERGY (CR) | 19 | 75 | 32,357 |
| TITAN CEMENT (CB) | 4 | 8 | 179 |
| VIOHALCO SA/NV (CB) | 68 | 208 | 4,868 |
| Index Options | 4 | 22 | 841 |
| FTSE/Athex Large Cap | 4 | 22 | 841 |
| Stock Options | 0 | 0 | 492 |
| ALPHA SERVICES HOLD (CR) | 0 | 0 | 0 |
| NATIONAL BANK (CR) | 0 | 0 | 364 |
| OPAP (CR) | 0 | 0 | 64 |
| OTE (CR) | 0 | 0 | 18 |
| PIRAEUS FINANCIAL HOLD (CR) | 0 | 0 | 0 |
| PPC (CR) | 0 | 0 | 46 |
| Total Derivatives Traded | 1,133 | 18,788 | 512,935 |

Friday, 24 May, 2024

Daily Official List Year: 145 Trading Day No: 96 Friday, 24 May, 2024

Number of Last Bid Last Ask [7] Dividends [1] Date of Last Coupon Price Price Last Avg P/E Nominal Closing Previous closing Open Trades Transactions Company Mkt Year low Year Sector[Note Shares after tax Year Volume Outstanding % change [7] Value price price/date min max price price Value[8] Value (thou, €) high price 2021 2022 2023 Dividend [2] Riaht 4] Securities Main Market - High Liquidity Class 2.352.839.697 0.290 --- 07/04/2008 18/04/2017 --- ALPHA SERVICES HOLD (CR) 1 693 3957@1 70 17 -0.67 **(E** 1.7115 23/05/2024 1 692 1.678 1.702 1.7 19914@170 4 159 463 2 331 7.040.826.67 3.999.827.48 1.504 1 79 30101010 36.353.868 1.00 --- (0.025) --- 10/07/2023 21/08/2023 AUSTRIACARD (CB) 6.02 0.50 p 5.99 23/05/2024 5.95 6.02 6.02 5.996 300@5.99 112@6.02 90.037 163 539.901.71 218.850.29 5.8 6.8 10101010 48.624.764 0.080 0.46 0.65 0.7 22/04/2024 05/12/2022 AUTOHELLAS SA (CR) 12.3 2.50 p 12 23/05/2024 11.98 11.94 12.32 12.3 12.104 6@12.04 300@12.32 22.672 195 274.420.96 598.084.60 11.92 40201040 190.162.681 0.05 --- 19/06/2023 07/12/2016 CENERGY HOLDINGS (CB) 8.81 -2.11 Œ 9 23/05/2024 8 93 8.67 8.93 8.81 8.812 13@8.79 24@8.83 113,475 458 999.948.32 1.675.333.22 6.71 9 50202010 373.175.988 6.70 0.71 0.78 --- 25/05/2023 29/04/2013 ---CC HBC AG (CR) 32.4 -0.19 Œ 32.46 23/05/2024 32 36 32 28 32 66 32 4 32 404 848@32 40 1@32.58 13.762 98 445 949 4612 090 902 01 25.66 33 45101020 3.716.479.777 0.220 --- 02/05/2008 20/05/2019 FUROBANK HOLDINGS (CR) 2.081 -0.53 Œ 2.092 23/05/2024 2.043 2.098 2.081 2.067 6406@2.08 100@2.09 3.515.806 1.964 7.265.645.02 7.733.994.42 1.599 30101010 ---2.061 2 176 ------52.131.944 1.00 0.11 --- 29/06/2023 23/07/2019 FOURLIS (CR) 4.08 4.074 543@4.06 9225@4.08 76.093 260 310.019.30 212.698.33 40401010 0.1102 -2.16 **(F** 4.17 23/05/2024 4.16 4.08 3.85 305.635.185 2.18 0.1 0.3 0.3 10/01/2024 01/10/2003 HELLENIQ ENERGY (CR) 8.58 2.39 p 8.38 23/05/2024 8.3 8.3 8.62 8.58 8 468 1299@8 53 1002@8.59 253,140 1.242 2.143.611.24 2.622.349.89 7.03 60101020 48 003 921 0 400 --- 30/08/1993 26/06/2023 IDEAL HOLDINGS (CR) 6.08 -1.46 Œ 6.17 23/05/2024 6 16 6.05 6.16 6.08 6.076 98@6.08 546@6 10 19 635 160 119 297 40 291 863 84 5.8 10102030 6.78 83.600.000 0.760 --- 03/07/2007 17/07/2023 INTRACOM HOLDINGS (CR) 3 575 -1 11 OF 3 615 23/05/2024 3.585 3 51 3 64 3 575 3.565 231@3.58 1169@3.59 79.087 295 281 961 78 298 870 00 3 14 10101010 ---4 335 160.523.985 0.300 --- 12/08/2008 30/12/2022 5.18 5.2 5.148 502@5.17 492@5.18 141.634 325 50101010 INTRAKAT (CR) -0.58 **E** 5.21 23/05/2024 5.1 5.18 729,162.85 831,514.24 4.46 136.059.759 0.880 0.77 0.322 19/03/2024 05/03/2014 JUMBO SA (CR) -1.01 Œ 27.6 23/05/2024 27.54 27.22 27.54 27.32 27.324 364@27.32 767@27.34 74.708 545 2.041.351.44 3.717.152.62 24.44 30.1 40401010 40.333 6.15 176.736.715 0.300 --- 30/05/2007 27/11/2019 LAMDA DEVELOPMENT SA (CR) 6.75 -0.44 Œ 6.78 23/05/2024 6.76 6.71 6.82 6.75 6.747 526@6.74 304@6 77 324 272.108.28 1.192.972.83 7.31 35101010 27,345,120 0.280 --- 18/07/2005 26/02/2014 QUALITY & RELIABILITY SA (CR) 1 25 --- ¬ 1.25 23/05/2024 1 25 1 24 1 264 1 25 1 25 200@1 24 174@1 25 25 735 58 32.169.43 34 181 40 0.6 1.62 10101010 ---107,222,688 0.440 (0.5667) 0.2 --- 20/06/2023 16/03/2022 QUEST HOLDINGS (CR) 5.5 0.37 D 5.48 23/05/2024 5.51 5.4 5.55 5.5 5.485 20@5.47 6903@5.52 37,868 310 207,687.54 589,724.78 5.02 6.25 10101010 78.325.475 0.6 28/06/2023 23/07/2019 TITAN CEMENT (CB 31.8 -1.24 Œ 32.2 23/05/2024 31.6 32.2 31.8 31.855 5@31.65 20@31.85 31 257 393 995.693.50 2.490.750.11 20.9 32.2 50101030 0.12 --- 19/06/2023 26/02/2016 6.57 6.57 6.525 21@6.56 923@6.58 5.03 55102015 259.189.761 0.1 VIOHALCO SA/NV (CB) -0.15 nc 6.58 23/05/2024 6.5 6.43 6.61 260.753 781 1.701.314.71 1.702.876.73 148.321.516 0.300 --- 19/06/2023 22/01/2020 1 584 2200@1 58 1793@159 50101010 0.07 AVAX S.A. (CR) 1.586 -1.25 OE 1.606 23/05/2024 1.62 1.568 1.62 1.586 120.686 306 191.217.79 235.237.92 1.326 232,000,000 2.12 0.0854 0.0682 0.0582 04/10/2023 19/06/2017 ADMIE (IPTO) HOLDING S.A. (CR) 2.26 -0.66 **(F.** 2.275 23/05/2024 2.242 942@2.25 1273@2.26 8.92 2023 188.811 365 423,396.85 524,320.00 65101015 2 26 2 225 2 26 2 26 2.08 2 425 AEGEAN AIRLINES (CR) 90,167,100 0.500 0.7515 20/05/2024 24/05/2021 12 36 -0.56 **Œ** 12.43 23/05/2024 12.15 12.4 12.36 12.324 1040@12.34 15@12.37 43.110 358 531,292.34 1,114,465.36 11.08 40501010 103,423,291 0.570 --- 01/08/2011 23/08/2023 ---GEK TERNA (CR) 16.66 -0.36 **Œ** 16.72 23/05/2024 16.6 16.5 16.72 16.66 16 601 556@16 56 199@16.68 58.580 469 972,514.38 1,723,032.03 12.98 17 1 50101010 -0.17 Œ 11.62 23/05/2024 382.000.000 2.48 --- 20/07/2015 12/12/2001 PPC (CR) 11.6 11.6 11.52 11.67 11.6 11.604 401@11.59 13870@11.62 ---255.537 905 2.965.212.45 4.431.200.00 10.85 12.67 65101015 ---300,000,000 1.00 0.33 21/05/2024 07/02/2024 ---ATHENS INTL AIRPORT (CR) 8.224 -1.06 **(E** 8.312 23/05/2024 8.378 8.212 8.378 8.224 8.242 2@8.22 26@8.23 69,125 581 569,760.73 2,467,200.00 8.104 50206060 914.715.153 1.00 --- 16/05/2008 29/08/2018 NATIONAL BANK (CR) 8 296 -0.17 (E 8.31 23/05/2024 8 21 8 386 8 296 8 282 1000@8 29 250@8 34 1 411 483 2 646 11.690.043.93 7.588.476.91 6.222 8 65 30101010 ------11,250,000 0.520 0.0405 0.08 --- 07/08/2023 09/11/2015 EKTER SA (CR) 4.08 0.25 p 4.07 23/05/2024 4.025 4.105 4.08 4.049 1030@4.03 1356@4.08 23,139 93 93 700 29 45,900.00 3.75 50101010 375.241.586 0.390 0.03 0.06 --- 26/06/2023 14/07/2006 FLVALHALCOR (CR) 1.978 -0.20 E 1.982 23/05/2024 1 98 1.97 1.996 1.978 1.979 600@1.97 464@1.99 154,911 368 306.627.90 742.227.86 1.768 2.435 55102015 348.192.005 0.040 2.632 5699@2.62 1900@2.66 513 50101010 --- 05/07/2011 16/07/2021 ELLAKTOR (CR) 2.62 -1.87 **(E** 2.67 23/05/2024 2.65 2.615 2.67 2.62 239,407 630.081.45 912.263.05 2.38 2.84 60.348.000 0.420 0.1515 0.1565 --- 14/06/2023 04/08/2021 HELLENIC EXCHANGES-A.S.E. (CR) 5.16 -0.39 (E 5.18 23/05/2024 5.1 5.1 5.19 5.16 5.149 573@5.16 15@5.17 35.688 164 183.751.38 311.395.68 4.825 5.92 30202015 EYDAP S.A. (CR) 5.95 5.881 750@5.93 400@5.97 106,500,000 0.600 0.28 --- 13/09/2023 13/09/2021 1.02 p 5.89 23/05/2024 5.8 5.98 5.95 41.166 234 242.112.98 633.675.00 5.38 6.15 65102030 604,095,621 0.300 --- 30/05/2013 10/10/2023 INTRALOT (CR) 1.154 -0.17 (E 1.156 23/05/2024 1 148 1.146 1.168 1.154 1.157 5000@1.15 316@1.16 ------325,469 183 376,511.35 697,126.35 1.014 1.264 40501020 110.782,980 0.750 60101020 0.9054 1 6299 0.4091 18/12/2023 04/11/2013 ---MOTOR OIL (CR) 28 -1 96 **(F** 28.56 23/05/2024 28 22 27 74 28 36 28 28 052 1865@28 00 21@28.06 149,288 2.334 4.187.857.84 3.101.923.44 23.56 28 56 142.891.161 0.970 0.4341 1.24 --- 27/06/2023 07/07/2017 MYTILINEOS (CR) 36.94 -0.32 **(E** 37.06 23/05/2024 36.66 36.66 37.22 36.94 36.807 783@36.92 327@36.96 426.650 4.070 15.703.640.52 5.278.399.49 33 39.56 65102000 370,062,741 0.300 1 1.6123 29/04/2024 19/06/2023 OPAP (CR) 15.08 0.87 D 14.95 23/05/2024 14.9 15.2 15.08 15.114 8729@15.07 16184@15.08 320,301 1,371 4.841.119.87 5.580.546.13 14.88 40501020 418,002,013 2.83 0.8231 0.5888 05/07/2023 18/06/1998 OTE (CR) 13.75 -0.22 **(E.** 13.78 23/05/2024 13.76 13.75 13.92 13.75 13.789 128@13.74 500@13.88 238.103 1.134 3,283,248.68 5,747,527.68 12.76 14.51 15102015 1.250.367.223 0.930 --- 16/05/2008 14/04/2021 PIRAEUS FINANCIAL HOLD (CR) 3.79 0.85 p 3.758 23/05/2024 3.75 3 698 3 83 3 79 3.758 3243@3.79 1346@3 79 2 468 320 2.264 9 275 207 71 4 738 891 78 3 21 4 22 30101010 66 850 563 0 780 0 1493 0.1495 0.2313 02/05/2024 13/06/2018 GR. SARANTIS S.A. (CR) 11.12 --- 7 11.12 23/05/2024 11.12 11 02 11 2 11 12 11.098 900@11.06 611@11.20 92.536 349 1.027.003.88 743.378.26 8.18 45201020 --- 26/06/2023 05/03/2020 --- TERNA ENERGY (CR) 18.13 --- 7 18.13 23/05/2024 945,584.01 2,141,245.28 14.68 18.95 118,105,090 0.300 0.3411 0.3798 18 18 18.26 18.13 18.158 200@18.12 3@18.14 52,074 470

Hellenic Exchanges – Athens Stock Exchange S.A. Sales & Business Development Division

Daily Official List Year: 145 Trading Day No: 96 Friday, 24 May, 2024

| Number of Outstanding Securities Nominal Value | Dividends [1 2021 2022 | 1] Date of Last Coupon 2023 Dividend [2] Right No | ote Shares | Closing price | % change | Previous closing price/date | Open price | Price Price Last A min max price pr | | Last Ask [7] | P/E after ta | x Year | Volume | Trades Transacti Value[| | | r low Yea hig | |
|---------------------------------------------------------|---------------------------|------------------------------------------------------|-------------------------------|------------------|------------------|--------------------------------|---------------|----------------------------------------|---------------------|--------------|-----------------|--------|---------|----------------------------|------------------|---------|------------------|--------|
| 73,694,142 3.45 | | 04/10/2023 - | OPTIMA BANK (CR) | 11.64 | 7 | 11.64 23/05/2024 | 11.64 | 11.6 11.72 11.64 | 11.646 25@11.64 | 992@11.66 | | | 70,144 | 496 81 | 904.58 857,799.8 | 1 7.24 | 11.82 | 301010 |
| Main Market - I | Medium Lic | quidity Class | | | | | | | | | | | | | | | | |
| 13,126,020 0.660 | 0.1163 0.1158 | 26/07/2023 04/09/2020 - | AS COMPANY SA (CR) | 2.8 | 1.08 p | 2.77 23/05/2024 | 2.88 | 2.74 2.88 2.8 | 2.781 6@2.80 | 385@2.81 | | | 7,148 | 42 1 | 877.49 36,752.8 | 6 2.32 | 2.88 | 404010 |
| 14,000,000 1.95 | 3.42 0.26 | 19/07/2023 26/03/2024 - | ALPHA REAL ESTATE (CR) | 6.94 | -1.70 (E | 7.06 23/05/2024 | 7.06 | 6.9 7.1 6.94 | 6.938 2@6.92 | 70@7.08 | | | 1,420 | 10 | 852.60 97,160.0 | 0 6.88 | 11.75 | 351010 |
| 3,114,144 0.360 | 0.3427 0.2304 | 0.563 20/05/2024 02/06/2020 - | ALPHA TRUST HOLDINGS (CR) | 8.22 | -0.48 Œ | 8.26 23/05/2024 | 8.26 | 8.22 8.26 8.22 | 8.26 100@8.22 | 250@8.60 | | | 505 | 13 | 171.10 25,598.2 | 6 5.9 | 8.6 | 302020 |
| 243,164,193 0.300 | | 30/12/2021 05/12/2023 | ATTICA HOLDINGS (CR) | 2.45 | 2.08 p | 2.4 23/05/2024 | 2.38 | 2.38 2.47 2.45 | 2.429 640@2.44 | 2974@2.45 | | | 21,134 | 48 5 | 327.51 595,752.2 | 7 1.86 | 2.58 | 405010 |
| 35,764,593 2.10 | 0.075 0.1046 | 02/05/2023 25/11/2019 - | BRIQ PROPERTIES (CR) | 2 | 7 | 2 23/05/2024 | 2 | 1.985 2.01 2 | 1.993 100@2.00 | 5799@2.00 | | | 28,939 | 50 5 | 676.55 71,529.1 | 9 1.865 | 2.01 | 351020 |
| 101,123,806 0.360 | | 22/07/2010 28/06/2011 - | CENTRIC HOLDINGS (CR) | 0.374 | | 0.374 23/05/2024 | 0.38 | 0.368 0.384 0.374 | 0.373 170@0.371 | 4765@0.375 | | | 38,157 | 49 1 | 237.01 37,820.3 | 0 0.353 | 0.467 | 402030 |
| 784,500 10.00 | 0.3 | 0.2508 30/11/2023 31/07/2018 - | CNL CAPITAL (CR) | 7.95 | 1.27 p | 7.85 23/05/2024 | 7.85 | 7.85 7.95 7.95 | 7.935 100@7.90 | 100@8.00 | | 2022 | 360 | 4 : | 856.50 6,236.7 | 8 6.65 | 9 | 302020 |
| 10,567,700 0.300 | | 06/10/2005 13/02/2002 - | CPI SA (CR) | 0.7 | -0.29 (E | 0.702 23/05/2024 | 0.708 | 0.69 0.708 0.7 | 0.692 523@0.690 | 985@0.700 | | | 16,230 | 26 1 | 232.38 7,397.3 | 9 0.606 | 0.99 | 101020 |
| 18,680,300 0.050 | | 06/07/2022 - | DIMAND (CR) | 8.72 | -0.57 Œ | 8.77 23/05/2024 | 8.77 | 8.66 8.78 8.72 | 8.711 7237@8.70 | 131@8.72 | | | 20,206 | 84 17 | 024.23 162,892.2 | 2 8.59 | 10.95 | 351010 |
| 54,200,000 0.075 | 0.035 0.074 | 18/07/2023 23/11/2021 - | EPSILON NET (CR) | 12.04 | $0.33\mathbf{p}$ | 12 23/05/2024 | 12.02 | 12 12.04 12.04 | 12.0191608632@12.00 | 19@12.04 | | | 8,365 | 26 10 | 538.54 652,568.0 | 0 8.8 | 12.1 | 101010 |
| 10,500,000 2.40 | 0.29 0.3 | 16/05/2023 02/04/2024 - | INTERCONTINENTAL (CR) | 4.56 | -2.15 (E | 4.66 23/05/2024 | 4.6 | 4.54 4.6 4.6 | 4.568 3@4.54 | 250@4.76 | 7.84 | 2023 | 1,305 | 9 ! | 961.18 47,880.0 | 0 4.18 | 6.9 | 351020 |
| 167,868,482 0.300 | | 20/08/2007 28/11/2022 - | LAVIPHARM SA (CR) | 0.979 | 1.56 p | 0.964 23/05/2024 | 0.964 | 0.94 0.98 0.979 | 0.96112500@0.971 | 82@0.979 | | | 159,262 | 236 15 | 077.11 164,343.2 | 4 0.76 | 1.01 | 201030 |
| 4,740,000 0.860 | | 14/03/2003 - | LOGISMOS S.A. (CR) | 1.4 | 7 | 1.4 23/05/2024 | | | 152@1.35 | 1950@1.45 | -(6)- | 2023 | | | 6,636.0 | 0 1.13 | 1.48 | 101010 |
| 17,120,280 0.940 | 0.06 | 27/06/2022 26/06/2023 - | LOULIS FOOD (CR) | 2.72 | -0.73 (E | 2.74 23/05/2024 | 2.71 | 2.71 2.72 2.72 | 2.716 8@2.70 | 979@2.72 | | | 821 | 5 | 230.12 46,567.1 | 6 2.6 | 3.09 | 45102 |
| 4,419,616 1.58 | 0.1531 | 10/07/2023 04/03/2015 - | MEDICON S.A (CR) | 2.94 | -1.67 Q | 2.99 23/05/2024 | 2.91 | 2.85 2.94 2.94 | 2.889 50@2.91 | 92@2.94 | | | 2,709 | 33 | 827.64 12,993.6 | 7 2.81 | 3.49 | 20102 |
| 10,500,000 0.950 | | 24/06/2008 21/07/2023 - | MEVACO SA (CR) | 3.8 | -0.78 Q | 3.83 23/05/2024 | 3.81 | 3.8 3.81 3.8 | 3.8 1030@3.79 | 16@3.89 | | 2022 | 516 | 3 | 960.96 39,900.0 | 0 3.62 | 4.32 | 55102 |
| 31,317,025 0.400 | | 26/04/2007 10/05/2023 - | MIG (CR) | 3.93 | 0.51 p | 3.91 23/05/2024 | 3.86 | 3.86 4.03 3.93 | 3.902 980@3.87 | 462@3.93 | | | 1,547 | 29 | 036.97 123,075.9 | 1 3.71 | 4.9 | 30202 |
| 138,218,440 0.870 | | 11/12/2023 - | ORILINA PROPERTIES REIC (CR) | 0.93 | 0.54 p | 0.925 23/05/2024 | 0.926 | 0.917 0.94 0.94 | 0.925 100@0.923 | 250@0.940 | | | 15,200 | 53 1 | 055.08 128,543.1 | 5 0.845 | 0.9628 | 35102 |
| 87,127,162 0.500 | | 08/06/2023 28/07/2021 - | PREMIA (CR) | 1.196 | 0.67 p | 1.188 23/05/2024 | 1.19 | 1.178 1.198 1.196 | 1.189 500@1.19 | 1997@1.20 | | | 80,026 | 114 9 | 144.92 104,204.0 | 9 1.112 | 1.256 | 35102 |
| 24,586,446 0.230 | 0.04 | 03/07/2023 08/06/2022 - | PROFILE SA (CR) | 5.2 | -0.38 Q | 5.22 23/05/2024 | 5.18 | 5.12 5.2 5.2 | 5.167 120@5.18 | 1370@5.20 | | | 23,346 | 93 12 | 635.30 127,849.5 | 2 3.925 | 5.43 | 10101 |
| 6,456,530 1.08 | 0.12 0.1314 | 17/07/2023 02/08/2010 - | SPACE HELLAS SA (CR) | 7.58 | 1.07 p | 7.5 23/05/2024 | 7.44 | 7.38 7.58 7.58 | 7.405 13@7.46 | 150@7.58 | | | 2,453 | 19 1 | 165.54 48,940.5 | 0 7 | 8.48 | 15101 |
| 120,528,771 1.60 | | 10/11/2023 - | TRADE ESTATES REIC (CR) | 1.732 | -2.15 (E | 1.77 23/05/2024 | 1.78 | 1.732 1.78 1.732 | 1.756 50@1.73 | 16500@1.76 | | | 33,771 | 69 5 | 296.82 208,755.8 | 3 1.626 | 1.798 | 35102 |
| 17,190,046 0.300 | | 16/11/1992 04/12/2023 - | UNIBIOS (CR) | 1.35 | 0.75 p | 1.34 23/05/2024 | 1.365 | 1.32 1.365 1.35 | 1.331 500@1.34 | 275@1.35 | | | 2,767 | 12 | 683.60 23,206.5 | 5 1.08 | 1.475 | 50204 |
| 13,000,000 0.650 | | 01/08/2007 07/04/2000 50 | 093 AKRITAS SA (CR) | 0.795 | -3.64 Œ | 0.825 23/05/2024 | 0.77 | 0.77 0.82 0.8 | 0.802 400@0.795 | 5@0.820 | | | 1,230 | 29 | 986.08 10,335.0 | 0 0.77 | 1.33 | 50101 |
| 32,413,681 0.370 | | 15/07/2009 11/05/2000 - | ALUMIL (CR) | 2.8 | -0.36 Œ | 2.81 23/05/2024 | 2.82 | 2.76 2.84 2.8 | 2.795 200@2.78 | 350@2.81 | | | 3,891 | 30 10 | 874.05 90,758.3 | 1 2.48 | 3.18 | 551020 |
| 3,576,883 3.44 | 0.5109 | 0.316 13/05/2024 19/07/2022 - | ANDROMEDA SA (CR) | 6.76 | -0.30 Œ | 6.78 23/05/2024 | 6.88 | 6.64 6.88 6.76 | 6.731 260@6.66 | 100@6.82 | 3.74 | 2023 | 3,111 | 30 2 | 938.78 24,179.7 | 3 6.42 | 7.18 | 30204 |
| 18,810,000 0.400 | | 08/07/2010 14/11/2007 - | VARVERIS - MODA BAGNO SA (CR |) 3.59 | 1.41 p | 3.54 23/05/2024 | 3.55 | 3.2 3.59 3.59 | 3.527 100@3.20 | 430@3.59 | | | 1,801 | 15 | 351.30 67,527.9 | 0 1.9 | 3.59 | 40401 |
| 23,986,500 1.04 | | 26/06/2009 28/08/2023 - | BIOKARPET S.A.(CR) | 2.66 | -0.37 (E | 2.67 23/05/2024 | 2.65 | 2.6 2.66 2.66 | 2.615 90@2.61 | 473@2.66 | | | 2,616 | 24 | 839.54 63,804.0 | 9 2.47 | 3.13 | 50101 |
| 6,325,000 0.600 | 0.19 0.153 | 03/07/2023 17/02/2014 - | VOYATZOGLOU (CR) | 2.46 | -6.82 (E | 2.64 23/05/2024 | 2.4 | 2.38 2.46 2.46 | 2.395 5@2.38 | 625@2.50 | | | 440 | 8 | 054.00 15,559.5 | 0 2.16 | 2.7 | 50205 |
| 24,060,000 0.300 | 0.055 0.075 | 0.075 14/05/2024 01/07/2019 - | GEN. COMMERCIAL & IND.SA (CR) | 1.565 | -1.26 (E | 1.585 23/05/2024 | 1.55 | 1.55 1.58 1.565 | 1.564 1@1.57 | 1998@1.57 | 10.58 | 2023 | 1,201 | 11 | 878.08 37,653.9 | 0 1.53 | 1.95 | 50205 |
| 15,878,748 0.480 | | 10/07/2006 22/03/2004 - | DOMIKI KRITIS SA (CR) | 4.49 | | 4.49 23/05/2024 | 4.45 | 4.45 4.49 4.49 | 4.481 3@4.44 | 222@4.57 | | | 949 | 8 | 252.25 71,295.5 | 8 3.07 | 4.88 | 50101 |
| 34,720,000 0.310 | | 16/06/2010 01/08/2007 - | DROMEAS SA (CR) | 0.36 | -1.64 Œ | 0.366 23/05/2024 | 0.35 | 0.35 0.36 0.36 | 0.35 842@0.347 | 1999@0.360 | | | 859 | 3 | 300.66 12,499.2 | 0 0.321 | 0.398 | 40202 |
| 13,673,200 0.420 | | 18/07/2008 26/07/2001 - | EVROFARMA SA (CR) | 1.64 | 1.55 p | 1.615 23/05/2024 | 1.585 | 1.54 1.64 1.64 | 1.596 20@1.63 | 430@1.64 | | | 9,130 | 48 1 | 575.55 22,424.0 | 5 1.2 | 1.94 | 45102 |
| 18,410,839 1.00 | 0.262 0.202 | 23/08/2023 10/09/2010 - | ELASTRON (CR) | 2.32 | 0.87 p | 2.3 23/05/2024 | 2.3 | 2.26 2.32 2.32 | 2.288 300@2.27 | 1960@2.32 | | | 5,776 | 24 1: | 217.25 42,713.1 | 5 2.26 | 2.84 | 55102 |
| 23,828,130 0.500 | 0.0737 | 18/07/2022 17/02/2009 - | ELINOIL S.A. (CR) | 2.4 | | | 2.33 | 2.33 2.4 2.4 | 2.385 199@2.37 | 540@2.41 | | | 882 | 17 | 103.44 57,187.5 | 1 2.23 | 2.94 | 601010 |
| 19,864,886 5,60 | 0.672 0.672 | 0.672 18/04/2024 02/07/2008 - | BANK OF GREECE (CR) | 14.05 | 7 | 14.05 23/05/2024 | 14.05 | 14 14.1 14.05 | 14.014 447@14.05 | 52@14.10 | | | 2.404 | 41 3: | 689.45 279,101.6 | 5 13.6 | 15.85 | 301010 |

Hellenic Exchanges – Athens Stock Exchange S.A. Sales & Business Development Division

Friday, 24 May, 2024

| Number of Outstanding Securities | Nominal Value | | vidends 2022 | | Date of Last 3 Dividend [2] | Coupon Right | Note | Shares | Closing price | % change | Previous price/ | | Open price | | ce Last Av ax price pr | | Last Ask [7] | P/E after tax | _x Year | Volume | Trades | Transactions Value[8] | Company Mki Value (thou. € | | ow Year high | |
|----------------------------------------|------------------|--------|-------------------|------|--------------------------------|-----------------|------|-------------------------------|---------------|----------------|--------------------|-----------|---------------|---------|---------------------------|------------------|--------------|------------------|-------------------|--------|--------|--------------------------|-------------------------------|--------|-----------------|---------|
| | 87 0.520 | 0.1 | 0.12 | | 29/06/2023 | 01/08/2017 | | ELTON SA (CR) | 1.9 | 0.53 p | 1.89 23 | 3/05/2024 | 1.89 | 1.86 | 1.91 1.9 | 1.893 470@1.86 | 4544@1.90 | | | 6,545 | 36 | 12,386.47 | 50,787.36 | 1.74 | 2.36 | 5020501 |
| 30,000,0 | 000 0.050 | 0.09 | 0.1 | | 09/06/2023 | 11/06/2020 | | ENTERSOFT (CR) | 7.82 | -0.13 Œ | 7.83 23 | 3/05/2024 | 7.82 | 7.82 | 7.82 7.82 | 7.82 3000@7.82 | 830@7.83 | | | 4,500 | 4 | 35,190.00 | 234,600.00 | 5.68 | 8.1 | 1010101 |
| 36,300,0 | 000 1.12 | 0.2186 | | | 14/09/2022 | 12/12/2007 | | THESSALONIKA WATER & SEWERAGE | 3.19 | 0.95 p | 3.16 23 | 3/05/2024 | 3.14 | 3.13 | 3.2 3.19 | 3.152 55@3.16 | 145@3.19 | | | 2,528 | 24 | 7,967.01 | 115,797.00 | 3.13 | 3.58 | 6510203 |
| 15,083,4 | 180 0.150 | | | | 02/06/2010 | 29/01/2024 | | EUROCONSULTANTS S.A. (CR) | 1.285 | -2.28 Œ | 1.315 23 | 3/05/2024 | 1.3 | 1.28 1 | 315 1.285 | 1.296 2150@1.28 | 1500@1.32 | | | 31,064 | 78 | 40,255.50 | 19,382.27 | 1.1 | 1.42 | 5020502 |
| 114,320,4 | 00 0.100 | 0.01 | | | 26/11/2021 | 05/08/2019 | | IKTINOS HELLAS SA (CR) | 0.404 | -0.98 Œ | 0.408 23 | 3/05/2024 | 0.4025 | 0.402 0 | 409 0.404 | 0.404 3009@0.403 | 8000@0.407 | | | 29,400 | 44 | 11,865.60 | 46,185.44 | 0.3995 | 0.599 | 5010103 |
| 8,636,1 | 32 0.450 | | 0.02 | | 17/07/2023 | 13/10/2014 | | ILYDA S.A. (CR) | 1.71 | 2.09 p | 1.675 23 | 3/05/2024 | 1.65 | 1.65 | 1.71 1.71 | 1.67 1000@1.67 | 205@1.71 | 12.26 | 2023 | 8,380 | 37 | 13,997.87 | 14,767.79 | 1.29 | 2.02 | 1010101 |
| 3,417,6 | 00 0.100 | 0.016 | 0.016 | | 03/07/2023 | 02/04/2024 | | INTERWOOD-XYLEMPORIA (PR) | 0.54 | 0.93 p | 0.535 23 | 3/05/2024 | 0.54 | 0.54 | 0.54 0.54 | 0.54 600@0.376 | 610@0.540 | | | 45 | 1 | 24.30 | 14,244.45 | 0.252 | 0.54 | 5010102 |
| 45,417,3 | 399 0.100 | | | | 25/07/2008 | 02/04/2024 | | INTERWOOD-XYLEMPORIA (CR) | 0.273 | -0.37 Œ | 0.274 23 | 3/05/2024 | 0.274 | 0.271 0 | 274 0.273 | 0.272 1450@0.271 | 600@0.273 | | | 23,870 | 25 | 6,500.68 | 14,244.45 | 0.261 | 0.3917 | 5010102 |
| 18,567,9 | 12 0.590 | 0.24 | | | 05/07/2023 | 26/01/2021 | | INTERLIFE G.C.I.(CR) | 4.91 | 0.20 p | 4.9 23 | 3/05/2024 | 4.92 | 4.86 | 4.94 4.91 | 4.899 265@4.85 | 45@4.91 | 6.65 | 2023 | 3,547 | 30 | 17,376.57 | 91,168.45 | 4.62 | 5.3 | 3030202 |
| 8,424,9 | 00 0.500 | | | | 12/07/2010 | 04/07/2019 | | INTERTECH SA (CR) | 1.245 | 2.89 p | 1.21 23 | 3/05/2024 | 1.24 | 1.24 | 1.25 1.25 | 1.245 57@1.21 | 195@1.25 | 21.58 | 2023 | 259 | 5 | 322.50 | 10,489.00 | 1.18 | 1.485 | 502050 |
| 19,804,1 | 34 0.150 | | | | 01/07/2004 | 06/11/2017 | | KEKROPS SA (CR) | 1.5 | 1.35 p | 1.48 23 | 3/05/2024 | 1.47 | 1.46 | 1.51 1.5 | 1.484 90@1.48 | 7@1.50 | -(6)- | 2023 | 2,755 | 26 | 4,088.33 | 29,706.20 | 1.455 | 1.965 | 351010 |
| 40,219,2 | 218 0.260 | | | | 29/08/2022 | 10/06/2019 | | KLOUKINAS - LAPPAS SA (CR) | 1.63 | ¬ | 1.63 23 | 3/05/2024 | 1.665 | 1.61 1 | 675 1.63 | 1.661 3640@1.63 | 3403@1.67 | | | 41,453 | 69 | 68,842.34 | 65,557.33 | 1.425 | 1.825 | 501010 |
| 11,510,1 | 02 0.890 | | | | 24/06/2005 | 06/10/1999 | | NAFPAKTOS TEXTILE (CR) | 0.966 | -3.40 Œ | 1 23 | 3/05/2024 | 1.015 | 0.922 1 | 015 0.966 | 0.944 20@0.940 | 225@0.966 | | | 12,728 | 59 | 12,014.41 | 11,118.76 | 0.9 | 1.34 | 551010 |
| 21,224,3 | 340 0.420 | 0.02 | | | 06/09/2022 | 25/04/2006 | | KORDELLOS BROS SA (CR) | 0.526 | ¬ | 0.526 23 | 3/05/2024 | 0.526 | 0.518 0 | 528 0.526 | 0.521 200@0.518 | 505@0.526 | | 2023 | 3,511 | 9 | 1,828.31 | 11,164.00 | 0.508 | 0.684 | 551020 |
| 33,065,1 | 36 0.380 | 0.2001 | 0.2004 | | 24/08/2023 | 16/09/2013 | | KRI-KRI S.A. (CR) | 11.3 | 7 | 11.3 23 | 3/05/2024 | 11.3 | 11.15 | 11.3 11.3 | 11.233 200@11.20 | 388@11.30 | 11.58 | 2023 | 3,728 | 37 | 41,876.90 | 373,636.04 | 9.58 | 12.3 | 451020 |
| 7,595,1 | 60 0.600 | | | | 10/09/2019 | 18/08/2010 | | KIRIAKOULIS SHIPPING SA (CR) | 1.38 | 3.76 p | 1.33 23 | 3/05/2024 | 1.34 | 1.34 | 1.38 1.38 | 1.364 100@1.30 | 150@1.38 | | | 2,050 | 6 | 2,795.50 | 10,481.32 | 0.95 | 1.65 | 405010 |
| 6,200,0 | 000 0.500 | | | | 22/06/2010 | 01/11/1995 | | MINERVA KNITWEAR (CR) | 0.53 | -5.36 Œ | 0.56 23 | 3/05/2024 | 0.53 | 0.52 0 | 545 0.53 | 0.529 200@0.520 | 89@0.545 | | | 3,530 | 22 | 1,867.32 | 3,286.00 | 0.51 | 0.98 | 402040 |
| 5,939,2 | 268 0.620 | | | | 10/07/2003 | 03/01/2002 | | LANAKAM SA (CR) | 1 | -1.96 Œ | 1.02 23 | 3/05/2024 | 0.975 | 0.975 | 1 1 | 0.979 1100@0.955 | 496@1.00 | | | 2,215 | 15 | 2,167.75 | 5,939.27 | 0.92 | 1.18 | 404010 |
| 9,819,3 | 370 0.500 | | | | 14/08/2007 | 09/01/2004 | | MATHIOS REFRACTORY SA (CR) | 0.988 | 4.00 p | 0.95 23 | 3/05/2024 | 0.912 | 0.912 | 0.99 0.988 | 0.957 74@0.950 | 83@0.988 | | | 607 | 15 | 581.16 | 9,701.54 | 0.82 | 1.3 | 551010 |
| 30,150,0 | 000 0.360 | 0.0401 | 0.0908 | | 15/06/2023 | 25/04/2019 | | MOTODYNAMICS S.A. (CR) | 3 | ¬ | 3 23 | 3/05/2024 | 3 | 2.96 | 3 3 | 2.976 100@2.97 | 885@3.00 | | | 4,252 | 29 | 12,654.74 | 90,450.00 | 2.83 | 3.34 | 404010 |
| 43,200,0 | 000 1.00 | 0.0824 | | | 07/09/2022 | 13/09/2023 | | MPLE KEDROS (CR) | 3.37 | ¬ | 3.37 23 | 3/05/2024 | 3.33 | 3.33 | 3.37 3.37 | 3.348 620@3.35 | 182@3.37 | | | 4,290 | 36 | 14,363.10 | 145,584.00 | 3.2 | 3.39 | 351020 |
| 8,321,6 | 82 0.670 | | | | 17/08/2007 | 23/11/1999 | | N. LEVENTERIS (CR) | 0.342 | ¬ | 0.342 23 | 3/05/2024 | | | | 2000@0.300 | 1500@0.332 | | 2023 | | | | 3,528.74 | 0.27 | 0.4 | 551020 |
| 2,160,5 | 24 0.670 | | | | 03/12/2018 | 23/11/1999 | | N. LEVENTERIS (PR) | 0.316 | ¬ | 0.316 23 | 3/05/2024 | | | | 2680@0.288 | 4200@0.338 | | 2023 | | | | 3,528.74 | 0.26 | 0.41 | 551020 |
| 10,080,0 | 000 3.00 | 1.5 | 1.45 | | 1.3 14/05/2024 | 27/08/2001 | | TPA SA (CR) | 21.5 | -0.92 Œ | 21.7 23 | 3/05/2024 | 21.7 | 21.5 | 21.8 21.5 | 21.644 66@21.30 | 102@21.70 | | | 1,482 | 20 | 32,075.80 | 216,720.00 | 21 | 23.5 | 502060 |
| 25,000,0 | 000 2.00 | 0.628 | 1.04 | | 07/08/2023 | 08/08/2003 | | P.P.A. S.A. (CR) | 24.15 | -1.03 Œ | 24.4 23 | 3/05/2024 | 24.45 | 24.15 2 | 4.55 24.2 | 24.386 107@24.20 | 66@24.45 | 9.03 | 2023 | 1,861 | 50 | 45,382.00 | 603,750.00 | 23 | 28.8 | 502060 |
| 4,971,4 | 166 1.46 | | | | 04/07/2007 | 08/10/2003 | | PAIRIS SA (CR) | 1.08 | -2.70 Œ | 1.11 23 | 3/05/2024 | 1.12 | 1.07 | 1.12 1.105 | 1.082 100@1.07 | 12@1.10 | | | 1,095 | 18 | 1,184.58 | 5,369.18 | 1.04 | 1.71 | 5020303 |
| 27,098,5 | 94 0.540 | 0.05 | 0.0401 | 0.0 | 702 19/04/2024 | 14/01/2021 | | PAPOUTSANIS (CR) | 2.49 | ¬ | 2.49 23 | 3/05/2024 | 2.5 | 2.49 | 2.5 2.49 | 2.49 200@2.38 | 4967@2.50 | 16.53 | 2023 | 3,891 | 26 | 9,688.92 | 67,475.50 | 2.2 | 2.73 | 452010 |
| 7,070,4 | 100 0.930 | 0.3242 | 0.2593 | 0.8 | 645 15/04/2024 | 06/05/2016 | | PETROPOULOS PETROS (CR) | 8.82 | -0.90 Œ | 8.9 23 | 3/05/2024 | 8.88 | 8.82 | 3.92 8.82 | 8.866 400@8.56 | 552@8.82 | | | 3,329 | 47 | 29,514.36 | 62,360.93 | 8.22 | 10.65 | 502060 |
| 43,741,4 | 152 0.660 | 0.2723 | 0.2629 | 0.0 | 699 30/11/2023 | 01/11/1999 | | THRACE PLASTICS SA (CR) | 4.13 | 0.49 p | 4.11 23 | 3/05/2024 | 4.07 | 4.07 | 4.14 4.11 | 4.115 50@4.11 | 247@4.15 | | | 18,788 | 61 | 77,318.24 | 180,652.20 | 3.8 | 4.595 | 502030 |
| 21,912,5 | 99 0.300 | | 0.048 | 0.0 | 485 20/05/2024 | 23/02/2007 | | REVOIL (CR) | 1.64 | -1.50 Œ | 1.665 23 | 3/05/2024 | 1.665 | 1.63 1 | 665 1.64 | 1.645 50@1.63 | 328@1.64 | | | 12,144 | 52 | 19,974.31 | 35,936.66 | 1.49 | 1.94 | 601010 |
| 13,582,2 | 223 1.35 | | | | 24/06/2008 | 02/02/2016 | | SIDMA STEEL (CR) | 1.875 | -1.32 Œ | 1.9 23 | 3/05/2024 | 1.9 | 1.855 | 1.91 1.875 | 1.881 196@1.86 | 890@1.88 | | | 2,534 | 23 | 4,767.30 | 25,466.67 | 1.85 | 2.4 | 551020 |
| 40,693,3 | 50 5.00 | | | | 03/07/2006 | 26/05/2015 | | TECHNICAL OLYMPIC SA (CR) | 2.74 | -0.36 Œ | 2.75 23 | 3/05/2024 | 2.76 | 2.69 | 2.77 2.74 | 2.716 50@2.72 | 384@2.74 | | | 5,002 | 45 | 13,583.41 | 111,499.78 | 2.49 | 3.05 | 402020 |
| 3,048,0 | 00 0.300 | | | | 06/07/2007 | 01/06/2021 | | TZIRAKIAN PROFIL (CR) | 1.63 | 7 | 1.63 23 | 3/05/2024 | | | | 100@1.58 | 356@1.61 | | 2023 | | | | 4,968.24 | 1.5 | 1.925 | 551020 |
| 10,203,5 | 75 0.730 | | | | 16/07/2007 | 18/10/1999 | | FIERATEX SA (CR) | 0.359 | | 0.359 30 | 0/04/2024 | | | | | | | | | | | 3,663.08 | 0.335 | 0.538 | 551010 |
| 8,340,7 | 750 1.16 | | | | 25/06/2009 | 17/09/2018 | | HAIDEMENOS SA (CR) | 0.685 | 7 | 0.685 23 | 3/05/2024 | | | | 100@0.610 | 45@0.665 | | 2023 | | | | 5,713.41 | 0.555 | 0.92 | 502050 |
| Main Ma | ırket - | Low L | _iquic | lity | Class | | | | | | | | | | | | | | | | | | | | | |
| 50,014,1 | 77 0.050 | | | | 04/06/2008 | 27/03/2023 | | ATTICA BANK S.A. (CR) | 11.25 | ¬ | 11.25 23 | 3/05/2024 | 10.95 | 10.95 | 11.2 11.2 | 11.054 5@11.00 | 174@11.20 | | | 60 | 4 | 663.25 | 562,659.49 | 10.7 | 12 | 3010101 |
| 175,797,8 | 803 0.040 | | | | 01/07/2008 | 21/02/2020 | | AVE (CR) | 0.44 | -2.44 Œ | 0.451 23 | 3/05/2024 | 0.46 | 0.44 | 0.46 0.44 | 0.451 1800@0.435 | 700@0.468 | | | 26,400 | 9 | 11,904.40 | 77,351.03 | 0.428 | 0.542 | 4030101 |

Hellenic Exchanges – Athens Stock Exchange S.A. Sales & Business Development Division Section 2, 3/4

Daily Official List Year: 145 Trading Day No: 96 Friday, 24 May, 2024

| Number of Outstanding Securities Nominal Value | Div 2021 | vidends [1 2022 | Date of La Dividend [2] | | Note | Shares | Closing price | % change | Previous closing price/date | Open price | | Price Last Avo max price pric | | Last Ask [7] | P/E after ta | year | Volume | Trades T | ransactions Value[8] | Company Mkt Value (thou. € | | low Year high | Sector[h 4] |
|---------------------------------------------------------|-------------|--------------------|----------------------------|--------------|--------|--------------------------------|---------------|------------------|-----------------------------|---------------|--------|----------------------------------|------------------|----------------------------|-----------------|------|--------|----------|-------------------------|-------------------------------|-------|------------------|-----------------|
| 11,869,224 0.540 | 0.136 | 0.15 | 03/07/202 | 3 30/08/2019 | | FLEXOPACK SA (CR) | 8.2 | 2.50 p | 8 23/05/2024 | 8.05 | 8.05 | 8.2 8.2 | 8.161 500@7.90 | 1213@8.20 | | | 1,828 | 3 | 14,917.55 | 97,327.64 | 7.55 | 8.65 | 50203030 |
| 468,700 | 3.42 | 4.06 | 22/12/202 | 3 21/05/2004 | | MERMEREN KOMB. A.D. PR. (GDR) | 48 | ¬ | 48 23/05/2024 | | | | 1@45.40 | 20@46.00 | 1.64 | 2023 | | | | 22,497.60 | 42.2 | 49.6 | 55102000 |
| 57,434,884 1.17 | | | 05/06/200 | 8 12/06/2009 | | REDS S.A. (CR) | 2.7 | ¬ | 2.7 23/05/2024 | 2.7 | 2.7 | 2.7 2.7 | 2.7981977@2.70 | 2084@2.96 | | | 18,023 | 23 | 48,662.10 | 155,074.19 | 2.25 | 2.74 | 35101010 |
| 244,669,638 0.500 | 0.02 | 0.03 | 23/06/202 | 3 28/12/2023 | | TRASTOR REAL EST. INV. CO.(CR) | 1.13 | -0.88 Œ | 1.14 23/05/2024 | 1.11 | 1.11 | 1.14 1.11 | 1.13 99@1.11 | 28@1.14 | | | 1,501 | 6 | 1,696.11 | 276,476.69 | 1.1 | 1.42 | 35102000 |
| 15,300,000 0.300 | | | 30/07/200 | 9 13/12/1999 | | ATTICA PUBLICATIONS SA (CR) | 0.382 | ¬ | 0.382 23/05/2024 | 0.344 | 0.344 | 0.352 0.352 | 0.344 1195@0.352 | 50@0.360 | | | 1,605 | 3 | 552.16 | 5,844.60 | 0.292 | 0.452 | 40301030 |
| 15,000,000 0.300 | | | 06/07/200 | 7 18/07/2000 | | DAIOS PLASTICS SA (CR) | 3.68 | ¬ | 3.68 23/05/2024 | | | | 235@3.34 | 300@3.66 | | | | | | 55,200.00 | 3.18 | 4.18 | 50203015 |
| 3,307,500 0.210 | | 0.4 | 13/10/202 | 3 30/11/2022 | | ELVE SA (CR) | 5.05 | ¬ | 5.05 23/05/2024 | 5 | 5 | 5.2 5.2 | 5.013 1@5.20 | 34@5.20 | 9.43 | 2023 | 107 | 8 | 536.40 | 16,702.88 | 4.7 | 5.45 | 40204020 |
| 86,735,980 0.310 | | | 06/07/200 | 9 07/09/2023 | | ATHENS MEDICAL CENTER SA (CR) | 1.66 | ¬ | 1.66 23/05/2024 | 1.7 | 1.635 | 1.7 1.695 | 1.663 90@1.64 | 14@1.68 | | | 96 | 7 | 159.62 | 143,981.73 | 1.57 | 2.03 | 20101025 |
| 2,760,000 11.83 | 11 | 11.8 | 14/06/202 | 3 16/07/1990 | | KARELIA (CR) | 340 | 2.41 p | 332 23/05/2024 | 332 | 332 | 340 340 | 338 10@332.00 | 35@340.00 | | | 131 | 5 | 44,278.00 | 938,400.00 | 330 | 350 | 45103010 |
| 6,700,000 0.800 | 0.047 | 0.047 | 23/08/202 | 3 29/05/2014 | | MILLS KEPENOS (CR) | 2 | ¬ | 2 23/05/2024 | | | | 350@1.87 | 100@1.98 | 21.47 | 2023 | | | | 13,400.00 | 1.73 | 2.26 | 45102020 |
| 18,017,472 0.360 | | | 09/09/202 | 2 28/08/2017 | | KTIMA KOSTAS LAZARIDIS SA (CR) | 1.83 | ¬ | 1.83 23/05/2024 | 1.8 | 1.8 | 1.8 1.8 | 1.8 45@1.77 | 1@1.80 | | | 45 | 1 | 81.00 | 32,971.97 | 1.64 | 1.9 | 45101015 |
| 21,364,000 1.12 | | 0.4 | 21/08/202 | 3 08/03/2023 | | LAMPSA HOTEL SA (CR) | 36 | $0.56\mathrm{p}$ | 35.8 23/05/2024 | 35 | 35 | 36 36 | 35.5 50@36.00 | 50@36.40 | | | 100 | 2 | 3,550.00 | 769,104.00 | 28.4 | 36 | 40501025 |
| 32,188,050 1.04 | | | 21/07/200 | 8 20/01/2000 | | MOUZAKIS (CR) | 0.7 | -1.41 Œ | 0.71 23/05/2024 | 0.7 | 0.7 | 0.7 0.7 | 0.7 100@0.695 | 100@0.720 | | | 1,900 | 3 | 1,330.00 | 22,531.64 | 0.67 | 0.92 | 55101020 |
| 6,340,000 0.600 | 0.17 | 0.1 | 0.2 11/12/202 | 3 11/01/2024 | | NAKAS MUSIC | 2.94 | 0.69 p | 2.92 23/05/2024 | 2.94 | 2.94 | 2.94 2.94 | 2.94 50@2.78 | 682@2.90 | | | 500 | 3 | 1,470.00 | 18,639.60 | 2.54 | 3.16 | 40401030 |
| 27,379,200 0.980 | | 0.45 | 01/08/202 | 3 29/08/2022 | | CRETE PLASTICS SA (CR) | 15.1 | ¬ | 15.1 23/05/2024 | 15.1 | 15 | 15.1 15.1 | 15.053 4@15.00 | 100@15.40 | | | 636 | 5 | 9,574.00 | 413,425.92 | 14.4 | 16.4 | 50203015 |
| 255,494,534 2.71 | 0.279 | 0.255 | 0.11 11/12/202 | 3 30/09/2021 | | PRODEA (CR) | 7.8 | ¬ | 7.8 23/05/2024 | 7.8 | 7.8 | 7.8 7.8 | 7.8 108@7.80 | | | | 2 | 1 | 15.60 | 1,992,857.37 | 7 | 7.95 | 35102000 |
| 4,181,450 0.500 | | | 21/08/200 | 0 05/03/2002 | | FLOUR MILLS SARANTOPOULOS S | A 1.07 | | 1.07 23/05/2024 | | | | | 1000@1.17 | | | | | | 4,474.15 | 0.965 | 1.12 | 45102020 |
| Exchange Trac | led Fi | unds (| FTFs) | | | | | | | | | | | | | | | | | | | | |
| 934,675 | | | | 15/06/2016 | , | ALPHA ETF FTSE Athex Large Cap | 36.31 | -0.05 Œ | 36.33 23/05/2024 | 36.3 | 36.005 | 36.32 36.31 | 36.043 500@36.24 | 500@36.33 | | | 2,248 | 18 | 81,025.68 | | 31.58 | 38 | 12003 |
| Surveillance | | | | | | | | | | | | | | | | | | | | | | | |
| 89,078,604 0.040 | | | 07/07/201 | 0 14/01/2024 | E140 | FRIGOGLASS SA (CR) | 0.254 | 4.10 | 0.244 23/05/2024 | 0.244 | 0.244 | 0.254 0.254 | 0.25222750@0.250 | 9150@0.254 | | 2023 | 21,139 | 20 | 5,318.92 | 2 22,625.97 | 0.24 | 0.44 | 50204000 |
| 65,326,268 0,530 | | | | | | SATO SA (CR) | 0.234 | • | 0.034 23/05/2024 | 0.244 | | 0.031 0.031 | 0.23222750@0.250 | 28000@0.234 28000@0.035 | | 2023 | 20.010 | 3 | 620.31 | | | 0.067 | 40202015 |
| 13,191,620 0.620 | | | | | | YALCO - CONSTANTINOU (CR) | 0.034 | | 0.162 23/05/2024 | 0.031 | 0.031 | 0.031 0.031 | 5000@0.146 | 5000@0.033 | | | 20,010 | 3 | 020.31 | | | | 40202013 |
| 17,579,754 4.16 | | | 18/08/200 | | | , , | 0.162 | | 0.162 23/05/2024 | 0.278 | | 0.278 0.278 | 0.278 4852@0.278 | 5500@0.300 | | | 1,378 | 5 | 383.08 | | | 0.436 | 50101010 |
| 54,654,600 0.050 | | | | | | VIS SA (CR) | 0.278 | | 0.276 23/05/2024 | | | 0.153 0.153 | 0.153 8686@0.153 | 1000@0.168 | | 2023 | 1,564 | 4 | 239.29 | | | 0.430 | 50203030 |
| 51,754,364 0.300 | | | | | | SELECTED TEXT. IND. ASSOC (CR) | 0.133 | 7 | 0.133 23/05/2024 | | | 0.13 0.133 | 0.133 6060@0.133 | 2000@0.148 | | 2023 | 5,307 | 6 | 740.02 | | | 0.164 | 55101020 |
| 15,842,391 1.51 | | | | | | BITROS HOLDING SA (CR) | 0.555 | | 0.505 23/05/2024 | | | 0.555 0.555 | 0.555 1000@0.550 | 2000@0.140 | | | 2,020 | 6 | 1.121.10 | | | | 55102010 |
| 24,319,250 0.300 | | ••• | | | | PROODEFTIKH SA (CR) | 0.333 | • | 0.292 23/05/2024 | 0.333 | | 0.29 0.29 | 0.281 1850@0.266 | 2950@0.290 | | | 4,400 | 9 | 1,121.10 | | 0.41 | 0.733 | 50101010 |
| 28,438,268 0.070 | | | | | | SPIROY AGRICULTURE SA (CR) | 0.172 | | 0.172 23/05/2024 | | | 0.155 0.155 | 0.155 4922@0.155 | 100@0.180 | | | 140 | 1 | 21.70 | | 0.200 | | 45102010 |
| 1.011.000 1.00 | | | | | | TRIA ALFA SA (CR) | 6.172 | | 6 23/05/2024 | | | 6.35 6.35 | 6.35 10@5.75 | 130@6.35 | | 2023 | 25 | 1 | 158.75 | | | | 55101020 |
| Suspension St | atus | | 01/0//200 | 4 11/12/2012 | . 3173 | TRIA ALIA SA (CR) | | | 0 23/03/2024 | 0.55 | 0.33 | 0.55 0.55 | 0.33 10@3.73 | 130@0.33 | | 2023 | 23 | | 130.73 | 0,000.00 | 0 | 0.73 | |
| 12,417,000 0.310 | | | 27/08/201 | 9 28/08/2017 | 5233 | MLS MULTIMEDIA SA (CR) | 0.57 | 7 | 0.57 12/05/2020 | | | | | *** | | | | | ••• | 7,077.69 | 0.57 | 0.57 | 10101015 |
| 6,330,002 0.300 | | | | | | VARVARESSOS (CR) | 0.24 | 7 | 0.24 02/05/2023 | | | | | | | | | | | | 0.24 | | 55101020 |
| 3,961,300 1.28 | | | | | | DUROS SA (CR) | 0.25 | 7 | | | | | | | | | | | | 990.33 | 0.25 | 0.24 | 40204020 |
| 7,125,216 0.650 | | | | | | KRE.KA SA (CR) | 0.23 | | 0.23 24/04/2023 | | | | | | | | | | | 1.995.06 | | 0.23 | 45102010 |
| 7,734,375 1.00 | | | | | | LIVANIS SA (CR) | 0.125 | | 0.125 28/04/2023 | | | | | | | | | | | , | 0.125 | | 40301030 |
| 1,134,313 1.00 | | | 07/07/200 | , 07/01/2011 | 3211 | LIVINIO OA (OII) | 0.123 | | 0.123 20/04/2023 | | | | | | - | | | - | - | 700.00 | 0.123 | 0.123 | 10301030 |

Hellenic Exchanges – Athens Stock Exchange S.A. Sales & Business Development Division

Section 2, 4/4

Daily Official List
Section 2: Shares' Notes
Year: 145 Trading Day No: 96
Friday, 24 May, 2024

Shares' Notes

Code Note text

- () Adjusted dividends.
 - Last adjusted closing price.
- [1] Net dividends.
- [2] The "Date of Last Coupon" for New listings refers to the date company's stocks started to trade in Athex
- [3] The Company Market Value is refered to the number of outstanding shares
- [4] Sectors codification can be found in Appendix A
- [5] The Market Value refers to the total number of shares listed (including their several classes) in the exchange by the company.
- [6] P/E greater than 100
- [7] Last view of the Order Book before the end of the trading session
- [8] All Blocks Methods' Transactions Value are included
- 4750 Transfer to the Under Surveillance Category from 8/4/2011.
- 4955 Transfer to the Surveillance Category as from 5/4/2013.
- 5093 Transfer to the Surveillance Category as of 8/4/2015.
- 5141 Transfer to the Surveillance Category as of 10/05/2017.
- 5160 Transfer to the Surveillance Category as of 15/04/2016.
- 5165 Transfer to the Surveillance Category as of 15/02/2018.
- 5193 Transfer to the Surveillance Category as of 25/10/2018.
- 5197 Transfer to the Surveillance Category as of 07/11/2018.
- 5232 Transfer to the Under Surveillance Category from 08/04/2011.
- 5233 Suspension of trading as of 13/05/2020.
- 5248 Transfer to the Surveillance Category as of 06/09/20116.
- 5253 Transfer to the Surveillance Category as of 14/5/2021
- 5275 Transfer to the Surveillance Category as of 09/07/2020.
- 5277 Suspension of trading as of 02/05/2023.
- 5278 Suspension of trading as of 03/05/2023.

Daily Official List

Section 3: Figures of Securities Transactions

Year: 145 Trading Day No: 96

Friday, 24 May, 2024

Securities Blocks Details

| Securities | Block Volume | Price | Block Trade Value | Time of approval | Note |
|------------------------|--------------|-------|-------------------|------------------|------|
| MYTILINEOS (CR) | 15,000 | 36.78 | 551,700.00 | 12:06:44 | 20 |
| EUROBANK HOLDINGS (CR) | 300,000 | 2.06 | 618,300.00 | 13:21:28 | 20 |
| EUROBANK HOLDINGS (CR) | 300,000 | 2.06 | 618,300.00 | 13:21:49 | 20 |
| AUSTRIACARD (CB) | 59,500 | 6.00 | 357,000.00 | 13:33:24 | 20 |
| GR. SARANTIS S.A. (CR) | 50,000 | 11.09 | 554,500.00 | 13:45:45 | 20 |
| NATIONAL BANK (CR) | 72,491 | 8.24 | 597,398.33 | 14:09:27 | 20 |
| JUMBO SA (CR) | 25,000 | 27.32 | 683,000.00 | 16:22:36 | 20 |
| OPAP (CR) | 70,251 | 15.16 | 1,065,005.16 | 16:57:28 | 20 |

Blocks Notes

9 - Method 6-1 / Special Fees

10 - Method 6-1 / Special Fees, SDS

14 - Method 6-3 / Settlement, Incomplete Buy and Sell

18 - Method 6-2 / SPOT 1

19 - Method 6-2 / SPOT 2

20 - Method 6-1 $\,$ and Method 6-1 $\,$ Same Day Settlement

21 - Other Pre-agreed

Daily Official List
Year: 145 Trading Day No: 96
Section 3: Figures of Securities Transactions
Friday, 24 May, 2024

Shares Rights Details

Closing price Exercise until Trading until Price Price Last Bid Last Ask Occured Exercise Trades Transactions Rights Volume date from min Value max

No Rights Transactions.

| Daily Official List | | | | Year: 145 Trading | • |
|-----------------------------------------------|----------------------|------------------------|---------------------|-----------------------|-------------|
| Section 3: Figures of Securities Transactions | | | | Friday, 2 | 4 May, 2024 |
| Forced Sales Details | | | | | |
| Securities | Category of Security | Transactions Volume | Number of Trades | Transactions Value | Note |

Forced Sales Notes

No Forced Transactions.

- 1 Compulsory Public Forced Sales
- 2 Forced Sales of Fixed Registered Shares
- 3 Forced Sales of Remaining Fractional Shares

Daily Official ListYear: 145 Trading Day No: 96Section 3: Figures of Securities TransactionsFriday, 24 May, 2024

| | Transactions Date (T) | Creation / Redemption | Units (T-1) | New Units (T-1) | Redemption Units (T-1) | Units (T) [1] | Fund Assets [2] | | Dividend per Uni | Dividend Date |
|--------------------------------|--------------------------|--------------------------|----------------|--------------------|---------------------------|------------------|-----------------|---------|---------------------|------------------|
| ALPHA ETF FTSE Athex Large Cap | 24/05/2024 | 5,000 | 934,675 | | | 934,675 | 33,924,320.00 | 36.2953 | 0.62 | 03/07/2023 |

ETFs Notes

[1] - Units (T) = Units (T-1) + New Units (T-1) - Redemption Units (T-1)

[2] - The Creation / Redemption Units of T-1 are included.

Year: 145 Trading Day No: 96 Friday, 24 May, 2024

Non Convertible Corporate Bonds - Regulated Market

| Num Listed Bonds | Nominal price | Issue price | Today's Rate | Exp. Date | Duration (years) | Note | | Coupon Preffered | Tradii Uni | ⁹ Corporate Bonds | Accrued Y Int. | ield.T.Mat | Price min | Price max | Closing price | Previous closing price/date | Volume | Transactions Value | Last ord Price B | er uy / Sell | Date | ear min | Year max |
|---------------------|---------------|----------------|-----------------|------------|---------------------|------|----|---------------------|---------------|------------------------------------------------------|-------------------|------------|-----------|-----------|---------------|--------------------------------|----------|-----------------------|---------------------|-----------------|------------|------------|-------------|
| 130,000 | 1,000.00 | 1,000.00 | 6.00 | 27/02/2029 | 5 | | 1 | | 1 | INTRALOT S.A. (Non Convertible) | 15.1667 | 5.7190 | 100.4000 | 101.1000 | 100.7500 | 101.0750 23/05/202 | 4 18,000 | 18,408.00 | 100.6000 | В | 24/05/2024 | 100.0050 | 101.9000 |
| 320,000 | 1,000.00 | 1,000.00 | 3.40 | 21/07/2027 | 7 | | 8 | | 1 | LAMDA DEVELOPMENT S.A. (Non Convertible) | 11.9944 | 4.8500 | 93.7500 | 94.2000 | 94.2000 | 94.5500 23/05/202 | 4 23,000 | 21,916.38 | 94.1000 | В | 24/05/2024 | 92.0000 | 97.1500 |
| 200,000 | 1,000.00 | 1,000.00 | 2.10 | 27/10/2027 | 7 | | 8 | | 1 | O.P.A.P. S.A. (Non Convertible) | 1.6917 | 3.6540 | 94.0000 | 94.6998 | 94.3499 | 94.2980 23/05/202 | 4 2,000 | 1,890.38 | 93.7100 | В | 24/05/2024 | 90.5800 | 95.0000 |
| 200,000 | 1,000.00 | 1,000.00 | 1.90 | 23/03/2028 | 7 | | 7 | | 1 | MOTOR OIL CORINTH REFINERIES SA (Non Convertible) | 3.3250 | 3.9740 | 92.0000 | 92.4000 | 92.2000 | 92.1290 23/05/202 | 4 2,000 | 1,850.65 | 92.0000 | В | 24/05/2024 | 90.5000 | 92.7000 |
| 100,000 | 1,000.00 | 1,000.00 | 2.95 | 11/02/2027 | 5 | | 5 | | 1 | SAFE BULKERS PARTICIPATIONS PLC (Non Convertible) | 8.6861 | 5.0750 | 94.0200 | 94.0200 | 94.0200 | 94.0100 23/05/202 | 10,000 | 9,488.86 | 94.0000 | В | 24/05/2024 | 93.3364 | 97.0000 |
| 230,000 | 1,000.00 | 1,000.00 | 4.70 | 12/07/2029 | 7 | | 4 | | 1 | LAMDA DEVELOPMENT S.A. (Non convertible) | 17.8861 | 4.4240 | 99.5000 | 99.5000 | 99.5000 | 99.5000 23/05/202 | 4 13,000 | 13,167.52 | 99.4000 | В | 24/05/2024 | 98.3500 | 101.2000 |
| 100,000 | 1,000.00 | 1,000.00 | 4.40 | 26/07/2029 | 7 | | 4 | | 1 | CPLP SHIPPING HOLDINGS PLC (Non Convertible) | 15.0333 | 4.5040 | 98.0000 | 98.0000 | 98.0000 | 97.5460 23/05/202 | 4 5,000 | 4,975.17 | 97.5000 | В | 24/05/2024 | 95.0948 | 100.2438 |
| 199,375 | 1,000.00 | 1,000.00 | 3.60 | 12/03/2026 | 7 | | 11 | | 1 | AEGEAN AIRLINES S.A. (Non Convertible) | 7.7000 | 4.1230 | 97.7705 | 97.8101 | 97.7821 | 98.2290 23/05/202 | 4 23,000 | 22,666.99 | 98.0000 | В | 24/05/2024 | 97.1458 | 99.3000 |
| 150,000 | 1,000.00 | 1,000.00 | 2.60 | 22/10/2026 | 7 | | 10 | | 1 | TERNA ENERGY FINANCE S.A. (Non Convertible) | 2.6000 | 4.4080 | 94.4200 | 95.0000 | 94.8281 | 94.8320 23/05/202 | 4 54,000 | 51,347.59 | 94.5000 | В | 24/05/2024 | 92.8293 | 95.8499 |
| 500,000 | 1,000.00 | 1,000.00 | 2.75 | 03/07/2027 | 7 | | 8 | | 1 | GEK TERNA S.A. (Non Convertible) | 11.1528 | 4.8950 | 92.5000 | 92.8500 | 92.6900 | 92.7000 23/05/202 | 4 58,000 | 54,413.66 | 92.5000 | В | 24/05/2024 | 91.5500 | 94.0000 |
| 200,000 | 1,000.00 | 1,000.00 | 4.25 | 23/01/2029 | 5 | | 1 | | 1 | AUTOHELLAS S.A. (Non Convertible) | 14.8750 | 4.2650 | 99.7000 | 99.9999 | 99.7000 | 99.9800 23/05/202 | 4 10,000 | 10,133.75 | 99.7000 | В | 24/05/2024 | 97.5000 | 101.0000 |
| 175,000 | 1,000.00 | 1,000.00 | 3.40 | 26/07/2024 | 5 | | 10 | | 1 | ATTICA HOLDINGS S.A. (Non Convertible) | 11.6167 | 7.2420 | | | | 99.1280 22/05/202 | 4 | | 99.4000 | В | 24/05/2024 | 98.5000 | 99.7900 |
| 100,000 | 1,000.00 | 1,000.00 | 2.70 | 25/05/2026 | 5 | | 6 | | 1 | COSTAMARE PARTICIPATIONS PLC (Non Convertible) | | 4.9490 | 95.1000 | 95.1001 | 95.1000 | 95.1000 23/05/202 | 4 25,000 | 23,776.88 | 95.1001 | В | 24/05/2024 | 94.2567 | 97.0000 |
| 300,000 | 1,000.00 | 1,000.00 | 2.30 | 20/07/2028 | 7 | | 6 | | 1 | PRODEA REIC S.A.(Non Convertible) | 8.1139 | 4.8770 | 89.6000 | 90.0000 | 89.8560 | 89.8500 23/05/202 | 4 84,000 | 76,160.57 | 90.0000 | В | 24/05/2024 | 86.1234 | 92.3500 |
| 150,000 | 1,000.00 | 1,000.00 | 2.65 | 22/10/2026 | 5 | | 6 | | 1 | CPLP SHIPPING HOLDINGS PLC (Non Convertible) | 2.6500 | 4.9330 | 94.2600 | 94.3000 | 94.2665 | 94.5000 23/05/202 | 4 20,000 | 18,906.30 | 94.0000 | В | 24/05/2024 | 93.0000 | 95.0000 |
| 250,000 | 1,000.00 | 1,000.00 | 2.45 | 16/11/2028 | 7 | | 6 | | 1 | ELVALHALCOR S.A. (Non Convertible) | 0.8167 | 4.4130 | 91.3000 | 91.6000 | 91.5185 | 91.5000 23/05/202 | 4 62,000 | 56,792.13 | 91.5000 | В | 24/05/2024 | 88.4206 | 93.3000 |
| 120,000 | 1,000.00 | 1,000.00 | 2.65 | 06/12/2028 | 7 | | 5 | | 1 | NOVAL PROPERTY REIC (Non Convertible) | 12.8083 | 4.5810 | 91.2000 | 91.6000 | 91.5065 | 91.4000 23/05/202 | 4 31,000 | 28,764.06 | 91.4000 | В | 24/05/2024 | 88.5000 | 93.2000 |
| 300,000 | 1,000.00 | 1,000.00 | 2.30 | 14/12/2028 | 7 | | 5 | | 1 | GEK TERNA S.A. (Non Convertible) | 10.6056 | 4.9400 | 89.0000 | 89.0000 | 89.0000 | 88.7500 23/05/202 | 4 3,000 | 2,701.82 | 88.6000 | В | 24/05/2024 | 85.0000 | 90.9000 |

Corporate Bonds Notes

Transactions Volume = (Pieces) * (Nominal Price). Transactions Value = (Pieces) * (Nominal Price) * (price %) + (Accrued interest).

The price of a Bond is stated as a percentage (%) of Bond's Nominal Price.

Nominal Price in Euros (€), except if it is noted differently.

Hellenic Exchanges – Athens Stock Exchange S.A. Sales & Business Development Division Section 5, 1/2

Daily Official List

Section 5: Bonds traded in Fixed Income Assets Market

Year: 145 Trading Day No: 96

Friday, 24 May, 2024

Non Convertible Corporate Bonds - Regulated Market

| Num Listed Bonds | Nominal price | Issue price | Today's Rate | Exp. Date | Duration (years) | Note | Common | oupon Preffered | Trading Unit Corporate Bonds | Accrued Yield.T.Ma Int. | t Price min | Price max | Closing price | Previous closing price/date | Volume | Transactions Value | Last order Price Buy / Se | II Date | ear min | Year max |
|---------------------|------------------|----------------|-----------------|------------|---------------------|------|--------|--------------------|-----------------------------------------|----------------------------|-------------|-----------|---------------|-----------------------------|---------|-----------------------|------------------------------|--------------|------------|-------------|
| 100,000 | 1,000.00 | 1,000.00 | 2.80 | 25/01/2027 | 5 | | 5 | | 1 PREMIA S.A. (Non Convertible) | 9.6444 5.1880 | 93.5101 | 93.5101 | 93.5101 | 94.4000 23/05/2024 | 3,000 | 2,834.24 | 93.5110 E | 3 24/05/2024 | 90.9974 | 97.8048 |
| 500,000 | 1,000.00 | 1,000.00 | 4.00 | 10/07/2030 | 7 | | 2 | | 1 MYTILINEOS S.A. (Non Convertible) | 15.4444 3.9330 | 99.5800 | 99.7900 | 99.6405 | 99.5760 23/05/2024 | 110,000 | 111,303.39 | 99.6000 E | 3 24/05/2024 | 98.3001 | 100.6000 |
| 120,000 | 1,000.00 | 1,000.00 | 3.95 | 04/04/2025 | 7 | | 13 | | 1 GEK TERNA S.A. (Non Convertible) | 5.9250 3.2170 | | | | 99.9500 23/05/2024 | | | 99.5700 E | 3 24/05/2024 | 98.6000 | 100.0000 |
| 100,000 | 1,000.00 | 1,000.00 | 5.50 | 15/12/2028 | 5 | | 1 | | 1 IDEAL HOLDINGS S.A. (Non Convertible) | 25.2083 4.8470 | 102.0000 | 102.2000 | 102.0163 | 102.0650 23/05/2024 | 86,000 | 89,901.92 | 102.0500 E | 3 24/05/2024 | 100.6502 | 104.1000 |

Corporate Bonds Notes

 $Transactions \ Volume = (Pieces) * (Nominal \ Price). \ Transactions \ Value = (Pieces) * (Nominal \ Price) * (price \%) + (Accrued \ interest).$

The price of a Bond is stated as a percentage (%) of Bond's Nominal Price.

Nominal Price in Euros (€), except if it is noted differently.

Hellenic Exchanges – Athens Stock Exchange S.A. Sales & Business Development Division

Government Bonds

| Number Listed Bonds | Nominal price | Today's Rate | Accrued Interest Calc | Exp. Date [1] | Duration (years) | Note | Coupons Date | Curr. coupon value | Tradin Unit | Government Bonds | Price min | Price max | Closing price | Previous closing price/date | Volume | Transactions Value | Price | Last orde Buy / Sel | |
|------------------------|------------------|-----------------|--------------------------|------------------|---------------------|------|-------------------|-----------------------|----------------|--------------------------------|--------------|--------------|------------------|--------------------------------|--------|-----------------------|----------|------------------------|-----------|
| 3,000,000 | 1,000.00 | 4.13 | Actual/Actual | 15/06/2054 | 30 | | 15/06 | 4.13 | 1 | GGB-FXD-150654-30Y-4.125-1.000 | | | | | | | | | |
| 4,700,000 | 1,000.00 | 1.88 | Actual/Actual | 04/02/2035 | 15 | | 04/02 | 1.88 | 1 | GGB-FXD-040235-15Y-1.875-1.000 | | | | | | | | | |
| 6,000,000 | 1,000.00 | 0.75 | Actual/Actual | 18/06/2031 | 10 | | 18/06 | 0.75 | 1 | GGB-FXD-180631-10Y-0.750-1.000 | | | | | | | | | |
| 3,600,000 | 1,000.00 | 3.88 | Actual/Actual | 15/06/2028 | 5 | | 15/06 | 3.88 | 1 | GGB-FXD-150628-05Y-3.875-1.000 | | | | | | | | | |
| 5,962,747,327 | 1.00 | 3.75 | Actual/Actual | 30/01/2028 | 10 | | /02 - 01/02 - 31/ | 3.75 | 1 | GGB-FXD-300128-10Y-3.750-1.00 | | | | 85.4610 13/07/201 | 3 | | 1.0000 | В | 28/11/201 |
| 7,067,309,386 | 1.00 | 3.90 | Actual/Actual | 30/01/2033 | 15 | | /02 - 01/02 - 31/ | 3.90 | 1 | GGB-FXD-300133-15Y-3.900-1.00 | | | | 78.6730 13/07/201 | 3 | | 1.0000 | В | 28/11/201 |
| 5,622,848,349 | 1.00 | 4.00 | Actual/Actual | 30/01/2037 | 19 | | /02 - 01/02 - 31/ | 4.00 | 1 | GGB-FXD-300137-19Y-4.000-1.00 | | | | 77.0370 13/07/201 | 3 | | 1.0000 | В | 28/11/201 |
| 5,476,770,669 | 1.00 | 4.20 | Actual/Actual | 30/01/2042 | 24 | | /02 - 01/02 - 31/ | 4.20 | 1 | GGB-FXD-300142-24Y-4.200-1.00 | | | | 77.7640 13/07/201 | 3 | | 1.0000 | В | 28/11/20 |
| 4,000,000 | 1,000.00 | 3.38 | Actual/Actual | 15/06/2034 | 10 | | 15/06 | 3.38 | 1 | GGB-FXD-150634-10Y-3.375-1.000 | | | | | | | | | |
| 40,248,141 | 1.00 | 4.30 | Actual/Actual | 24/02/2025 | 13 | | 24/02 | 4.30 | 1 | GGB-FXD-240225-13Y-2.000-1.00 | | | | 10.0000 22/06/201 | 5 | | | | |
| 59,586,043 | 1.00 | 4.30 | Actual/Actual | 24/02/2026 | 14 | | 24/02 | 4.30 | 1 | GGB-FXD-240226-14Y-2.000-1.00 | | | | 10.0000 22/06/201 | 5 | | | | |
| 41,118,344 | 1.00 | 4.30 | Actual/Actual | 24/02/2027 | 15 | | 24/02 | 4.30 | 1 | GGB-FXD-240227-15Y-2.000-1.00 | | | | 10.0000 22/06/201 | 5 | | | | |
| 45,137,734 | 1.00 | 4.30 | Actual/Actual | 24/02/2028 | 16 | | 24/02 | 4.30 | 1 | GGB-FXD-240228-16Y-2.000-1.00 | | | | 10.0000 22/06/201 | 5 | | | | |
| 61,768,888 | 1.00 | 4.30 | Actual/Actual | 24/02/2029 | 17 | | 24/02 | 4.30 | 1 | GGB-FXD-240229-17Y-2.000-1.00 | | | | 10.0000 22/06/201 | 5 | | | | |
| 54,567,744 | 1.00 | 4.30 | Actual/Actual | 24/02/2030 | 18 | | 24/02 | 4.30 | 1 | GGB-FXD-240230-18Y-2.000-1.00 | | | | 10.0000 22/06/201 | 5 | | | | |
| 37,541,515 | 1.00 | 4.30 | Actual/Actual | 24/02/2031 | 19 | | 24/02 | 4.30 | 1 | GGB-FXD-240231-19Y-2.000-1.00 | | | | 10.0000 22/06/201 | 5 | | | | |
| 37,558,317 | 1.00 | 4.30 | Actual/Actual | 24/02/2032 | 20 | | 24/02 | 4.30 | 1 | GGB-FXD-240232-20Y-2.000-1.00 | | | | 10.0000 22/06/201 | 5 | | | | |
| 37,473,732 | 1.00 | 4.30 | Actual/Actual | 24/02/2033 | 21 | | 24/02 | 4.30 | 1 | GGB-FXD-240233-21Y-2.000-1.00 | | | | 10.0000 22/06/201 | 5 | | | | |
| 33,888,293 | 1.00 | 4.30 | Actual/Actual | 24/02/2034 | 22 | | 24/02 | 4.30 | 1 | GGB-FXD-240234-22Y-2.000-1.00 | | | | 10.0000 22/06/201 | 5 | | | | |
| 35,177,800 | 1.00 | 4.30 | Actual/Actual | 24/02/2035 | 23 | | 24/02 | 4.30 | 1 | GGB-FXD-240235-23Y-2.000-1.00 | | | | 10.0000 22/06/201 | 5 | | | | |
| 35,547,268 | 1.00 | 4.30 | Actual/Actual | 24/02/2036 | 24 | | 24/02 | 4.30 | 1 | GGB-FXD-240236-24Y-2.000-1.00 | | | | 10.0000 22/06/201 | 5 | | | | |
| 40,246,306 | 1.00 | 4.30 | Actual/Actual | 24/02/2037 | 25 | | 24/02 | 4.30 | 1 | GGB-FXD-240237-25Y-2.000-1.00 | | | | 10.0000 22/06/201 | 5 | | | | |
| 37,643,952 | 1.00 | 4.30 | Actual/Actual | 24/02/2038 | 26 | | 24/02 | 4.30 | 1 | GGB-FXD-240238-26Y-2.000-1.00 | | | | 10.0000 22/06/201 | 5 | | | *** | |
| 36,977,100 | 1.00 | 4.30 | Actual/Actual | 24/02/2039 | 27 | | 24/02 | 4.30 | 1 | GGB-FXD-240239-27Y-2.000-1.00 | | | | 10.0000 22/06/201 | 5 | | | | |
| 41,615,000 | 1.00 | 4.30 | Actual/Actual | 24/02/2040 | 28 | | 24/02 | 4.30 | 1 | GGB-FXD-240240-28Y-2.000-1.00 | | | | 10.0000 22/06/201 | 5 | | | | |
| 42,227,208 | 1.00 | 4.30 | Actual/Actual | 24/02/2041 | 29 | | 24/02 | 4.30 | 1 | GGB-FXD-240241-29Y-2.000-1.00 | | | | 10.0000 22/06/201 | 5 | | | | |
| 68,288,487 | 1.00 | 4.30 | Actual/Actual | 24/02/2042 | 30 | | 24/02 | 4.30 | 1 | GGB-FXD-240242-30Y-2.000-1.00 | | | | 10.0000 22/06/201 | 5 | | | | |
| 4,000,000 | 1,000.00 | 3.88 | Actual/Actual | 12/03/2029 | 10 | | 12/03 | 3.88 | 1 | GGB-FXD-120329-10Y-3.875-1.000 | | | | | | | 100.0000 | В | 15/10/20 |
| 4,500,000 | 1,000.00 | 0.00 | Actual/Actual | 12/02/2026 | 5 | | 12/02 | 0.00 | 1 | GGB-FXD-120226-05Y-0.000-1.000 | | | | | | | | | |
| 2,209,163 | 1,000.00 | 3.38 | Actual/Actual | 15/02/2025 | 7 | | 15/02 | 3.38 | 1 | GGB-FXD-150225-07Y-3.375-1.000 | | | | | | | | | |
| 964,000 | 1,000.00 | 3.25 | Actual/Actual | 20/03/2025 | 6 | | 20/03 | 3.25 | 1 | GGB-FXD-200325-06Y-3.250-1.000 | | | | | | | | | |
| 2,100,000 | 1,000.00 | 3.55 | Actual/Actual | 20/03/2026 | 7 | | 20/03 | 3.55 | 1 | GGB-FXD-200326-07Y-3.550-1.000 | | | | | | | | | |
| 5,500,000 | 1,000.00 | 1.50 | Actual/Actual | 18/06/2030 | 10 | | 18/06 | 1.50 | 1 | GGB-FXD-180630-10Y-1.500-1.000 | | | | | | | | | |
| 3,500,000 | 1,000.00 | 4.38 | Actual/Actual | 18/07/2038 | 15 | | 18/07 | 4.38 | 1 | GGB-FXD-180738-15Y-4.375-1.000 | | | | | | | | | |

Government Bonds Notes

Transactions Volume = (Pieces) * (Nominal Price). Transactions Value = (Pieces) * (Nominal Price) * (price %) + (Accrued interest).

The Value of current coupon for the issues with NV 0.01 euro refers to NV 100 euros

FLR: Floating Interest Rate.

[1] - The Expiration Date of the interest bearing period and the Date for coupon payment.

Hellenic Exchanges – Athens Stock Exchange S.A. Sales & Business Development Division

Section 5, 1/2

Daily Official List

Section 5: Bonds traded in Fixed Income Assets Market
Friday, 24 May, 2024

Government Bonds

| Number Listed Bonds | Nominal price | Today's Rate | Accrued Interest Calc | Exp. Date [1] | Duration (years) | Note | Coupons Date | Curr. coupon value | Tradin Unit | Government Bonds | Price min | Price max | Closing price | Previous price | closing /date | Volume | Transactions Value | Price | Last orde Buy / Sell | |
|------------------------|---------------|-----------------|--------------------------|------------------|---------------------|------|-----------------|--------------------|----------------|--------------------------------|--------------|--------------|---------------|-------------------|------------------|--------|-----------------------|----------|-------------------------|------------|
| 40,000 | 1,000.00 | 4.67 FLR | Actual/360 | 18/09/2024 | 1 | | 18/09 - 19/03 | | 1 | GGB-FLT-180924-01Y-4.670-1.000 | | | | | | | | | | |
| 5,364,250 | 1,000.00 | 3.25 | Actual/Actual | 20/03/2050 | 30 | | 20/03 | 3.25 | 1 | GGB-FXD-200350-30Y-3.250-1.000 | | | | | | | | | | |
| 3,924,36 | 1 1,000.00 | 2.00 | Actual/Actual | 22/04/2027 | 7 | | 22/04 | 2.00 | 1 | GGB-FXD-220427-07Y-2.000-1.000 | | | | | | | | 99.9000 | В | 22/04/2020 |
| 2,500,000 | 1,000.00 | 1.88 | Actual/Actual | 23/07/2026 | 7 | | 23/07 | 1.88 | 1 | GGB-FXD-230726-07Y-1.875-1.000 | | | | | | | | | | |
| 4,900,000 | 1,000.00 | 4.25 | Actual/Actual | 15/06/2033 | 10 | | 15/06 | 4.25 | 1 | GGB-FXD-150633-10Y-4.250-1.000 | | | | | | | | | | |
| 3,500,000 | 1,000.00 | 1.88 | Actual/Actual | 24/01/2052 | 30 | | 24/01 | 1.88 | 1 | GGB-FXD-240152-30Y-1.875-1.000 | | | | | | | | | | |
| 3,700,000 | 1,000.00 | 1.75 | Actual/Actual | 18/06/2032 | 10 | | 18/06 | 1.75 | 1 | GGB-FXD-180632-10Y-1.750-1.000 | | | | | | | | | | |
| 2,200,000 | 1,000.00 | 1.13 FLR | Actual/360 | 15/12/2027 | 5 | | - 15/12 - 15/03 | | 1 | GGB-FLT-151227-05Y-1.130-1.000 | | | | | | | | 102.1600 | В | 30/12/2022 |

Government Bonds Notes

Transactions Volume = (Pieces) * (Nominal Price). Transactions Value = (Pieces) * (Nominal Price) * (price %) + (Accrued interest).

The Value of current coupon for the issues with NV 0.01 euro refers to NV 100 euros

FLR: Floating Interest Rate.

[1] - The Expiration Date of the interest bearing period and the Date for coupon payment.

Hellenic Exchanges – Athens Stock Exchange S.A.

Section 5, 2/2

Year: 145 Trading Day No: 96

Daily Official List Year: 145 Trading Day No: 96

Section 5: Bonds traded in Fixed Income Assets Market

Friday, 24 May, 2024

Treasury Bills & Zero Coupon Government Bonds

| | | | | 13-W | leek Maturii | ty | | | | | | | 26-W | /eek Maturi | ty | | | | | | | 52-V | leek Maturit | у | | | |
|---------------|--------------|-----------------|---------------------|---------------|----------------|-----------------|--------------|------------------|------|--------------|-----------------|---------------------|---------------|----------------|-----------------|---------------|------------------|------|--------------|-----------------|---------------------|---------------|----------------|-----------------|--------------|------------------|------|
| Issue Date | Exp. Date | Initial Rate | Num Listed Bonds | Nominal price | Issue price | Last T Price | rade Date | Volume Traded | Note | Exp. Date | Initial Rate | Num Listed Bonds | Nominal price | Issue price | Last 7 Price | Frade Date | Volume Traded | Note | Exp. Date | Initial Rate | Num Listed Bonds | Nominal price | Issue price | Last T Price | rade Date | Volume Traded | Note |
| 09/06/2023 | | | | | | | | | | | | | | | | | | | 07/06/2024 | 3.84 | 1,600,000 | 1,000.00 | 962.60 | | | | |
| 08/09/2023 | | | | | | | | | | | | | | | | | | | 06/09/2024 | 3.81 | 812,500 | 1,000.00 | 962.90 | | | | |
| 08/12/2023 | | | | | | | | | | | | | | | | | | | 06/12/2024 | 3.70 | 600,000 | 1,000.00 | 963.90 | | | | |
| 08/03/2024 | | | | | | | | | | | | | | | | | | | 07/03/2025 | 3.73 | 812,500 | 1,000.00 | 963.70 | | | | |

Daily Official List

Year: 145 Trading Day No: 96

Section 5: Government Bonds Traded with the Open Outcry Method

Friday, 24 May, 2024

| Bonds in Circulation | Currency / Min nominal traded Value | | Current Coupor Value | Note | Coupon | Trading Unit | Issue Date | Duration (years) | Today's Interest | A.I.C Bonds | Last price of Last Outcry in Cash (euro) Trades in Life previous days Price Buy / Sell Date Pieces mit | |
|-------------------------|----------------------------------------|-----------|-------------------------|------|--------|-----------------|---------------|---------------------|---------------------|----------------------------|-----------------------------------------------------------------------------------------------------------|-----------|
| Corporate | Bonds in Foreig | n Currenc | y and Euro |) | | | | | | | | |
| 103,746 | GBP / 10 | 01/12 | 0.25 | | 65 | 1 | 01/12/1930 | 98 | 2.5 | 360 National Mortgage Bank | 2.27 05/02/1996 2.27 S 05/02/1996 | 2.27 2.27 |
| 0 | GBP / 10 | 01/12 | 0.25 | | 67 | 1 | 01/12/1928 | 100 | 2.5 | 360 National Mortgage Bank | | |

Government Bonds Notes

A.I.C: Accrued Interest Calculation base.

FLR: Floating Interest Rate.

 $\label{thm:continuity:equation:continuity:equation:continuity:equation:continuity:equation: The minimum tradeable Nominal Value for all Demeterialised Government Titles is 100 Euros.$

(μτφρ-0)

Athex & ATHEXClear Members List

| Member Name | | | | Stock Market | | Derivati | ves Market | ATHE | XClear Member |
|-------------------------------------------------------------|------------------|----------------|------------------|--------------|-----------------|-------------|------------|----------|---------------|
| Address | Phone | Fax | Market Member | Remote | Market Maker | Proprietary | Market | General | Direct |
| A. SARRIS SECURITIES S.A. | | | a | Member | Iviakei | | Maker | Clearing | Clearing |
| 6, ΔΡΑΓΑΤΣΑΝΙΟΥ 6 ATHINA | 2103367700 | | | | | | | | |
| AEONIC SECURITIES C.I.F. P.L.C. | | | а | | | | | | |
| , AAÏOY 6, FP. 301B, ANNA COURT | 35725337600 | | | | | | | | |
| ALPHA BANK S.A. | | | | | | | | а | |
| , ΣΤΑΔΙΟΥ 40 ΑΤΗΙΝΑ | 2103260000 | | | | | | | | |
| ALPHA FINANCE INVESTMENT SERVICES SINGLE MEMBER SA | | | а | | а | а | а | | а |
| 5, ΠΑΝΕΠΙΣΤΗΜΙΟΥ 45 ΑΤΗΙΝΑ | 2103677400 | | | | | | | | |
| ARGUS STOCKBROKERS LTD | | | а | а | | а | | | |
| 25 , 25 ΛΕΩΦΟΡΟΣ ΔΗΜΟΣΘΕΝΗ ΣΕΒΕΡΗ | 0035722717000 | | | | | | | | |
| ATHLOS CAPITAL INVESTMENT SERVICES LTD | | | | а | | | | | |
| , 17 STASINOU AVENUE,BEDIZIA TOWER, 6TH & 7TH FL. | 35722110777 | | | | | | | | |
| ATLANTIC SECURITIES LTD | | | а | a | | | | | |
| 37, ПРОДРОМОУ 37 | 0035722445400 | | | | | | | | |
| AXON SECURITIES S.A. | | | а | | | а | | | |
| 48, ΣΤΑΔΙΟΥ 48 ΑΤΗΙΝΑ | 2103363800 | | | | | | | | |
| BETA SECURITIES S.A. | | | а | | а | а | | | а |
| 29 , Λ.ΑΛΕΞΑΝΔΡΑΣ 29 ΑΤΗΙΝΑ | 210 6478900 | | | | | | | | |
| BNP PARIBAS S.A. | | | | | | | | а | |
| , ΛΑΜΨΑΚΟΥ 2 ATHINA | 2107468525 | | | | | | | | |
| BOFA SECURITIES EUROPE SA | | | а | а | | | | | |
| , 51 RUE LA BO?TIE | +33 153655555 | | | | | | | | |
| CAPITAL SECURITIES S.A. | | | а | | | а | | | |
| 58, ΜΗΤΡΟΠΟΛΕΩΣ 58 ΑΤΗΙΝΑ | 2103369700 | | | | | | | | |
| CITIGROUP GLOBAL MARKETS EUROPE AG | | | а | а | | | | | |
| 16, REUTERWEG 16 | +49 691366-0 | | | | | | | | |
| CITIGROUP GLOBAL MARKETS LIMITED | | | а | | | | | | |
| 1, 33 CANADA SQUARE -CANARY WHARF | +44 02079864000 | | | | | | | | |
| CREDIT SUISSE BANK (EUROPE), S.A. | | | а | | | | | | |
| , CALLE AYALA 42, 3A PLANTA-B MADRID | +34917916000 | | | | | | | | |
| CREDIT SUISSE SECURITIES (EUROPE) LIMITED | | | а | | | | | | |
| 1 , ONE CABOT SQUARE LONDON | +44 2078888888 | | | | | | | | |
| CYCLOS SECURITIES S.A. | | | а | | | а | | | |
| 39, ΧΑΡΙΛΑΟΥ ΤΡΙΚΟΥΠΗ 6-8-10 ATHINA | 2103364300 | | | | | | | | |
| DEUTSCHE BANK S.A. | | | | а | | | | | |
| 1 , GREAT WINCHESTER STREET LONDON | +44 20 754 54209 | 00441133361437 | | | | | | | |
| EUROBANK EQUITIES INVESTMENT FIRM SINGLE MEMBER SA | | | а | | а | а | а | | а |
| , ΦΙΛΕΛΛΗΝΩΝ 10 & ΞΕΝΟΦΩΝΤΟΣ 13 ΑΤΗΙΝΑ | 2103720425 | | | | | | | | |
| EUROBANK S.A. | | | | | | | | а | |
| , ΟΘΩΝΟΣ 8 ΑΤΗΙΝΑ | 2144043907 | | | | | | | | |
| EUROCORP INVESTMENT SERVICES S.A. | | | а | | | а | | | а |
| 14, ΠΛ.ΦΙΛΙΚΗΣ ΕΤΑΙΡΕΙΑΣ 14 ΑΤΗΙΝΑ | 2107263600 | | | | | | | | |
| EUROTRUST INVESTMENT FIRM SA | 0400010 | | а | | | | | | |
| 113, ΣΕΒΑΣΤΟΥΠΟΛΕΩΣ 113 ΑΤΗΙΝΑ | 2103363100 | | | | | | | | |
| EUROXX SECURITIES S.A. | (010) (070: | (010) (070::: | а | | а | а | а | | а |
| 7, PALAIOLOGOU CHALANDRI | (210)-6879400 | (210)-6879401 | | | | | | | |
| 7, PALEOLOGOU CHALANDRI | +30 2106879400 | 210-6879401 | | | | | | | |
| FREEDOM FINANCE EUROPE LTD | 025725057707 | | а | а | | | | | |
| , ΧΡΙΣΤΑΚΗ ΚΡΑΝΟΥ 20 | 035725257786 | | | | | | | | |
| G. A. PERVANAS SECURITIES- INVESTMENT SERVICES S.A. | 210272722 | | а | | | | | | |
| 7-9, ΣΟΦΟΚΛΕΟΥΣ 7-9 ΑΤΗΙΝΑ | 2103727200 | | _ | _ | | | | | |
| GLOBAL CAPITAL SECURITIES & FINANCIAL SERVICES LTD | 0025722710710 | | а | а | | | | | |
| 50, A.APXIEΠΙΣΚΟΠΟΥ MAKAPIOY Γ50 | 0035722710710 | | _ | - | | | | | |
| GREENPOST TRADING EUROPE LTD | 025722524200 | | а | а | а | | | | |
| , KIMONOS 3, ACROPOLIS MANSIONS, 2ND FLOOR, FLAT/OFFICE 202 | 030722521389 | | _ | | | | | | |
| HELLENIC AMERICAN SECURITIES S.A. | 2102211100 | | а | | а | а | | | а |
| 27, ΑΝΔΡΕΑ ΠΑΠΑΝΔΡΕΟΥ 27 MAROUSI | 2103311100 | | | - | | | | | |
| HELLENIC BANK (INVESTMENTS) LTD | . 257 22500100 | 257 22500440 | | а | | | | | |
| , AVE.KYRIAKOU MATSI 31 - PO BOX 24747 NICOSIA | +357 22500100 | 357 22500110 | | | | | | | |
| HSBC CONTINENTAL EUROPE | 210/0/0000 | | | | | | | а | |
| 109-111, Λ.ΜΕΣΟΓΕΙΩΝ 109-111 | 2106960000 | | - | | | | | | |
| INDEX SECURITIES S.A. | 2102212020 | | а | | | | | | |
| 6, ΔΡΑΓΑΤΣΑΝΙΟΥ 6 ΑΤΗΙΝΑ | 2103213920 | | | | | | | | |

Athex & ATHEXClear Members List

| Column C | Member Name | | | | Stock Market | | Derivat | ives Market | ATHE | (Clear Member |
|--------------------------------------------------------------------------------------------------------------------------------------------------------------------------------------------------------------------------------------------------------------------------------------------------------------------------------------------------------------------------------------------------------------------------------------------------------------------------------------------------------------------------------------------------------------------------------------------------------------------------------------------------------------------------------------------------------------------------------------------------------------------------------------------------------------------------------------------------------------------------------------------------------------------------------------------------------------------------------------------------------------------------------------------------------------------------------------------------------------------------------------------------------------------------------------------------------------------------------------------------------------------------------------------------------------------------------------------------------------------------------------------------------------------------------------------------------------------------------------------------------------------------------------------------------------------------------------------------------------------------------------------------------------------------------------------------------------------------------------------------------------------------------------------------------------------------------------------------------------------------------------------------------------------------------------------------------------------------------------------------------------------------------------------------------------------------------------------------------------------------------|-------------------------------------------------------|------------------|---------------|----|--------------|---|-------------|-------------|------|---------------|
| 3. DOMONEOUS SATINGS 3. RAMADED TO SATINGS | Address | Phone | Fax | | | | Proprietary | | | |
| AND ACCOUNTS SA FINITION LEAD ACCOUNTS SA FINIT | J. CHR. MAVRIKIS SECURITIES S.A. | | | а | | | | | | |
| 15. BAADERIUS SA ARTON STREET SERVICES S.A. 2002/1943 10.00 10.00 10.00 10.00 10.00 10.00 10.00 10.00 10.00 10.00 10.00 10.00 10.00 10.00 10.00 10.00 10.00 10.00 10.00 10.00 10.00 10.00 10.00 10.00 10.00 10.00 10.00 10.00 10.00 10.00 10.00 10.00 10.00 10.00 10.00 10.00 10.00 10.00 10.00 10.00 10.00 10.00 10.00 10.00 10.00 10.00 10.00 10.00 10.00 10.00 10.00 10.00 10.00 10.00 10.00 10.00 10.00 10.00 10.00 10.00 10.00 10.00 10.00 10.00 10.00 10.00 10.00 10.00 10.00 10.00 10.00 10.00 10.00 10.00 10.00 10.00 10.00 10.00 10.00 10.00 10.00 10.00 10.00 10.00 10.00 10.00 10.00 10.00 10.00 10.00 10.00 10.00 10.00 10.00 10.00 10.00 10.00 10.00 10.00 10.00 10.00 10.00 10.00 10.00 10.00 10.00 10.00 10.00 10.00 10.00 10.00 10.00 10.00 10.00 10.00 10.00 10.00 10.00 10.00 10.00 10.00 10.00 10.00 10.00 10.00 10.00 10.00 10.00 10.00 10.00 10.00 10.00 10.00 10.00 10.00 10.00 10.00 10.00 10.00 10.00 10.00 10.00 10.00 10.00 10.00 10.00 10.00 10.00 10.00 10.00 10.00 10.00 10.00 10.00 10.00 10.00 10.00 10.00 10.00 10.00 10.00 10.00 10.00 10.00 10.00 10.00 10.00 10.00 10.00 10.00 10.00 10.00 10.00 10.00 10.00 10.00 10.00 10.00 10.00 10.00 10.00 10.00 10.00 10.00 10.00 10.00 10.00 10.00 10.00 10.00 10.00 10.00 10.00 10.00 10.00 10.00 10.00 10.00 10.00 10.00 10.00 10.00 10.00 10.00 10.00 10.00 10.00 10.00 10.00 10.00 10.00 10.00 10.00 10.00 10.00 10.00 10.00 10.00 10.00 10.00 10.00 10.00 10.00 10.00 10.00 10.00 10.00 10.00 10.00 10.00 10.00 10.00 10.00 10.00 10.00 10.00 10.00 10.00 10.00 10.00 10.00 10.00 10.00 10.00 10.00 10.00 10.00 10.00 10 | 5, ΣΟΦΟΚΛΕΟΥΣ 5 ΑΤΗΙΝΑ | 2103216730 | | | | | | | | |
| INFORMATION SPRINGS A PORTUNENT SPRINGS NO. 10021094 10021094 10021094 10021094 10021094 10021094 10021094 10021094 10021094 10021094 10021094 10021094 10021094 10021094 10021094 10021094 10021094 10021094 10021094 10021094 10021094 10021094 10021094 10021094 10021094 10021094 10021094 10021094 10021094 10021094 10021094 10021094 10021094 10021094 10021094 10021094 10021094 10021094 10021094 10021094 10021094 10021094 10021094 10021094 10021094 10021094 10021094 10021094 10021094 10021094 10021094 10021094 10021094 10021094 10021094 10021094 10021094 10021094 10021094 10021094 10021094 10021094 10021094 10021094 10021094 10021094 10021094 10021094 10021094 10021094 10021094 10021094 10021094 10021094 10021094 10021094 10021094 10021094 10021094 10021094 10021094 10021094 10021094 10021094 10021094 10021094 10021094 10021094 10021094 10021094 10021094 10021094 10021094 10021094 10021094 10021094 10021094 10021094 10021094 10021094 10021094 10021094 10021094 10021094 10021094 10021094 10021094 10021094 10021094 10021094 10021094 10021094 10021094 10021094 10021094 10021094 10021094 10021094 10021094 10021094 10021094 10021094 10021094 10021094 10021094 10021094 10021094 10021094 10021094 10021094 10021094 10021094 10021094 10021094 10021094 10021094 10021094 10021094 10021094 10021094 10021094 10021094 10021094 10021094 10021094 10021094 10021094 10021094 10021094 10021094 10021094 10021094 10021094 10021094 10021094 10021094 10021094 10021094 10021094 10021094 10021094 10021094 10021094 10021094 10021094 10021094 10021094 10021094 10021094 10021094 10021094 10021094 10021094 10021094 10021094 10021094 10021094 10021094 10021094 10021094 10021094 1002109 | CAPPA SECURITIES S.A. | | | a | | | а | | | |
| R. HAY DECEMPENS A THING | 15, BAΛAΩPITOY 15 ATHINA | 2103678600 | | | | | | | | |
| N.A.M. SERVICES ON A STANDAR PROPERTY | (ARAMANOF SECURITIES & INVESTMENT SERVICES S.A. | | | а | | | | | | |
| ### AME - VANORIS SECONIA 35 22073187 201 2211867 ### CARP DEPORTS SECONITIES & PRIVATE AL SERVICES PUBLIC DO | | 2103212947 | | | | | | | | |
| RAME VEYOROUS RECORDS A 23 22027A27 37 27 218507 EQUIPMENT SECURITES & PRIMARIOAL SERVICES POBLICIO 102572771711 REGIST SECURITES & PRIMARIOAL SERVICES POBLICIO 102572771711 REGIST SECURITES & PRIMARIOAL SERVICES POBLICIO 102572771711 REGIST SECURITES & PRIMARIOAL SERVICES POBLICIO 1025727717111 REGIST SECURITES & PRIMARIOAL SERVICES POBLICIO 1025727717171 REGIST SECURITES & PRIMARIOAL SERVICES POBLICIO 1025727717171 REGIST SECURITES & PRIMARIOAL SERVICES POBLICIO 1025727717171 REGISTA SECURITES SECURITES SE A 1020000000000000000000000000000000000 | AIKI FINANCIAL SERVICES LTD | | | | а | | | | | |
| FIGUREPHORAL SECURITIES S. PHANICHAIL SERVICES PUBLIC LTD FIGURE PLANE 2100217217-28 FIGURE PLANE PL | | 357 22367367 | 357 22718567 | | | | | | | |
| | | | | а | | а | а | | | |
| ALECA FLOURY SCHIERRIS & FRANCISC SPRICE PURILIC LTD 4. A. REDD FIRM ANTENN 4.244 0035727117111 WERT SCHUMINS SA 1. 0000 NUCLY S ARTHON 1. 2 141008815 1. 0000 NUCLY S ARTHON 1. 0000 NUCLY S A | | 2103213276 -28 | | | | | | | | |
| CAL-M. ACED PREAD ACTION CAL-M. | | 2103213270 20 | | 9 | 9 | | | | | |
| MEDIT SECURITIES S.A. 7,141008114 MEDITED LL PINCE NITEMATONIAL M | | 0025722711711 | | 64 | | | a | | | |
| MERIPATION METERAL TORON 144 2077-081000 142 2077-081000 142 2077-081000 142 2077-081000 142 2077-081000 142 2077-081000 142 2077-081000 142 2077-081000 142 2077-081000 142 2077-081000 142 2077-081000 142 2077-081000 142 2077-081000 142 2077-081000 142 2077-081000 142 2077-081000 142 2077-081000 142 2077-081000 142 2077-081000 142 2077-081000 142 2077-081000 142 2077-081000 142 2077-081000 142 2077-081000 142 2077-081000 142 2077-081000 142 2077-081000 142 2077-081000 142 2077-081000 142 2077-081000 142 2077-081000 142 2077-081000 142 2077-081000 142 2077-081000 142 2077-081000 142 2077-081000 142 2077-081000 142 2077-081000 142 2077-081000 142 2077-081000 142 2077-081000 142 2077-081000 142 2077-081000 142 2077-081000 142 2077-081000 142 2077-081000 142 2077-081000 142 2077-081000 142 2077-081000 142 2077-081000 142 2077-081000 142 2077-081000 142 2077-081000 142 2077-081000 142 2077-081000 142 2077-081000 142 2077-081000 142 2077-081000 142 2077-081000 142 2077-081000 144 2075-081000 144 2075-081000 144 2075-081000 144 2075-081000 144 2075-081000 144 2075-081000 144 2075-081000 144 2075-081000 144 2075-081000 144 2075-081000 144 2075-081000 144 2075-081000 144 2075-0810000 144 2075-0810000 144 2075-0810000 144 2075-0810000 144 2075-0810000 144 2075-08100000 144 2075-081000000 144 2075-0810000000 144 2075-08100000000 144 2075-08100000000000000000000000000000000000 | | 0033722711711 | | _ | | _ | | | | _ |
| REPORT LAYONE INTERNATIONAL 144 2007/2811000 | | 2141000014 | | a | | a | a | | | а |
| 1.2, RIMBE FUNDATION 1440 207500711000 444 207500711000 444 207500711000 144 207500711000 144 207500711000 144 207500711000 144 207500717000 144 207500717000 144 207500717000 144 207500717000 144 207500717000 144 207500717000 144 207500717000 144 207500717000 144 207500717000 144 207500717000 144 207500717000 144 207500717000 144 207500717000 144 207500717000 144 207500717000 144 207500717000 144 207500717000 144 207500717000 144 2075007170000 144 207500717000 144 207500717000 144 207500717000 144 207500717000 144 207500717000 144 207500717000 144 207500717000 144 207500717000 144 207500717000 144 207500717000 144 207500717000 144 207500717000 144 207500717000 144 207500717000 144 207500717000 144 207500717000 144 207500717000 144 207500717000 144 207500717000 144 207500717000 144 207500717000 144 207500717000 144 207500717000 144 207500717000 144 207500717000 144 207500717000 144 207500717000 144 207500717000 144 207500717000 144 207500717000 144 207500717000 144 207500717000 144 207500717000 144 207500717000 144 207500717000 144 207500717000 144 207500717000 144 207500717000 144 207500717000 144 207500717000 144 207500717000 144 207500717000 144 207500717000 144 207500717000 144 207500717000 144 207500717000 144 207500717000 144 207500717000 144 207500717000 144 207500717000 144 207500717000 144 207500717000 144 207500717000 144 207500717000 144 207500717000 144 207500717000 144 207500717000 144 207500717000 144 207500717000 144 207500717000 144 207500717000 144 207500717000 144 207500717000 144 207500717000 144 207500717000 144 207500717000 144 207500717000 144 207500717000 144 207500717000 144 207500717000 144 207500717000 144 207500717000 144 207500717000 144 207500717000 144 207500717000 144 207500717000 144 207500717000 144 207500717000 144 207500717000 144 207500717000 144 207500717000 144 207500717000 144 20750071000 144 207500717000 144 207500717000 144 207500717000 144 207500717000 144 207500717000 144 2075000717000 144 2075000000 144 20750000000 144 207500000000000000000000000000000000000 | | 2141008814 | | _ | | | | | | |
| A CHERYSSOCHODIS SECURITIES S.A. A CAPACITATION 2102719913 BA AGROUND SECURITIES S.A. BA AGROUND SET ATHRIMA (210) 3249187 (210) 3229187 (210) 3229187 (210) 3229187 (210) 3229187 (210) 3229187 (210) 3229187 (210) 3229187 (210) 3229187 (210) 3229187 (210) 3229187 (210) 3229187 (210) 3229187 (210) 3229187 (210) 3229187 (210) 3229187 (210) 3229187 (210) 3229187 (210) 3229187 (210) 3229187 (210) 3229187 (210) 3229187 (210) 3229187 (210) 3229187 (210) 3229187 (210) 3229187 (210) 3229187 (210) 3229187 (210) 3229187 (210) 3229187 (210) 3229187 (210) 3229187 (210) 3229187 (210) 3229187 (210) 3229187 (210) 3229187 (210) 3229187 (210) 3229187 (210) 3229187 (210) 3229187 (210) 3229187 (210) 3229187 (210) 3229187 (210) 3229187 (210) 3229187 (210) 3229187 (210) 3229187 (210) 3229187 (210) 3229187 (210) 3229187 (210) 3229187 (210) 3229187 (210) 3229187 (210) 3229187 (210) 3229187 (210) 3229187 (210) 3229187 (210) 3229187 (210) 3229187 (210) 3229187 (210) 3229187 (210) 3229187 (210) 3229187 (210) 3229187 (210) 3229187 (210) 3229187 (210) 3229187 (210) 3229187 (210) 3229187 (210) 3229187 (210) 3229187 (210) 3229187 (210) 3229187 (210) 3229187 (210) 3229187 (210) 3229187 (210) 3229187 (210) 3229187 (210) 3229187 (210) 3229187 (210) 3229187 (210) 3229187 (210) 3229187 (210) 3229187 (210) 3229187 (210) 3229187 (210) 3229187 (210) 3229187 (210) 3229187 (210) 3229187 (210) 3229187 (210) 3229187 (210) 3229187 (210) 3229187 (210) 3229187 (210) 3229187 (210) 3229187 (210) 3229187 (210) 3229187 (210) 3229187 (210) 3229187 (210) 3229187 (210) 3229187 (210) 3229187 (210) 3229187 (210) 3229187 (210) 3229187 (210) 3229187 (210) 3229187 (210) 3229187 (210) 3229187 (210) 3229187 (210) 3229187 (210) 3229187 (210) 3229187 (210) 3229187 (210) 3229187 (210) 3229187 (210) 3229187 (210) 3229187 (210) 3229187 (210) 3229187 (210) 3229187 (210) 3229187 (210) 3229187 (210) 3229187 (210) 3229187 (210) 3229187 (210) 322918 | | . 44 2027/201002 | | а | | | | | | |
| 144 1000 1000 1000 1000 1000 1000 1000 1000 1000 1000 1000 1000 1000 1000 1000 1000 1000 1000 1000 1000 1000 1000 1000 1000 1000 1000 1000 1000 1000 1000 1000 1000 1000 1000 1000 1000 1000 1000 1000 1000 1000 1000 1000 1000 1000 1000 1000 1000 1000 1000 1000 1000 1000 1000 1000 1000 1000 1000 1000 1000 1000 1000 1000 1000 1000 1000 1000 1000 1000 1000 1000 1000 1000 1000 1000 1000 1000 1000 1000 1000 1000 1000 1000 1000 1000 1000 1000 1000 1000 1000 1000 1000 1000 1000 1000 1000 1000 1000 1000 1000 1000 1000 1000 1000 1000 1000 1000 1000 1000 1000 1000 1000 1000 1000 1000 1000 1000 1000 1000 1000 1000 1000 1000 1000 1000 1000 1000 1000 1000 1000 1000 1000 1000 1000 1000 1000 1000 1000 1000 1000 1000 1000 1000 1000 1000 1000 1000 1000 1000 1000 1000 1000 1000 1000 1000 1000 1000 1000 1000 1000 1000 1000 1000 1000 1000 1000 1000 1000 1000 1000 1000 1000 1000 1000 1000 1000 1000 1000 1000 1000 1000 1000 1000 1000 1000 1000 1000 1000 1000 1000 1000 1000 1000 1000 1000 1000 1000 1000 1000 1000 1000 1000 1000 1000 1000 1000 1000 1000 1000 1000 1000 1000 1000 1000 1000 1000 1000 1000 1000 1000 1000 1000 1000 1000 1000 1000 1000 1000 1000 1000 1000 1000 1000 1000 1000 1000 1000 1000 1000 1000 1000 1000 1000 1000 1000 1000 1000 1000 1000 1000 1000 1000 1000 1000 1000 1000 1000 1000 1000 1000 1000 1000 1000 1000 1000 1000 1000 1000 1000 1000 1000 1000 1000 1000 1000 1000 1000 1000 1000 1000 1000 1000 1000 1000 1000 1000 1000 1000 1000 1000 1000 1 | | +44 202/6281000 | | | | | | | | |
| NATIONAL BANK OF GREECE S.A. 8. ACLUDIAL STR. ATHUM (210) 3329817 (210) 3329817 (210) 3329817 (210) 3329817 (210) 33298187 (210) 33298187 (210) 33298187 (210) 33298187 (210) 33298187 (210) 33298187 (210) 33298187 (210) 33298187 (210) 33298187 (210) 33298187 (210) 33298187 (210) 33298187 (210) 33298187 (210) 33298187 (210) 33298187 (210) 33298187 (210) 33298187 (210) 33298187 (210) 33298187 (210) 33298187 (210) 33298187 (210) 33298187 (210) 33298187 (210) 33298187 (210) 33298187 (210) 33298187 (210) 33298187 (210) 33298187 (210) 33298187 (210) 33298187 (210) 33298187 (210) 33298187 (210) 33298187 (210) 33298187 (210) 33298187 (210) 33298187 (210) 33298187 (210) 33298187 (210) 33298187 (210) 33298187 (210) 33298187 (210) 33298187 (210) 33298187 (210) 33298187 (210) 33298187 (210) 33298187 (210) 33298187 (210) 33298187 (210) 33298187 (210) 33298187 (210) 33298187 (210) 33298187 (210) 33298187 (210) 33298187 (210) 33298187 (210) 33298187 (210) 33298187 (210) 33298187 (210) 33298187 (210) 33298187 (210) 33298187 (210) 33298187 (210) 33298187 (210) 33298187 (210) 33298187 (210) 33298187 (210) 33298187 (210) 33298187 (210) 33298187 (210) 33298187 (210) 33298187 (210) 33298187 (210) 33298187 (210) 33298187 (210) 33298187 (210) 33298187 (210) 33298187 (210) 33298187 (210) 33298187 (210) 33298187 (210) 33298187 (210) 33298187 (210) 33298187 (210) 33298187 (210) 33298187 (210) 33298187 (210) 33298187 (210) 33298187 (210) 33298187 (210) 33298187 (210) 33298187 (210) 33298187 (210) 33298187 (210) 33298187 (210) 33298187 (210) 33298187 (210) 33298187 (210) 33298187 (210) 33298187 (210) 33298187 (210) 33298187 (210) 33298187 (210) 33298187 (210) 33298187 (210) 33298187 (210) 33298187 (210) 33298187 (210) 33298187 (210) 33298187 (210) 33298187 (210) 33298187 (210) 33298187 (210) 33298187 (210) 33298187 (210) 33298187 (210) 33298187 (210) 33298187 (210) 33298187 (210) 33298187 (210) 33298187 (210) 332981 | | | | а | | | а | | | а |
| 26, ACICOUSTR ATHINA (210) 32141000 (210) 3228167 (210) 3228167 (210) 3228167 (210) 3228167 (210) 3228167 (210) 322817 (210) 322817 (210) 322817 (210) 322817 (210) 322817 (210) 322817 (210) 322817 (210) 322817 (210) 322817 (210) 322817 (210) 322817 (210) 322817 (210) 322817 (210) 322817 (210) 322817 (210) 322817 (210) 322817 (210) 322817 (210) 322817 (210) 322817 (210) 322817 (210) 322817 (210) 322817 (210) 322817 (210) 322817 (210) 322817 (210) 322817 (210) 322817 (210) 322817 (210) 322817 (210) 322817 (210) 322817 (210) 322817 (210) 322817 (210) 322817 (210) 322817 (210) 322817 (210) 322817 (210) 322817 (210) 322817 (210) 322817 (210) 322817 (210) 322817 (210) 322817 (210) 322817 (210) 322817 (210) 322817 (210) 322817 (210) 322817 (210) 322817 (210) 322817 (210) 322817 (210) 322817 (210) 322817 (210) 322817 (210) 322817 (210) 322817 (210) 322817 (210) 322817 (210) 322817 (210) 322817 (210) 322817 (210) 322817 (210) 322817 (210) 322817 (210) 322817 (210) 322817 (210) 322817 (210) 322817 (210) 322817 (210) 322817 (210) 322817 (210) 322817 (210) 322817 (210) 322817 (210) 322817 (210) 322817 (210) 322817 (210) 322817 (210) 322817 (210) 322817 (210) 322817 (210) 322817 (210) 322817 (210) 322817 (210) 322817 (210) 322817 (210) 322817 (210) 322817 (210) 322817 (210) 322817 (210) 322817 (210) 322817 (210) 322817 (210) 322817 (210) 322817 (210) 322817 (210) 322817 (210) 322817 (210) 322817 (210) 322817 (210) 322817 (210) 322817 (210) 322817 (210) 322817 (210) 322817 (210) 322817 (210) 322817 (210) 322817 (210) 322817 (210) 322817 (210) 322817 (210) 322817 (210) 322817 (210) 322817 (210) 322817 (210) 322817 (210) 322817 (210) 322817 (210) 322817 (210) 322817 (210) 322817 (210) 322817 (210) 322817 (210) 322817 (210) 322817 (210) 322817 (210) 322817 (210) 322817 (210) 322817 (210) 322817 (210) 322817 (210) 322817 (210) 322817 (210) 322817 (210) 322817 (210) 322817 (210) 322817 (210) 322817 (210) 322817 (210) 322817 (210) 322817 (210) 322817 (210) 322817 (210) 322817 (210) 322817 (210) 322817 (210) 322817 (210) 322817 (21 | | 2103213913 | | | | | | | | |
| 148, AKADIAMAS STR. ATHINA | | | | а | | а | а | | а | |
| NATIONAL SECURITIES SINGLE MEMBER SA 66, APEROPOCO AGHINAN 129-132 A (MITEMAZ ATHINA) 2103328784 86, APEROPOCO AGHINAN 129-132 A (MITEMAZ ATHINA) 2103328784 86, APEROPOCO AGHINA 1207 85 22872873740 00FINIA BANK S.A 10FINIA SAVENEHINO SON 1307 35722873740 00FINIA BANK S.A 10FINIA SON 1307 10FINIA SAVENEHINO SON 1307 10FINIA SAVENEHINO SON 1307 10FINIA SAVENEHINO SON 1307 10FINIA SAVENEHINO SON 1307 10FINIA SECURITIES S.A 10FINIA SAVENEHINO SON 1307 10FINIA SECURITIES SON | 86, AIOLOU STR. ATHINA | (210)-3341000 | (210)-3228187 | | | | | | | |
| 66. ACDOOPOGE AGHNION 128-132 & IQUITENIAS ATHINA 2103328784 RUBITUIS REPORTERACION DIVESTMENT SERVICES SINGLE MEMBER S. A. B. A. B. C. | 58, AKADIMIAS STR. ATHINA | (210)-3328817 | (210)-3328678 | | | | | | | |
| NUMITUS BROKERAGE AND INVESTMENT SERVICES SINCLE MEMBER S.A. APAILATANO' 6 ATHINA 2103305999 75 PRODROMOU AVENUE NICOSIA 1307 35722873760 PIPMA BANK S.A. A | NATIONAL SECURITIES SINGLE MEMBER SA | | | а | | а | а | а | | |
| 2. APA' ATZANIOY 6 ATHINA 2103350599 10. PLUS CAPITAL LIMITED 10. PLUS CAPITAL CAP | 66, ΛΕΩΦΟΡΟΣ ΑΘΗΝΩΝ 128-132 & ΙΦΙΓΕΝΙΑΣ ΑΤΗΙΝΑ | 2103328784 | | | | | | | | |
| The PRIOR CAPITAL LIMITED | NUNTIUS BROKERAGE AND INVESTMENT SERVICES SINGLE MEMI | BER S.A. | | а | | | | | | |
| 75 PRODROMOU AVENUE NICOSIA 1307 35722873760 2 | ς, ΔΡΑΓΑΤΣΑΝΙΟΥ 6 ATHINA | 2103350599 | | | | | | | | |
| PITMA BANK S.A. AIGUALEAS 32 A PARADEISOY MAROUSI 210 8173000 PANCETA BANK S.A. (AIGUALEAS 32 A PARADEISOY MAROUSI 210 8173000 PANCETA BANK S.A. (AIGUALEAS 32 A PARADEISOY MAROUSI 280 2810338746 PANCETA BANK S.A. (AIGUALEAS SECURITIES S.A. (AI | ONE PLUS CAPITAL LIMITED | | | а | а | | | | | |
| AGIALEJAS 32 & PARADEISOY MAROUSI 210 8173000 PARCEET BANK S.A ***ANTELAKIS SECURITIES S.A. ***PARTELAKIS S.A. ***PARTELAKIS S.A. ***PARTELAKIS S.A. ***PARTELAKIS S.A. ***PARTELAK | 75 PRODROMOU AVENUE NICOSIA 1307 | 35722873760 | | | | | | | | |
| AGIALEIAS 32 & PARADEISOY MAROUSI 210 8173000 PANCEET BANK S.A PANTELAKIS SECURITIES S.A. PARTELAKIS S.A. PARTELAKIS S.A. PARTELAKIS S.A. PARTELAKIS S.A. PARTELAKIS S.A. PARTELAKIS S.A. PAR | OPTIMA BANK S.A. | | | а | | а | а | а | а | |
| PARICEETA BANK S.A IKAPOY 5 2810338746 PANTELAKIS SECURITIES S.A. 75, EGNIKHE ANTIETAZEGO S.7, KTIPIO B. CHALANDRI 2106965000 PIRAEUS BANK S.A. AMERIKE 4 ATHINA 2103335000 PIRAEUS SECURITIES S.A. ARE REME 4 ATHINA 2103354100 PROCHOICE SECURITIES S.A. ARE REME 5, ACRIANDRIA 20103354100 PROCHOICE SECURITIES S.A. ARE REME 5, ACRIANDRIA 2010354100 PROCHOICE SECURITIES S.A. ARE REME 5, ACRIANDRIA 2010354100 PROCHOICE SECURITIES S.A. ARE REME 5, ACRIANDRIA 2010354100 ARE 5, ACRIANDRIA 2010354100 | | 210 8173000 | | | | | | | | |
| KAPOY 5 | PANCRETA RANK S A | | | | | | | | а | |
| PANTELAKIS SECURITIES S.A. 57. EGNIKHE ANTIETAEGO 57, KTIPIO B CHALANDRI 2104965000 PIRAEUS BANK S.A. A A A A A A A A A A A A A A A A A A | | 2810338746 | | | | | | | | |
| 57, EONIKHΣ ΑΝΤΙΣΤΑΣΕΩΣ 57, KTIPIO B CHALANDRI 2106965000 PIRAEUS BANK S.A. ANERINKE 4 ATHINA 2103335000 PIRAEUS SECURITIES S. A. A. A. A. A. A. A. A. A. A. A. A. A. A. A | | | | а | | а | а | а | | |
| PIRAEUS BANK S.A. AMEPIKHE 4 ATHINA 2103335000 PIRAEUS SECURITIES S.A. A A A A A A A A A A A A A A A A A A | | 2106965000 | | - | | | | | | |
| AMEPIKHE 4 ATHINA 2103335000 PIRAEUS SECURITIES S. A. a a a a a a a a a a a a a a a a a a a | | 2100703000 | | а | | | а | | а | |
| PIRAEUS SECURITIES S. A. a a a a a a a a a a a a a a a a a a a | | 2102225000 | | 44 | | | a | | • | |
| 10, STAALOY 10 ATHINA 2103354100 PROCHOICE SECURITIES LTD 3 | | 2103333000 | | | | | | 0 | | |
| A A A A A A A A A A A A A A A A A A A | | 2102254100 | | a | | a | а | a | | а |
| 57, ΛΕΦΦ ΣΠΥΡΟΥ ΚΥΠΡΙΑΝΟΥ 57, ΑΚΙΝΗΤΑ Φ 035724661192 SHARELINK SECURITIES & FINANCIAL SERVICES LTD 5, HOUSE-ΘΕΟΤΟΚΗ 6 ΜΕΓΑΡΟ ΕΛΛΗΝΑ 5, HOUSE-ΘΕΟΤΟΚΗ 6 ΜΕΓΑΡΟ ΕΛΛΗΝΗ 6 ΜΕΓΑΡΟ ΕΛΛΗΝΗ 5, HOUSE-ΘΕΟΤΟΚΗ 6 ΜΕΓΑΡΟ ΕΛΛΗΝΗ 6 ΜΕΓΑΡΟ ΕΛΛΗΝ | | 2103354100 | | _ | _ | | | | | |
| SHARELINK SECURITIES & FINANCIAL SERVICES LTD A A A A A A A A A A A A A A A A A A A | | 025724//1102 | | а | а | | | | | |
| 6 , HOUSE-ΘΕΟΤΟΚΗ 6 METAPO ΕΛΛΗΝΑ +357 22554200 SOCIETE GENERALE S.A. 4 A A A A A A A A A A A A A A A A A A A | | 035724661192 | | | | | | | | |
| SOCIETE GENERALE S.A. 1,17 COURS VALMY, CEDEX SOLIDUS SECURITIES S.A 4 | | | | а | | | а | | | |
| 17 COURS VALMY, CEDEX +157290504 SOLIDUS SECURITIES S.A a a a a a a a a a a a a a a a a a a a | 5 , HOUSE-ΘΕΟΤΟΚΗ 6 ΜΕΓΑΡΟ ΕΛΛΗΝΑ | +357 22554200 | | | | | | | | |
| SOLIDUS SECURITIES S.A 64, ΛΟΥΙΖΗΣ ΡΙΑΝΚΟΥΡ 64 ATHINA 2106900600 ST. EM. LAVRENTAKIS SECURITIES S.A. 7-9, ΣΟΦΟΚΛΕΟΥΣ 7-9 ATHINA 2103213336 THE CYPRUS INVESTMENT & & SECURITIES CORPORATION LTD 154, 1 AG. PROKOPIOU & POSIDONOS 1ST FLOOR 0035722121700 UBS EUROPE SE 0, OPERNTURM, BOCKENHEIMER LANDSTRASSE 2-4 496921790 UBS LIMITED 2 1, FINSBURY AVENUE LONDON +44 2075687135 VIGOR FINANCE INVESTMENT SERVICES S.A. 2 2 2 3 3 3 3 3 3 4 3 4 5 6 7 7 7 7 7 7 7 7 7 7 7 7 | SOCIETE GENERALE S.A. | | | а | а | | а | | | |
| 24, ΛΟΥΙΖΉΣ ΡΙΑΝΚΟΥΡ 64 ATHINA 2106900600 ST. EM. LAVRENTAKIS SECURITIES S.A. 2003213336 THE CYPRUS INVESTMENT & & SECURITIES CORPORATION LTD 21034, 1 AG. PROKOPIOU & POSIDONOS 1ST FLOOR 20035722121700 UBS EUROPE SE 20040 APOSIDONOS 1ST FLOOR 20050000000000000000000000000000000000 | 17 COURS VALMY, CEDEX | +157290504 | | | | | | | | |
| ST. EM. LAVRENTAKIS SECURITIES S.A. 2 | SOLIDUS SECURITIES S.A | | | а | | | а | | | а |
| 7-9, ΣΟΦΟΚΛΕΟΥΣ 7-9 ATHINA 2103213336 THE CYPRUS INVESTMENT & & SECURITIES CORPORATION LTD a a 154, 1 AG. PROKOPIOU & POSIDONOS 1ST FLOOR 0035722121700 UBS EUROPE SE 0. OPERNTURM, BOCKENHEIMER LANDSTRASSE 2-4 496921790 UBS LIMITED 2 a 1, FINSBURY AVENUE LONDON +44 2075687135 VIGOR FINANCE INVESTMENT SERVICES S.A. a a a | 64, ΛΟΥΙΖΗΣ PIANKOYP 64 ATHINA | 2106900600 | | | | | | | | |
| THE CYPRUS INVESTMENT & & SECURITIES CORPORATION LTD 154, 1 AG. PROKOPIOU & POSIDONOS 1ST FLOOR 108S EUROPE SE 10. OPERNTURM, BOCKENHEIMER LANDSTRASSE 2-4 10. OPERNTURM, BOCKENHEIMER LANDSTRASSE 2-4 10. FINSBURY AVENUE LONDON 10. +44 2075687135 10. VIGOR FINANCE INVESTMENT SERVICES S.A. 20. 20. 20. 20. 20. 20. 20. 20. 20. 20. | ST. EM. LAVRENTAKIS SECURITIES S.A. | | | а | | | а | | | |
| 154, 1 AG. PROKOPIOU & POSIDONOS 1ST FLOOR 0035722121700 JBS EUROPE SE OPERNTURM, BOCKENHEIMER LANDSTRASSE 2-4 496921790 JBS LIMITED A I, FINSBURY AVENUE LONDON +44 2075687135 VIGOR FINANCE INVESTMENT SERVICES S.A. A A A A A A A A A A A A | 7-9, ΣΟΦΟΚΛΕΟΥΣ 7-9 ΑΤΗΙΝΑ | 2103213336 | | | | | | | | |
| JBS EUROPE SE OPERNTURM, BOCKENHEIMER LANDSTRASSE 2-4 496921790 JBS LIMITED a a JFINSBURY AVENUE LONDON +44 2075687135 A A A A A A A A A A A A A | THE CYPRUS INVESTMENT & & SECURITIES CORPORATION LTD | | | а | а | | | | | |
| OPERNTURM, BOCKENHEIMER LANDSTRASSE 2-4 496921790 JBS LIMITED a I, FINSBURY AVENUE LONDON +44 2075687135 //GOR FINANCE INVESTMENT SERVICES S.A. a a a | 154, 1 AG. PROKOPIOU & POSIDONOS 1ST FLOOR | 0035722121700 | | | | | | | | |
| OPERNTURM, BOCKENHEIMER LANDSTRASSE 2-4 496921790 JBS LIMITED a I, FINSBURY AVENUE LONDON +44 2075687135 //GOR FINANCE INVESTMENT SERVICES S.A. a a a | JBS EUROPE SE | | | а | а | | | | | |
| UBS LIMITED | | 496921790 | | | | | | | | |
| 1 , FINSBURY AVENUE LONDON +44 2075687135 VIGOR FINANCE INVESTMENT SERVICES S.A. a a | UBS LIMITED | | | | а | | | | | |
| VIGOR FINANCE INVESTMENT SERVICES S.A. | | +44 2075687135 | | | | | | | | |
| | | | | а | | | а | | | |
| | , WYXAPH 14 N. PSYCHIKO | 2106718400 | | | | | _ | | | |

| ecurities | Stock Category |
|-------------------------------------------------------------------------|------------------------------|
| Market Maker | Start Market Making |
| ILS MULTIMEDIA SA (CR) | Suspension Status |
| PIRAEUS SECURITIES S. A. | 01/08/2019 |
| LPHA ETF FTSE Athex Large Cap | Exchange Traded Funds (ETFs) |
| ALPHA FINANCE INVESTMENT SERVICES SINGLE MEMBER SA | 02/01/1900 |
| NATIONAL SECURITIES SINGLE MEMBER SA | 02/01/1900 |
| DMIE (IPTO) HOLDING S.A. (CR) | Main Market |
| EUROBANK EQUITIES INVESTMENT FIRM SINGLE MEMBER SA | 24/05/2021 |
| HELLENIC AMERICAN SECURITIES S.A. | 09/03/2020 |
| PIRAEUS SECURITIES S. A. | 29/06/2017 Main Market |
| EGEAN AIRLINES (CR) EUROBANK EQUITIES INVESTMENT FIRM SINGLE MEMBER SA | 22/09/2020 |
| LPHA SERVICES HOLD (CR) | Main Market |
| ALPHA FINANCE INVESTMENT SERVICES SINGLE MEMBER SA | 29/02/2016 |
| EUROBANK EQUITIES INVESTMENT FIRM SINGLE MEMBER SA | 22/10/2006 |
| GREENPOST TRADING EUROPE LTD | 12/06/2023 |
| HELLENIC AMERICAN SECURITIES S.A. | 25/07/2014 |
| LEON DEPOLAS SECURITIES S.A. | 04/01/2016 |
| MERIT SECURITIES S.A | 03/09/2012 |
| NATIONAL SECURITIES SINGLE MEMBER SA | 02/01/1900 |
| PIRAEUS SECURITIES S. A. | 28/05/2009 |
| LPHA TRUST HOLDINGS (CR) | Main Market |
| EUROBANK EQUITIES INVESTMENT FIRM SINGLE MEMBER SA | 06/02/2023 |
| LEON DEPOLAS SECURITIES S.A. | 04/01/2021 |
| LUMIL (CR) | Main Market |
| PIRAEUS SECURITIES S. A. | 31/07/2023 |
| NDROMEDA SA (CR) | Main Market |
| BETA SECURITIES S.A. | 15/02/2021 |
| OPTIMA BANK S.A. | 03/04/2023 |
| TTICA BANK S.A. (CR) | Main Market |
| EUROXX SECURITIES S.A. | 22/01/2016 |
| USTRIACARD (CB) | Main Market |
| BETA SECURITIES S.A. | 23/03/2023 |
| EUROBANK EQUITIES INVESTMENT FIRM SINGLE MEMBER SA | 15/05/2023 |
| UTOHELLAS SA (CR) | Main Market |
| ALPHA FINANCE INVESTMENT SERVICES SINGLE MEMBER SA | 01/07/2019 |
| EUROXX SECURITIES S.A. | 02/07/2018 |
| VAX S.A. (CR) | Main Market |
| EUROBANK EQUITIES INVESTMENT FIRM SINGLE MEMBER SA | 14/12/2015 |
| OPTIMA BANK S.A. | 04/09/2023 01/02/2021 |
| PIRAEUS SECURITIES S. A. | Main Market |
| VE (CR) EUROXX SECURITIES S.A. | 05/06/2020 |
| RIQ PROPERTIES (CR) | Main Market |
| EUROBANK EQUITIES INVESTMENT FIRM SINGLE MEMBER SA | 09/09/2019 |
| LEON DEPOLAS SECURITIES S.A. | 22/02/2021 |
| PIRAEUS SECURITIES S. A. | 05/02/2024 |
| C HBC AG (CR) | Main Market |
| BETA SECURITIES S.A. | 08/03/2021 |
| NATIONAL SECURITIES SINGLE MEMBER SA | 02/01/1900 |
| PIRAEUS SECURITIES S. A. | 04/05/2015 |
| ENERGY HOLDINGS (CB) | Main Market |
| ALPHA FINANCE INVESTMENT SERVICES SINGLE MEMBER SA | 02/01/2016 |
| EUROBANK EQUITIES INVESTMENT FIRM SINGLE MEMBER SA | 02/01/2016 |
| OPTIMA BANK S.A. | 14/03/2022 |
| PANTELAKIS SECURITIES S.A. | 27/12/2022 |
| NL CAPITAL (CR) | Main Market |
| MERIT SECURITIES S.A | 01/10/2018 |
| MAND (CR) | Main Market |
| ALPHA FINANCE INVESTMENT SERVICES SINGLE MEMBER SA | 08/08/2022 |
| EUROBANK EQUITIES INVESTMENT FIRM SINGLE MEMBER SA | 08/08/2022 |
| PANTELAKIS SECURITIES S.A. | 15/05/2023 |
| KTER SA (CR) | Main Market |
| BETA SECURITIES S.A. | 26/09/2022 |
| EUROBANK EQUITIES INVESTMENT FIRM SINGLE MEMBER SA | 16/10/2017 |
| LEON DEPOLAS SECURITIES S.A. | 21/05/2018 |
| LASTRON (CR) | Main Market |
| LEON DEPOLAS SECURITIES S.A. | 20/02/2017 |

| Souther Section Black Black Section FILKERTS ROW MINAME FILKERTS ROW MINAME CHAND TO SCHOOL SCHO | List of Stocks under Market Making operations | |
|--------------------------------------------------------------------------------------------------------------------------------------------------------------------------------------------------------------------------------------------------------------------------------------------------------------------------------------------------------------------------------------------------------------------------------------------------------------------------------------------------------------------------------------------------------------------------------------------------------------------------------------------------------------------------------------------------------------------------------------------------------------------------------------------------------------------------------------------------------------------------------------------------------------------------------------------------------------------------------------------------------------------------------------------------------------------------------------------------------------------------------------------------------------------------------------------------------------------------------------------------------------------------------------------------------------------------------------------------------------------------------------------------------------------------------------------------------------------------------------------------------------------------------------------------------------------------------------------------------------------------------------------------------------------------------------------------------------------------------------------------------------------------------------------------------------------------------------------------------------------------------------------------------------------------------------------------------------------------------------------------------------------------------------------------------------------------------------------------------------------------------|----------------------------------------------------|---------------------|
| | Securities | Stock Category |
| ### ## ## ## ## ## ## ## ## ## ## ## | Market Maker | Start Market Making |
| ### 1990 ### 1990 ### 1990 ### 1990 ### 1990 ### 1990 ### 1990 ### 1990 ### 1990 ### 1990 ### 1990 ### 1990 ### 1990 ### 1990 ### 1990 ### 1990 ### 1990 ### 1990 ### 1990 ### 1990 ### 1990 ### 1990 ### 1990 ### 1990 ### 1990 ### 1990 ### 1990 ### 1990 ### 1990 ### 1990 ### 1990 ### 1990 ### 1990 ### 1990 ### 1990 ### 1990 ### 1990 ### 1990 ### 1990 ### 1990 ### 1990 ### 1990 ### 1990 ### 1990 ### 1990 ### 1990 ### 1990 ### 1990 ### 1990 ### 1990 ### 1990 ### 1990 ### 1990 ### 1990 ### 1990 ### 1990 ### 1990 ### 1990 ### 1990 ### 1990 ### 1990 ### 1990 ### 1990 ### 1990 ### 1990 ### 1990 ### 1990 ### 1990 ### 1990 ### 1990 ### 1990 ### 1990 ### 1990 ### 1990 ### 1990 ### 1990 ### 1990 ### 1990 ### 1990 ### 1990 ### 1990 ### 1990 ### 1990 ### 1990 ### 1990 ### 1990 ### 1990 ### 1990 ### 1990 ### 1990 ### 1990 ### 1990 ### 1990 ### 1990 ### 1990 ### 1990 ### 1990 ### 1990 ### 1990 ### 1990 ### 1990 ### 1990 ### 1990 ### 1990 ### 1990 ### 1990 ### 1990 ### 1990 ### 1990 ### 1990 ### 1990 ### 1990 ### 1990 ### 1990 ### 1990 ### 1990 ### 1990 ### 1990 ### 1990 ### 1990 ### 1990 ### 1990 ### 1990 ### 1990 ### 1990 ### 1990 ### 1990 ### 1990 ### 1990 ### 1990 ### 1990 ### 1990 ### 1990 ### 1990 ### 1990 ### 1990 ### 1990 ### 1990 ### 1990 ### 1990 ### 1990 ### 1990 ### 1990 ### 1990 ### 1990 ### 1990 ### 1990 ### 1990 ### 1990 ### 1990 ### 1990 ### 1990 ### 1990 ### 1990 ### 1990 ### 1990 ### 1990 ### 1990 ### 1990 ### 1990 ### 1990 ### 1990 ### 1990 ### 1990 ### 1990 ### 1990 ### 1990 ### 1990 ### 1990 ### 1990 ### 1990 ### 1990 ### 1990 ### 1990 ### 1990 ### 1990 ### 1990 ### 1990 ### 1990 ### 1990 ### 1990 ### 1990 ### 1990 ### 1990 ### 1990 ### 1990 ### 1990 ### 1990 ### 1990 ### 1990 ### 1990 ### 1990 ### 1990 ### 1990 ### 1990 ### 1990 ### 1990 ### 1990 ### 1990 ### 1990 ### 1990 ### 1990 ### 1990 ### 1990 ### 1990 ### 1990 ### 1990 ### 1990 ### 1990 ### 1990 ### 1990 ### 1990 ### 1990 ### 1990 ### 1990 ### 1990 ### 1990 ### 1990 ### 1990 ### 1990 ### 1990 ### 1990 ### 1990 ### 1990 ### 1990 ### 1990 ### 1990 | ELLAKTOR (CR) | Main Market |
| | ALPHA FINANCE INVESTMENT SERVICES SINGLE MEMBER SA | 18/03/2019 |
| | | |
| | | |
| ### 1996年 (日本の) | | |
| ### ### ### ### ### ### ### ### ### # | | |
| ### 1989 ### 1989 ### 1989 ### 1989 ### 1989 ### 1989 ### 1989 ### 1989 ### 1989 ### 1989 ### 1989 ### 1989 ### 1989 ### 1989 ### 1989 ### 1989 ### 1989 ### 1989 ### 1989 ### 1989 ### 1989 ### 1989 ### 1989 ### 1989 ### 1989 ### 1989 ### 1989 ### 1989 ### 1989 ### 1989 ### 1989 ### 1989 ### 1989 ### 1989 ### 1989 ### 1989 ### 1989 ### 1989 ### 1989 ### 1989 ### 1989 ### 1989 ### 1989 ### 1989 ### 1989 ### 1989 ### 1989 ### 1989 ### 1989 ### 1989 ### 1989 ### 1989 ### 1989 ### 1989 ### 1989 ### 1989 ### 1989 ### 1989 ### 1989 ### 1989 ### 1989 ### 1989 ### 1989 ### 1989 ### 1989 ### 1989 ### 1989 ### 1989 ### 1989 ### 1989 ### 1989 ### 1989 ### 1989 ### 1989 ### 1989 ### 1989 ### 1989 ### 1989 ### 1989 ### 1989 ### 1989 ### 1989 ### 1989 ### 1989 ### 1989 ### 1989 ### 1989 ### 1989 ### 1989 ### 1989 ### 1989 ### 1989 ### 1989 ### 1989 ### 1989 ### 1989 ### 1989 ### 1989 ### 1989 ### 1989 ### 1989 ### 1989 ### 1989 ### 1989 ### 1989 ### 1989 ### 1989 ### 1989 ### 1989 ### 1989 ### 1989 ### 1989 ### 1989 ### 1989 ### 1989 ### 1989 ### 1989 ### 1989 ### 1989 ### 1989 ### 1989 ### 1989 ### 1989 ### 1989 ### 1989 ### 1989 ### 1989 ### 1989 ### 1989 ### 1989 ### 1989 ### 1989 ### 1989 ### 1989 ### 1989 ### 1989 ### 1989 ### 1989 ### 1989 ### 1989 ### 1989 ### 1989 ### 1989 ### 1989 ### 1989 ### 1989 ### 1989 ### 1989 ### 1989 ### 1989 ### 1989 ### 1989 ### 1989 ### 1989 ### 1989 ### 1989 ### 1989 ### 1989 ### 1989 ### 1989 ### 1989 ### 1989 ### 1989 ### 1989 ### 1989 ### 1989 ### 1989 ### 1989 ### 1989 ### 1989 ### 1989 ### 1989 ### 1989 ### 1989 ### 1989 ### 1989 ### 1989 ### 1989 ### 1989 ### 1989 ### 1989 ### 1989 ### 1989 ### 1989 ### 1989 ### 1989 ### 1989 ### 1989 ### 1989 ### 1989 ### 1989 ### 1989 ### 1989 ### 1989 ### 1989 ### 1989 ### 1989 ### 1989 ### 1989 ### 1989 ### 1989 ### 1989 ### 1989 ### 1989 ### 1989 ### 1989 ### 1989 ### 1989 ### 1989 ### 1989 ### 1989 ### 1989 ### 1989 ### 1989 ### 1989 ### 1989 ### 1989 ### 1989 ### 1989 ### 1989 ### 1989 ### 1989 ### 1989 ### 1989 ### 1989 ### 1989 ### 1989 | | |
| APARE PRINCES INVESTIGUES SERVICES SANCE MERSERS AS (1912) BERCAM SCRUMES SERVICES INVESTIGUES MERSERS AS (1912) ALBARS PRINCES INVESTIGUES SANCE MERSERS AS (1912) ALBARS ACCOUNTS AS AS (1912) ALBARS ACCOUNTS AS AS (1912) ALBARS ACCOUNTS AS AS (1912) BERLIADER SCRUMES SANCE MERSERS AS (1912) BERLIADER SCRUMES MERSERS SANCE MERSERS AS (1912) BERLIADER SCRUMES SANCE MERSERS AS (1912 | | |
| ### 15-11-11-11-11-11-11-11-11-11-11-11-11-1 | | |
| | | |
| APPLIED MAY PROVIDE MYST PROVISE SANCE MANDERS AS GREEPOPST TROUBE CURDOR LITTO (100,0001) (100,0001) (100,0001) (100,0001) (100,0001) (100,0001) (100,0001) (100,0001) (100,0001) (100,0001) (100,0001) (100,0001) (100,0001) (100,0001) (100,0001) (100,0001) (100,0001) (100,0001) (100,0001) (100,0001) (100,0001) (100,0001) (100,0001) (100,0001) (100,0001) (100,0001) (100,0001) (100,0001) (100,0001) (100,0001) (100,0001) (100,0001) (100,0001) (100,0001) (100,0001) (100,0001) (100,0001) (100,0001) (100,0001) (100,0001) (100,0001) (100,0001) (100,0001) (100,0001) (100,0001) (100,0001) (100,0001) (100,0001) (100,0001) (100,0001) (100,0001) (100,0001) (100,0001) (100,0001) (100,0001) (100,0001) (100,0001) (100,0001) (100,0001) (100,0001) (100,0001) (100,0001) (100,0001) (100,0001) (100,0001) (100,0001) (100,0001) (100,0001) (100,0001) (100,0001) (100,0001) (100,0001) (100,0001) (100,0001) (100,0001) (100,0001) (100,0001) (100,0001) (100,0001) (100,0001) (100,0001) (100,0001) (100,0001) (100,0001) (100,0001) (100,0001) (100,0001) (100,0001) (100,0001) (100,0001) (100,0001) (100,0001) (100,0001) (100,0001) (100,0001) (100,0001) (100,0001) (100,0001) (100,0001) (100,0001) (100,0001) (100,0001) (100,0001) (100,0001) (100,0001) (100,0001) (100,0001) (100,0001) (100,0001) (100,0001) (100,0001) (100,0001) (100,0001) (100,0001) (100,0001) (100,0001) (100,0001) (100,0001) (100,0001) (100,0001) (100,0001) (100,0001) (100,0001) (100,0001) (100,0001) (100,0001) (100,0001) (100,0001) (100,0001) (100,0001) (100,0001) (100,0001) (100,0001) (100,0001) (100,0001) (100,0001) (100,0001) (100,0001) (100,0001) (100,0001) (100,0001) (100,0001) (100,0001) (100,0001) (100,0001) (100,0001) (100,0001) (100,0001) (100,0001) (100,0001) (100,0001) (100,0001) (100,0001) (100,0001) (100,0001) (100,0001) (100,0001) (100,0001) (100,0001) (100,0001) (100,0001) (100,0001) (100,0001) (100,000 | | |
| EUROPANC TOURIS NON-TIMES TRAIL SOUGH MAYBER SA | EUROBANK HOLDINGS (CR) | Main Market |
| 日前日の | ALPHA FINANCE INVESTMENT SERVICES SINGLE MEMBER SA | 09/01/2006 |
| MELLINE AURINOW SCIUMITES S.A. 2007년 100000000000000000000000000000000000 | EUROBANK EQUITIES INVESTMENT FIRM SINGLE MEMBER SA | 01/06/2012 |
| | GREENPOST TRADING EUROPE LTD | 12/06/2023 |
| Membra Scaumer's Scau | HELLENIC AMERICAN SECURITIES S.A. | 25/07/2014 |
| | LEON DEPOLAS SECURITIES S.A. | 30/11/2018 |
| PRINCE SCURITIES A. (C) | | |
| 변 전 전 마 | | |
| PURPLE NUMBER SACE NOTES INVESTMENT FIRM SWALE MEMBER SACE NOTES AND CONTROLLED MEMBER SACE NOTES AND CONTROLLED MEMBER SACE NOTES AND CONTROLLED MEMBER SACE NUMBER SACE NU | | |
| | | |
| | | |
| Application Controlled Street Controlled | | |
| TURNIS FICURITIS NUTURES NUT | | |
| FURLISH FURLISH SENTISH SINGLE MEMBER SA 10,200 10,200 10,200 10,200 10,200 10,200 10,200 10,200 10,200 10,200 10,200 10,200 10,200 10,200 10,200 10,200 10,200 10,200 10,200 10,200 10,200 10,200 10,200 10,200 10,200 10,200 10,200 10,200 10,200 10,200 10,200 10,200 10,200 10,200 10,200 10,200 10,200 10,200 10,200 10,200 10,200 10,200 10,200 10,200 10,200 10,200 10,200 10,200 10,200 10,200 10,200 10,200 10,200 10,200 10,200 10,200 10,200 10,200 10,200 10,200 10,200 10,200 10,200 10,200 10,200 10,200 10,200 10,200 10,200 10,200 10,200 10,200 10,200 10,200 10,200 10,200 10,200 10,200 10,200 10,200 10,200 10,200 10,200 10,200 10,200 10,200 10,200 10,200 10,200 10,200 10,200 10,200 10,200 10,200 10,200 10,200 10,200 10,200 10,200 10,200 10,200 10,200 10,200 10,200 10,200 10,200 10,200 10,200 10,200 10,200 10,200 10,200 10,200 10,200 10,200 10,200 10,200 10,200 10,200 10,200 10,200 10,200 10,200 10,200 10,200 10,200 10,200 10,200 10,200 10,200 10,200 10,200 10,200 10,200 10,200 10,200 10,200 10,200 10,200 10,200 10,200 10,200 10,200 10,200 10,200 10,200 10,200 10,200 10,200 10,200 10,200 10,200 10,200 10,200 10,200 10,200 10,200 10,200 10,200 10,200 10,200 10,200 10,200 10,200 10,200 10,200 10,200 10,200 10,200 10,200 10,200 10,200 10,200 10,200 10,200 10,200 10,200 10,200 10,200 10,200 10,200 10,200 10,200 10,200 10,200 10,200 10,200 10,200 10,200 10,200 10,200 10,200 10,200 10,200 10,200 10,200 10,200 10,200 10,200 10,200 10,200 10,200 10,200 10,200 10,200 10,200 10,200 10,200 10,200 10,200 10,200 10,200 10,200 10,200 10,200 10,200 10,200 10,200 10,200 10,200 10,200 10,200 1 | | |
| PURPER STATES A | | |
| PAREIR SECURITIES S.A. 00.003.001 00.003.000 00.003.000 00.003.000 00.003.000 00.003.000 00.003.000 00.003.000 00.003.000 00.003.000 00.003.000 00.003.000 00.003.000 00.003.000 00.003.000 00.003.000 00.003.000 00.003.000 00.003.000 00.003.000 00.003.000 00.003.000 00.003.000 00.003.000 00.003.000 00.003.000 00.003.000 00.003.000 00.003.000 00.003.000 00.003.000 00.003.000 00.003.000 00.003.000 00.003.000 00.003.000 00.003.000 00.003.000 00.003.000 00.003.000 00.003.000 00.003.000 00.003.000 00.003.000 00.003.000 00.003.000 00.003.000 00.003.000 00.003.000 00.003.000 00.003.000 00.003.000 00.003.000 00.003.000 00.003.000 00.003.000 00.003.000 00.003.000 00.003.000 00.003.000 00.003.000 00.003.000 00.003.000 00.003.000 00.003.000 00.003.000 00.003.000 00.003.000 00.003.000 00.003.000 00.003.000 00.003.000 00.003.000 00.003.000 00.003.000 00.003.000 00.003.000 00.003.000 00.003.000 00.003.000 00.003.000 00.003.000 00.003.000 00.003.000 00.003.000 00.003.000 00.003.000 00.003.000 00.003.000 00.003.000 00.003.000 00.003.000 00.003.000 00.003.000 00.003.000 00.003.000 00.003.000 00.003.000 00.003.000 00.003.000 00.003.000 00.003.000 00.003.000 00.003.000 00.003.000 00.003.000 00.003.000 00.003.000 00.003.000 00.003.000 00.003.000 00.003.000 00.003.000 00.003.000 00.003.000 00.003.000 00.003.000 00.003.000 00.003.000 00.003.000 00.003.000 00.003.000 00.003.000 00.003.000 00.003.000 00.003.000 00.003.000 00.003.000 00.003.000 00.003.000 00.003.000 00.003.000 00.003.000 00.003.000 00.003.000 00.003.000 00.003.000 00.003.000 00.003.000 00.003.000 00.003.000 00.003.000 00.003.000 00.003.000 00.003.000 00.003.000 00.003.000 00.003.000 00.003.000 00.003.000 00.003.000 00.003.000 00.003.000 00.003.000 00.003.000 00.0 | | |
| GEX ETRIAL (CR) Mis Market BETA SECURITIES SA (98/03/2012) GREARLIS SECURITIES SA (18/05/02) GREARLIS SECURITIES SA (18/05/02) BETA SECURITIES SA (18/05/02) MELLERIO CRANTICANS SECURITIES SA (18/05/02) MELLERIO CRANTICANS SECURITIES SA (18/05/02) MELLERIO CRANTICANS SECURITIES SA (18/05/02) PREALE SECURITIES SA (18/05/02) ALPIAN FRANKE SECURITIES SA (18/05/02) BELLERIO RENORME PROVESTIEMES SERVICE SURGE MEMBER SA (18/05/02) BELLERIO RENORME SECURITIES | | |
| BETA SECURITIES S.A. 08830201 ELBORDAME COUTIES INVESTMENT FIRM SINCLE MEMBER SA 24050201 PIRACUS SECURITIES S.A. 24050201 BETA SECURITIES S.A. 1405001 BETA SECURITIES S.A. 24010016 HELLENCE SECURITIES S.A. 00090204 ALPHA FINANCE INVESTMENT SERVICES SINGLE MEMBER SA 00090204 ALPHA FINANCE INVESTMENT SERVICES SINGLE MEMBER SA 00171/10223 BELLENCE AMERICAN SECURITIES S.A. 00171/10223 BELLENCE AMERICAN SECURITIES S.A. 14090201 BURGUISTES SECURITIES S.A. 00171/10223 BURGUISTES SECURITIES S.A. 00171/10223 BURGUISTES SECURITIES S.A. 001700201 BURGUISTES SECURITIES S.A. 001700201 BURGUISTES SECURITIES S.A. 001700201 BURGUISTES SECURITIES S.A. 000000000000000000000000000000000000 | | |
| PIRALUS SCURITIES S.A. (PK) | | 08/03/2021 |
| GR SARAMIS S.A. (CR) 1.486508 BETA SCURITIES S.A 1.496508 EURDOBANK EQUITIES INVESTMENT FIRM SINGLE MEMBER SA 201000 PUREAUS SCURITIES S.A 0.00000 HELLENCE CARDRESSES 0.00000 HELLENDE CARDRESSES SCURITIES S.A 0.00000 PIRALED SCURITIES S.A 0.000000 PIRALED SCURITIES S.A 0.000000 PIRALED SCURITIES S.A 0.001000 PIRALED SCURITIES S.A 0.000000 PIRALED SCURITIES S.A 0.000000 PIRALED SCURITIES S.A 0.000000 BELLENC MERCH (CR) 0.000000 BELLENCE MERCH INSTEME FIRM SINGLE MEMBER SA 0.000000 PIRALED SCURITIES S.A 0 | EUROBANK EQUITIES INVESTMENT FIRM SINGLE MEMBER SA | 24/05/2021 |
| BETA SECURITIES SA | PIRAEUS SECURITIES S. A. | 29/08/2019 |
| EUROBANK EQUITES SIVESTMENT FIRM SINGLE MEMBER SA 2400206 MELENIC EKCHANGES-AS.E. (CR) Min Market HELLENIC KANDERCAN SECURITIES S.A. 01007004 NATIONAL SECURITIES SINGLE MEMBER SA 01007004 PIELLENIC EXPRITIES SINGLE MEMBER SA 01017000 PIELLEN CANDER SECURITIES S.A. 0110200 ALPHA FRANKE INVESTMENT SERVICES SINGLE MEMBER SA 0111203 EUROBANK EQUITIES INVESTMENT FIRM SINGLE MEMBER SA 0110200 EUROBANK EQUITIES SA 0100200 PIRACLE SECURITIES SA 0100200 PERAS SECURITIES SA 0100200 PIRACLE SECURITIES SA 0100200 PIRACLE SECURITIES SA 0100200 <td>GR. SARANTIS S.A. (CR)</td> <td>Main Market</td> | GR. SARANTIS S.A. (CR) | Main Market |
| PIRABUS SECURITIES S.A RELLENCE XCHANKES A.S E.CR) RELLENCE AMERICAN SECURITIES S.A ALICHINE AMERICAN SECURITIES S.A EUROBANK COUTIES INVESTIMENT FIRM SINGLE MEMBER SA BLEURO AMERICAN SECURITIES S.A BLEURO | BETA SECURITIES S.A. | 14/05/2012 |
| HELENIC AMERICAN SECURITES SA. 1019/2014 1019/2014 1019/2014 1019/2014 1019/2014 1019/2014 1019/2014 1019/2014 1019/2014 1019/2014 1019/2014 1019/2014 1019/2014 1019/2014 1019/2014 1019/2014 1019/2014 1019/2014 1019/2014 1019/2014 1019/2014 1019/2014 1019/2014 1019/2014 1019/2014 1019/2014 1019/2014 1019/2014 1019/2014 1019/2014 1019/2014 1019/2014 1019/2014 1019/2014 1019/2014 1019/2014 1019/2014 1019/2014 1019/2014 1019/2014 1019/2014 1019/2014 1019/2014 1019/2014 1019/2014 1019/2014 1019/2014 1019/2014 1019/2014 1019/2014 1019/2014 1019/2014 1019/2014 1019/2014 1019/2014 1019/2014 1019/2014 1019/2014 1019/2014 1019/2014 1019/2014 1019/2014 1019/2014 1019/2014 1019/2014 1019/2014 1019/2014 1019/2014 1019/2014 1019/2014 1019/2014 1019/2014 1019/2014 1019/2014 1019/2014 1019/2014 1019/2014 1019/2014 1019/2014 1019/2014 1019/2014 1019/2014 1019/2014 1019/2014 1019/2014 1019/2014 1019/2014 1019/2014 1019/2014 1019/2014 1019/2014 1019/2014 1019/2014 1019/2014 1019/2014 1019/2014 1019/2014 1019/2014 1019/2014 1019/2014 1019/2014 1019/2014 1019/2014 1019/2014 1019/2014 1019/2014 1019/2014 1019/2014 1019/2014 1019/2014 1019/2014 1019/2014 1019/2014 1019/2014 1019/2014 1019/2014 1019/2014 1019/2014 1019/2014 1019/2014 1019/2014 1019/2014 1019/2014 1019/2014 1019/2014 1019/2014 1019/2014 1019/2014 1019/2014 1019/2014 1019/2014 1019/2014 1019/2014 1019/2014 1019/2014 1019/2014 1019/2014 1019/2014 1019/2014 1019/2014 1019/2014 1019/2014 1019/2014 1019/2014 1019/2014 1019/2014 1019/2014 1019/2014 1019/2014 1019/2014 1019/2014 1019/2014 1019/2014 1019/2014 1019/2014 1019/2014 1019/2014 1019/2014 1019/2014 1019/2014 1019/2014 1019/2014 1019/2014 1019/2014 1019/2014 1019/2014 1019/2014 1019/20 | EUROBANK EQUITIES INVESTMENT FIRM SINGLE MEMBER SA | 24/10/2016 |
| HELLENIC AMERICAN SECURITIES S.A. ANTONAL SECURITIES S.A. ANTONAL SECURITIES S.A. ANTONAL SECURITIES S.A. HELLENIQ ENERGY (CR) ALPHA FINANCE INVESTMENT SERVICES SINGLE MEMBER SA EUROBANK EQUITIES SINGLE MEMBER SA EUROBANK | | |
| NATIONAL SECURITIES SINGLE MEMBER SA 0007001 PIRREUS SECURITIES S. A. 04052015 ALPHA FINANCE INVESTMENT SERVICES SINGLE MEMBER SA 0711/2023 EUROBANK EQUITIES NVESTMENT FIRM SINGLE MEMBER SA 0711/2023 HELLEIND ERNERS SA 1071/2023 HELLEIN DERNEYSTMENT FIRM SINGLE MEMBER SA 1070/2021 HELLEIN DERNEYSTMENT FIRM SINGLE MEMBER SA 1070/2021 HELLEIN DERNEYSTMENT FIRM SINGLE MEMBER SA 700/2021 PIRREUS SECURITIES SA. 700/2021 BELLEIN DERNEYSTMENT FIRM SINGLE MEMBER SA 700/2021 PIRREUS SECURITIES SA. 700/2021 PIRREUS SECURITIES SA. 300/2021 PIRREUS SECURITIES SA. 500/2021 PIRREUS SECURITIES SA. 500/2022 PARIELAKIS SCURITIES SA. 500/2022 PARIELAKIS SECURITIES SA. 500/2022 PARIELAKIS SECURITIES SA. 600/2022 | . , | |
| PIRAEUS SECURITIES S. A. Modes Almain Annual Controller NUCCONTROLLER AND A MINITARY A | | |
| HELLENIO ENERGY (PS) A PLAPE FINANCE INVESTMENT SERVICES SINCEL MEMBER SA EUROBANK EQUITIES INVESTMENT FIRM SINGLE MEMBER SA HELLENIO AMERICAN SECURITIES S.A. IDEAL HOLDINOS (CR) EUROBANK EQUITIES INVESTMENT FIRM SINGLE MEMBER SA EUROBANK EQUITIES INVESTMENT FIRM SINGLE MEMBER SA PIRAEUS SECURITIES S.A. IDEAL HOLDINOS (CR) EUROBANK EQUITIES INVESTMENT FIRM SINGLE MEMBER SA PIRAEUS SECURITIES S.A. INTERCIPE GELICRO PIRAEUS SECURITIES S.A. INTERLIFE GELICRO PIRAEUS SECURITIES S.A. INTERLIFE GELICRO PIRAEUS SECURITIES S.A. INTERLIFE GELICRO PANTELAKIS SECURITIES S | | |
| ALPHA FINANCE INVESTMENT SERVICES SINGLE MEMBER SA EUROBANK EQUITIES INVESTMENT FIRM SINGLE MEMBER SA HELLENC AKBERICAN SECURITIES S.A. 10764021 IDEAL HOLDINGS (CR) EUROBANK EQUITIES INVESTMENT FIRM SINGLE MEMBER SA PIRAEUS SECURITIES S.A. 10766021 INTERCONTINENTAL (CR) LEON DEPOLAS SECURITIES S.A. 1036021 INTERLIFE G.L.(CR) PIRAEUS SECURITIES S.A. 1036021 INTERLIFE G.L.(CR) PIRAEUS SECURITIES S.A. 1016021 INTERLIFE G.L.(CR) PANTELAKIS SECURITIES S.A. 10160221 INTERLIFE G.L.(CR) PANTELAK | | |
| EUROBANK EQUITIES INVESTMENT FIRM SINGLE MEMBER SA 01/11/203 HELLENIC AMERICAN SECURTIES S.A. 1409/2015 DIEAL HOLDINGS (R) MAIN MARKE EUROBANK EQUITIES INVESTMENT FIRM SINGLE MEMBER SA 07/06/201 PIRAEUS SECURTIES S.A. 07/06/201 INTERCONTIBERS IN LEON DEPOLAS SECURTIES S.A. 03/00/201 INTERLE G.C.I.(CR) MAIN MARKE PIRAEUS SECURTIES S.A. 03/00/201 INTERLE G.C.I.(CR) MAIN MARKE PIRAEUS SECURTIES S.A. 05/07/201 PIRAEUS SECURTIES S.A. 05/07/201 PIRAEUS SECURTIES S.A. 05/07/201 PANTELAKIS SECURTIES S.A. 05/07/201 PANTELAKIS SECURTIES S.A. 05/07/201 PANTELAKIS SECURTIES S.A. 05/07/201 PANTELAKIS SECURTIES S.A. 04/10/201 PANTELAKIS SECURTIES S.A. 04/10/201 PANTELAKIS SECURTIES S.A. 04/10/201 PANTELAKIS SECURTIES S.A. 04/10/201 PETA SECURTIES S.A. 04/10/201 PETA SECURTIES S.A. 04/10/201 PETA SECURITIES S.A. 04/10/201 PETA SECURITIES S.A. | | |
| HELLENIC AMERICAN SECURITIES S.A. 2003/07 DICAL PLUDINGS (CR) | | |
| PIRAEUS SECURITIES S.A. 2003/2017 IDEA_HOLDINGS (CR) Main Marked EVENDBANK EQUITIES INVESTMENT FIRM SINGLE MEMBER SA 70/06/2012 PIRAEUS SECURITIES S.A. 70/06/2012 INTERCONTINENTAL (CR) Main Marked LEON DEPOLAS SECURITIES S.A. 30/06/201 PIRAEUS SECURITIES S.A. 20/10/204 PIRAEUS SECURITIES N.A. 20/10/204 PIRAEUS SECURITIES S.A. 30/07/201 PANTELAKIS SECURITIES N.WESTMENT FIRM SINGLE MEMBER SA 50/10/201 PANTELAKIS SECURITIES S.A. 01/07/201 PANTELAKIS SECURITIES S.A. 01/07/201 PANTELAKIS SECURITIES S.A. 01/07/202 PANTELAKIS SECURITIES S.A. 01/07/202 PANTELAKIS SECURITIES S.A. 01/07/202 BETA SECURITIES S.A. 01/07/202 <td></td> <td></td> | | |
| DIEAL HOLDINGS (CR) EUROBANK EQUITIES INVESTMENT FIRM SINGLE MEMBER SA PIRAEUS SECURITIES S. A. O706/2021 O7 | | |
| PIRAEUS SECURITIES S. A. Main Market LEON DEPOLAS SECURITIES S.A. 306/2019 PIREFUNDANCE SECURITIES S. A. 201/10204 EUROBANK EQUITIES INVESTMENT FIRM SINGLE MEMBER SA PANTELAKIS SECURITIES S. A. 95/07/2021 BYRAKAT (CR) Main Market PARTELAKIS SECURITIES S.A. 05/07/2021 BETA SECURITIES S.A. 01/07/2021 PARTELAKIS SECURITIES S.A. 01/07/2021 PARTELAKIS SECURITIES S.A. 01/07/2021 BETA SECURITIES S.A. 01/07/2021 GERENPOST TRADING EUROPE LTD 12/06/2023 MERT SECURITIES S.A. 06/11/2017 PIRAEUS S.C. 06/11/201 | | |
| INTERCONTINENTAL (CR) Main Market LEON DEPOLAS SECURITIES S.A. 03/06/2019 INTERLIFE G.C.I,(CR) Main Market PRIRETUS SECURITIES S.A. 22/01/202 INTERWOOD-XYLEMPORIA (CR) Main Market EUROBANK EQUITIES INVESTMENT FIRM SINGLE MEMBER SA 05/07/202 PARTELAKIS SECURITIES S.A. 01/07/202 PANTELAKIS SECURITIES S.A. 01/01/202 PANTELAKIS SECURITIES S.A. 01/01/202 PANTELAKIS SECURITIES S.A. 01/01/202 PANTELAKIS SECURITIES S.A. 01/02/202 EUROBANK EQUITIES INVESTMENT FIRM SINGLE MEMBER SA 01/02/202 EUROBANK EQUITIES INVESTMENT FIRM SINGLE MEMBER SA 01/02/202 GREENPOST TRADING EUROPE LTD 12/06/202 MERT SECURITIES S.A. 06/11/2017 PIRAEUS SECURITIES S.A. 06/03/2017 PIRAEUS SECURITIES S.A. 06/03/2017 | | |
| LEON DEPOLAS SECURITIES S.A. INTERLIFE G.C.I.(CR) PIRAEUS SECURITIES S. A. INTERWOOD-XYLEMPORIA (CR) EUROBANK EQUITIES INVESTMENT FIRM SINGLE MEMBER SA PANTELAKIS SECURITIES S.A. INTERAKAT (CR) BETA SECURITIES S.A. | PIRAEUS SECURITIES S. A. | 07/06/2021 |
| INTERLIFE G.C.I.(CR) PIRAEUS SECURITIES S.A. INTERWOOD-XYLEMPORIA (CR) EUROBANK EQUITIES INVESTMENT FIRM SINGLE MEMBER SA PANTELAKIS SECURITIES S.A. INTRAKAT (CR) BETA SECURITIES S.A. PANTELAKIS SECURITIES S.A. PINAEUS SECURITIES S.A. MAIN MARKET | INTERCONTINENTAL (CR) | Main Market |
| PIRAEUS SECURITIES S. A. INTERWOOD-XYLEMPORIA (CR) EUROBANK EQUITIES INVESTMENT FIRM SINGLE MEMBER SA PANTELAKIS SECURITIES S.A. INTRAKAT (CR) BETA SECURITIES S.A. PANTELAKIS SECURITIES S.A. BETA | LEON DEPOLAS SECURITIES S.A. | 03/06/2019 |
| INTERWOOD-XYLEMPORIA (CR) EUROBANK EQUITIES INVESTMENT FIRM SINGLE MEMBER SA PANTELAKIS SECURITIES S.A. INTRAKAT (CR) BETA SECURITIES S.A. PANTELAKIS SECURITIES S.A. BETA | | |
| EUROBANK EQUITIES INVESTMENT FIRM SINGLE MEMBER SA PANTELAKIS SECURITIES S.A. INTRAKAT (CR) BETA SECURITIES S.A. PANTELAKIS SECURITIES S.A. PANTELAKIS SECURITIES S.A. DI/10/2021 JUMBO SA (CR) BETA SECURITIES S.A. DI/02/2021 EUROBANK EQUITIES INVESTMENT FIRM SINGLE MEMBER SA GREENPOST TRADING EUROPE LTD MERIT SECURITIES S.A. PIRAEUS SECURITIES S.A. KLOUKINAS - LAPPAS SA (CR) MEIN MARKET Main Market | | |
| PANTELAKIS SECURITIES S.A. BETA SECURITIES S.A. PANTELAKIS SECURITIES S.A. DIVIDUOS SA (CR) BETA SECURITIES S.A. B | | |
| INTRAKAT (CR) Main Market BETA SECURITIES S.A. 04/10/2021 PANTELAKIS SECURITIES S.A. 10/10/2022 JUMBO SA (CR) Main Market BETA SECURITIES S.A. 01/02/2021 EUROBANK EQUITIES INVESTMENT FIRM SINGLE MEMBER SA 25/05/2020 GREENPOST TRADING EUROPE LTD 12/06/2023 MERIT SECURITIES S.A. 06/11/2017 PIRAEUS SECURITIES S. A. 06/03/2017 KLOUKINAS - LAPPAS SA (CR) Main Market | | |
| BETA SECURITIES S.A. 04/10/2021 PANTELAKIS SECURITIES S.A. 10/10/2022 JUMBO SA (CR) Main Market BETA SECURITIES S.A. 01/02/2021 EUROBANK EQUITIES INVESTMENT FIRM SINGLE MEMBER SA 25/05/2020 GREENPOST TRADING EUROPE LTD 12/06/2023 MERIT SECURITIES S.A. 06/11/2017 PIRAEUS SECURITIES S. A. 06/03/2017 KLOUKINAS - LAPPAS SA (CR) Main Market | | |
| PANTELAKIS SECURITIES S.A. JUMBO SA (CR) BETA SECURITIES S.A. EUROBANK EQUITIES INVESTMENT FIRM SINGLE MEMBER SA GREENPOST TRADING EUROPE LTD MERIT SECURITIES S.A. PIRAEUS SECURITIES S. A. KLOUKINAS - LAPPAS SA (CR) 10/10/2022 Main Market | | |
| JUMBO SA (CR) Main Market BETA SECURITIES S.A. 01/02/2021 EUROBANK EQUITIES INVESTMENT FIRM SINGLE MEMBER SA 25/05/2020 GREENPOST TRADING EUROPE LTD 12/06/2023 MERIT SECURITIES S.A. 06/11/2017 PIRAEUS SECURITIES S. A. 06/03/2017 KLOUKINAS - LAPPAS SA (CR) Main Market | | |
| BETA SECURITIES S.A. 01/02/2021 EUROBANK EQUITIES INVESTMENT FIRM SINGLE MEMBER SA 25/05/2020 GREENPOST TRADING EUROPE LTD 12/06/2023 MERIT SECURITIES S.A 06/11/2017 PIRAEUS SECURITIES S. A. 06/03/2017 KLOUKINAS - LAPPAS SA (CR) Main Market | | |
| EUROBANK EQUITIES INVESTMENT FIRM SINGLE MEMBER SA GREENPOST TRADING EUROPE LTD MERIT SECURITIES S.A PIRAEUS SECURITIES S. A. KLOUKINAS - LAPPAS SA (CR) 25/05/2020 12/06/2023 06/11/2017 06/03/2017 Main Market | | |
| GREENPOST TRADING EUROPE LTD MERIT SECURITIES S.A PIRAEUS SECURITIES S. A. KLOUKINAS - LAPPAS SA (CR) 12/06/2023 06/11/2017 06/03/2017 Main Market | | |
| MERIT SECURITIES S.A PIRAEUS SECURITIES S. A. KLOUKINAS - LAPPAS SA (CR) Main Market | | |
| PIRAEUS SECURITIES S. A. KLOUKINAS - LAPPAS SA (CR) Main Market | | |
| KLOUKINAS - LAPPAS SA (CR) Main Market | | |
| | | |
| | | 02/01/2023 |
| | | |

| Market Maker | Stock Category Start Market Making |
|----------------------------------------------------|---------------------------------------|
| | • |
| RI-KRI S.A. (CR) | Main Market |
| EUROBANK EQUITIES INVESTMENT FIRM SINGLE MEMBER SA | 07/05/2018 |
| PIRAEUS SECURITIES S. A. | 11/12/2023 |
| AMDA DEVELOPMENT SA (CR) | Main Market |
| EUROBANK EQUITIES INVESTMENT FIRM SINGLE MEMBER SA | 08/12/2014 |
| PANTELAKIS SECURITIES S.A. | 06/11/2017 |
| PIRAEUS SECURITIES S. A. | 29/06/2017 |
| AMPSA HOTEL SA (CR) | Main Market |
| LEON DEPOLAS SECURITIES S.A. | 16/01/2017 |
| IOTODYNAMICS S.A. (CR) | Main Market |
| OPTIMA BANK S.A. | 25/08/2023 |
| OTOR OIL (CR) | Main Market |
| BETA SECURITIES S.A. | 08/03/2021 |
| EUROBANK EQUITIES INVESTMENT FIRM SINGLE MEMBER SA | 22/10/2006 |
| GREENPOST TRADING EUROPE LTD | 12/06/2023 |
| LEON DEPOLAS SECURITIES S.A. | 01/04/2019 |
| MERIT SECURITIES S.A | 25/02/2019 |
| NATIONAL SECURITIES SINGLE MEMBER SA | 02/01/1900 |
| PIRAEUS SECURITIES S. A. | 04/05/2015 |
| IPLE KEDROS (CR) | Main Market |
| OPTIMA BANK S.A. | 08/11/2023 |
| OPTIMA BANK S.A. | 16/10/2023 |
| IYTILINEOS (CR) | Main Market |
| ALPHA FINANCE INVESTMENT SERVICES SINGLE MEMBER SA | 15/04/2019 |
| BETA SECURITIES S.A. | 11/04/2022 |
| EUROBANK EQUITIES INVESTMENT FIRM SINGLE MEMBER SA | 20/09/2017 |
| GREENPOST TRADING EUROPE LTD | 12/06/2023 |
| MERIT SECURITIES S.A | 25/02/2019 |
| NATIONAL SECURITIES SINGLE MEMBER SA | 02/01/1900 |
| PIRAEUS SECURITIES S. A. | 04/05/2015 |
| IAFPAKTOS TEXTILE (CR) | Main Market |
| OPTIMA BANK S.A. | 29/01/2024 |
| IATIONAL BANK (CR) | Main Market |
| ALPHA FINANCE INVESTMENT SERVICES SINGLE MEMBER SA | 09/01/2006 |
| EUROBANK EQUITIES INVESTMENT FIRM SINGLE MEMBER SA | 22/10/2006 |
| | |
| GREENPOST TRADING EUROPE LTD | 12/06/2023 |
| HELLENIC AMERICAN SECURITIES S.A. | 25/07/2014 |
| LEON DEPOLAS SECURITIES S.A. | 20/05/2015 |
| MERIT SECURITIES S.A | 03/09/2012 |
| NATIONAL SECURITIES SINGLE MEMBER SA | 02/01/1900 |
| PIRAEUS SECURITIES S. A. | 08/09/2008 |
| PAP (CR) | Main Market |
| ALPHA FINANCE INVESTMENT SERVICES SINGLE MEMBER SA | 09/01/2006 |
| EUROBANK EQUITIES INVESTMENT FIRM SINGLE MEMBER SA | 22/10/2006 |
| GREENPOST TRADING EUROPE LTD | 12/06/2023 |
| HELLENIC AMERICAN SECURITIES S.A. | 25/07/2014 |
| MERIT SECURITIES S.A | 20/03/2017 |
| NATIONAL SECURITIES SINGLE MEMBER SA | 02/01/1900 |
| PIRAEUS SECURITIES S. A. | 04/05/2015 |
| PTIMA BANK (CR) | Main Market |
| ALPHA FINANCE INVESTMENT SERVICES SINGLE MEMBER SA | 12/12/2023 |
| EUROBANK EQUITIES INVESTMENT FIRM SINGLE MEMBER SA | 11/12/2023 |
| OPTIMA BANK S.A. | 06/11/2023 |
| RILINA PROPERTIES REIC (CR) | Main Market |
| EUROBANK EQUITIES INVESTMENT FIRM SINGLE MEMBER SA | 11/12/2023 |
| LEON DEPOLAS SECURITIES S.A. | 11/12/2023 |
| TE (CR) | Main Market |
| ALPHA FINANCE INVESTMENT SERVICES SINGLE MEMBER SA | 09/01/2006 |
| EUROBANK EQUITIES INVESTMENT FIRM SINGLE MEMBER SA | 22/10/2006 |
| GREENPOST TRADING EUROPE LTD | 12/06/2023 |
| HELLENIC AMERICAN SECURITIES S.A. | 25/07/2014 |
| LEON DEPOLAS SECURITIES S.A. | 20/04/2015 |
| MERIT SECURITIES S.A | 20/03/2017 |
| NATIONAL SECURITIES SINGLE MEMBER SA | |
| | 02/01/1900 |
| PIRAEUS SECURITIES S. A. | 08/09/2008 |
| P.P.A. S.A. (CR) | Main Market |

| List of Stocks under Market Making operations | |
|-------------------------------------------------------------------------------------------------------|---------------------------|
| Securities | Stock Category |
| Market Maker | Start Market Making |
| PAPOUTSANIS (CR) | Main Market |
| ALPHA FINANCE INVESTMENT SERVICES SINGLE MEMBER SA | 19/11/2018 |
| BETA SECURITIES S.A. | 25/11/2013 |
| PETROPOULOS PETROS (CR) | Main Market |
| EUROBANK EQUITIES INVESTMENT FIRM SINGLE MEMBER SA PANTELAKIS SECURITIES S.A. | 01/04/2019 16/03/2020 |
| PINICIANS SECURITIES S.A. PIRAEUS FINANCIAL HOLD (CR) | Main Market |
| ALPHA FINANCE INVESTMENT SERVICES SINGLE MEMBER SA | 15/04/2019 |
| EUROBANK EQUITIES INVESTMENT FIRM SINGLE MEMBER SA | 22/10/2006 |
| EUROXX SECURITIES S.A. | 15/02/2016 |
| GREENPOST TRADING EUROPE LTD | 12/06/2023 |
| HELLENIC AMERICAN SECURITIES S.A. | 25/07/2014 |
| LEON DEPOLAS SECURITIES S.A. | 30/11/2018 |
| MERIT SECURITIES S.A | 16/09/2013 |
| NATIONAL SECURITIES SINGLE MEMBER SA | 02/01/1900 |
| PIRAEUS SECURITIES S. A. | 16/02/2009 |
| PPC (CR) | Main Market |
| ALPHA FINANCE INVESTMENT SERVICES SINGLE MEMBER SA | 09/01/2006 |
| BETA SECURITIES S.A. | 01/02/2021 |
| EUROBANK EQUITIES INVESTMENT FIRM SINGLE MEMBER SA | 22/10/2006 |
| GREENPOST TRADING EUROPE LTD HELLENIC AMERICAN SECURITIES S.A. | 12/06/2023 01/09/2014 |
| MERIT SECURITIES S.A. | 06/11/2017 |
| NATIONAL SECURITIES SINGLE MEMBER SA | 02/01/1900 |
| PIRAEUS SECURITIES S. A. | 28/09/2009 |
| PREMIA (CR) | Main Market |
| BETA SECURITIES S.A. | 01/06/2021 |
| LEON DEPOLAS SECURITIES S.A. | 05/12/2022 |
| PANTELAKIS SECURITIES S.A. | 23/12/2021 |
| PROFILE SA (CR) | Main Market |
| OPTIMA BANK S.A. | 03/04/2023 |
| PANTELAKIS SECURITIES S.A. | 01/07/2019 |
| QUALITY & RELIABILITY SA (CR) | Main Market |
| OPTIMA BANK S.A. | 03/01/2023 |
| QUEST HOLDINGS (CR) | Main Market |
| BETA SECURITIES S.A. | 26/03/2018 |
| EUROBANK EQUITIES INVESTMENT FIRM SINGLE MEMBER SA | 28/01/2019 |
| REVOIL (CR) | Main Market |
| BETA SECURITIES S.A. OPTIMA BANK S.A. | 26/06/2023 15/04/2024 |
| SIDMA STEEL (CR) | Main Market |
| OPTIMA BANK S.A. | 25/05/2023 |
| SPACE HELLAS SA (CR) | Main Market |
| MERIT SECURITIES S.A | 09/12/2022 |
| TECHNICAL OLYMPIC SA (CR) | Main Market |
| OPTIMA BANK S.A. | 05/07/2023 |
| TERNA ENERGY (CR) | Main Market |
| EUROBANK EQUITIES INVESTMENT FIRM SINGLE MEMBER SA | 24/05/2021 |
| PIRAEUS SECURITIES S. A. | 09/12/2019 |
| THRACE PLASTICS SA (CR) | Main Market |
| ALPHA FINANCE INVESTMENT SERVICES SINGLE MEMBER SA | 26/03/2018 |
| LEON DEPOLAS SECURITIES S.A. | 28/03/2024 |
| PIRAEUS SECURITIES S. A. | 02/04/2024 |
| TITAN CEMENT (CB) | Main Market |
| BETA SECURITIES S.A. | 01/02/2021 |
| EUROBANK EQUITIES INVESTMENT FIRM SINGLE MEMBER SA | 06/11/2019 |
| PIRAEUS SECURITIES S. A. TRADE ESTATES REIC (CR) | 18/01/2021 Main Market |
| EUROBANK EQUITIES INVESTMENT FIRM SINGLE MEMBER SA | 08/11/2023 |
| EUROBANK EQUITIES INVESTMENT FIRM SINGLE MEMBER SA EUROBANK EQUITIES INVESTMENT FIRM SINGLE MEMBER SA | 10/11/2023 |
| PANTELAKIS SECURITIES S.A. | 08/11/2023 |
| PANTELAKIS SECURITIES S.A. | 10/11/2023 |
| TZIRAKIAN PROFIL (CR) | Main Market |
| LEON DEPOLAS SECURITIES S.A. | 19/07/2021 |
| VIOHALCO SA/NV (CB) | Main Market |
| ALPHA FINANCE INVESTMENT SERVICES SINGLE MEMBER SA | 11/03/2008 |
| EUROBANK EQUITIES INVESTMENT FIRM SINGLE MEMBER SA | 04/03/2014 |
| MERIT SECURITIES S.A | 17/03/2014 |
| | |

Section 7: Index Futures Friday, 24 May, 2024

| | Underlyin | ng Asset | | | | | | | | | | Derivatives Market | | | | | |
|-----------|-------------|-----------------|--------|----------------|------------|-----------|-----------|------------|---------------|----------|----------|--------------------|-----------|----------|--------|--------|----------------------------------------------------|
| Price max | Price min (| Closing price c | hange | Delivery Month | Open price | Price max | Price min | Last price | Closing price | Last Bid | Last Ask | Fixing price* | Life high | Life low | Trades | Volume | Open Interest |
| TSE/Ath | nex Large | Сар | | | | | | | | | | | | | | | (Trade Unit: 1 Index Point x 2€, Cash Settlement) |
| 3,592.72 | 3,560.43 | 3,581.13 - | -0.24% | June 2024 | 3,575.50 | 3,594.00 | 3,558.25 | 3,593.00 | 3,593.00 | | | | 3,669.75 | | 164 | 595 | 3,884 |
| | | | | July 2024 | 3,533.00 | 3,533.00 | 3,533.00 | 3,533.00 | 3,533.00 | | | | 3,624.50 | | 1 | 1 | 141 |
| | | | | August 2024 | | | | | 3,606.75 | | | | | | | | |
| | | | | September 2024 | | | | | 3,613.75 | | | | | | | | |
| | | | | December 2024 | | | | | 3,631.75 | | | | | | | | |
| | | | | March 2025 | | | | | 3,650.00 | | | | | | | | |
| TSE/Ath | nex Banks | S | | | | | | | | | | | | | | | (Trade Unit: 1 Index Point x 15€, Cash Settlement) |
| 1,310.16 | 1,289.06 | 1,304.46 | -0.15% | June 2024 | 1,300.00 | 1,311.00 | 1,295.75 | 1,311.00 | 1,311.00 | | | | 1,345.50 | | 5 | 53 | 884 |
| | | | | September 2024 | | | | | 1,315.25 | | | | | | | | |
| | | | | December 2024 | | | | | 1,321.75 | | | | | | | | |
| | | | | March 2025 | | | | | 1,328.50 | | | | | | | | |
| MSCI GR | EECE RE | BASED | | | | | | | | | | | | | | | (Trade Unit: 1 Index Point x 2€, Cash Settlement) |
| 5,689.79 | 5,626.19 | 5,663.70 - | -0.27% | June 2024 | | | | | 5,655.50 | | | | 5,705.00 | | | | 13 |
| | | | | July 2024 | | | | | 5,592.75 | | | | 5,636.00 | | | | |
| | | | | August 2024 | | | | | 5,706.00 | | | | | | | | |
| | | | | September 2024 | | | | | 5,717.00 | | | | | | | | |
| | | | | October 2024 | | | | | 5,725.75 | | | | | | | | |
| | | | | November 2024 | | | | | 5,734.75 | | | | | | | | |
| | | | | December 2024 | | | | | 5,745.75 | | | | | | | | |
| | | | | March 2025 | | | | | 5,774.50 | | | | | | | | · |

Derivatives notes

Fixing prices and final open positions can be retrieved from the following path http://www.helex.gr/el/web/guest/statistics-end-of-day-derivatives

| | | | | | atives Market | Derivat | | | | | | | | | g Asset | Jnderlyin | , |
|----------------------------------------------|--------|--------|-------|---------------|---------------|----------|----------|-----------|---------------|--------------|------------|--------------|----------------|---------|--------------|-------------|-----------|
| Open Interest | Volume | Trades | e low | Life high Lif | Fixing price* | Last Ask | Last Bid | ing price | st price Clos | rice min Las | rice max P | Open price P | Delivery Month | change | losing price | Price min (| Price max |
| (Contract Size: 100 Securities, Physical Del | | | | | | | | | | | | | | A. (CR) | DING S.A | TO) HOL | ADMIE (II |
| 27,207 | 304 | 30 | | 2.44 | | | | 2.24 | 2.24 | 2.24 | 2.27 | 2.26 | June 2024 | -0.66% | 2.26 | 2.225 | 2.26 |
| 760 | 260 | 2 | | 2.39 | | | | 2.25 | 2.25 | 2.24 | 2.25 | 2.24 | September 2024 | | | | |
| | | | | | | | | 2.30 | | | | | December 2024 | | | | |
| | | | | | | | | 2.31 | | | | | March 2025 | | | | |
| (Contract Size: 100 Securities, Physical Del | | | | | | | | | | | | | | | (CR) | AIRLINES | AEGEAN |
| 4,192 | 83 | 19 | | 12.79 | | | | 12.45 | 12.45 | 12.28 | 12.45 | 12.34 | June 2024 | -0.56% | 12.36 | 12.15 | 12.4 |
| | | | | | | | | 12.51 | | | | | September 2024 | | | | |
| | | | | | | | | 12.58 | | | | | December 2024 | | | | |
| | | | | | | | | 12.64 | | | | | March 2025 | | | | |
| (Contract Size: 100 Securities, Physical Del | | | | | | | | | | | | | | :R) | HOLD (C | ERVICES | alpha s |
| 171,503 | 8,723 | 175 | | 1.82 | | | | 1.70 | 1.70 | 1.69 | 1.71 | 1.70 | June 2024 | -0.67% | 1.7 | 1.678 | 1.702 |
| 4,263 | 1,200 | 9 | | 1.79 | | | | 1.71 | 1.71 | 1.70 | 1.73 | 1.88 | September 2024 | | | | |
| | | | | | | | | 1.73 | | | | | December 2024 | | | | |
| | | | | | | | | 1.74 | | | | | March 2025 | | | | |
| (Contract Size: 100 Securities, Physical Del | | | | | | | | | | | | | | ₹) | PORT (CF | NTL AIRI | ATHENS |
| 1,237 | 5 | 1 | | 8.65 | | | | 8.30 | 8.30 | 8.30 | 8.30 | 8.30 | June 2024 | -1.06% | 8.224 | 8.212 | 8.378 |
| | | | | | | | | 8.37 | | | | | September 2024 | | | | |
| | | | | | | | | 8.41 | | | | | December 2024 | | | | |
| | | | | | | | | 8.45 | | | | | March 2025 | | | | |
| (Contract Size: 100 Securities, Physical Del | | | | | | | | | | | | | | | (CR) | LAS SA | AUTOHE |
| 207 | 2 | 2 | | 13.67 | | | | 12.16 | 12.16 | 12.09 | 12.16 | 12.09 | June 2024 | 2.50% | 12.3 | 11.94 | 12.32 |
| | - | | | | | | | 12.08 | | | | | September 2024 | | | | |
| | | | | | | | | 12.14 | | | | | December 2024 | | | | |
| | | | | | | | | 12.20 | | | | | March 2025 | | | | |
| (Contract Size: 100 Securities, Physical Del | | | | | | | | | | | | | | | | (CR) | AVAX S.A |
| 965 | 14 | 4 | | 1.72 | | | | 1.57 | 1.57 | 1.57 | 1.57 | 1.57 | June 2024 | -1.25% | 1.586 | 1.568 | 1.62 |
| | | | | | | | | 1.62 | | | | | September 2024 | | | | |
| | | | | | | | | 1.62 | | | | | December 2024 | | | | |
| | | | | | | | | 1.63 | | | | | March 2025 | | | | |
| (Contract Size: 100 Securities, Physical Del | | | | | | | | | | | | | | | | AG (CR) | CC HBC |
| 49 | 2 | 2 | | 32.00 | | | | 31.57 | 31.57 | 31.52 | 31.57 | 31.52 | June 2024 | -0.19% | 32.4 | 32.28 | 32.66 |
| | | | | | | | | 32.68 | | | | | September 2024 | | | | |
| | | | | | | | | 32.84 | | | | | December 2024 | | | | |
| | | | | | | | | 33.00 | | | | | March 2025 | | | | |

Fixing prices and final open positions can be retrieved from the following path http://www.helex.gr/el/web/guest/statistics-end-of-day-derivatives

Hellenic Exchanges – Athens Stock Exchange S.A. Sales & Business Development Division

Section 7, 1/5

| | | | | | | ratives Market | Deriva | | | | | | | | | g Asset | nderlyin | l |
|-----------------------------------------------|-------|-----|--------|----------|-----------|----------------|----------|----------|-----------|---------------|--------------|------------|--------------|----------------|--------|--------------|-------------|----------|
| Open Interest | olume | s ' | Trades | Life low | Life high | Fixing price* | Last Ask | Last Bid | ing price | st price Clos | rice min Las | rice max P | Open price P | Delivery Month | change | losing price | Price min C | rice max |
| (Contract Size: 100 Securities, Physical Deli | | | | | | | | | | | | | | |) | GS (CB) | HOLDIN | ENERG |
| 3,999 | 15 | 7 | 7 | | 8.93 | | | | 8.75 | 8.75 | 8.75 | 8.90 | 8.83 | June 2024 | -2.11% | 8.81 | 8.67 | 8.93 |
| | | | | | | | | | 9.06 | | | | | September 2024 | | | | |
| | | | | | | | | | 9.11 | | | | | December 2024 | | | | |
| | | | | | | | | | 9.15 | | | | | March 2025 | | | | |
| (Contract Size: 100 Securities, Physical Deli | | | | | | | | | | | | | | | | | R (CR) | LLAKTO |
| 4,560 | 91 | 5 | 25 | | 2.83 | | | | 2.68 | 2.68 | 2.63 | 2.68 | 2.65 | June 2024 | -1.87% | 2.62 | 2.615 | 2.67 |
| 15 | | | | | 2.70 | | | | 2.66 | | | | | September 2024 | | | | |
| | | | | | | | | | 2.70 | | | | | December 2024 | | | | |
| | | | | | | | | | 2.71 | | | | | March 2025 | | | | |
| (Contract Size: 100 Securities, Physical Deli | | | | | | | | | | | | | | | | ₹) | COR (C | LVALHA |
| 4,811 | 36 | 6 | 6 | | 2.28 | | | | 2.00 | 2.00 | 1.99 | 2.00 | 1.99 | June 2024 | -0.20% | 1.978 | 1.97 | 1.996 |
| 50 | 3 | 2 | 2 | | 2.04 | | | | 2.04 | 2.04 | 2.04 | 2.04 | 2.04 | September 2024 | | | | |
| | | | | | | | | | 2.01 | | | | | December 2024 | | | | |
| | | | | | | | | | 2.02 | | | | | March 2025 | | | | |
| (Contract Size: 100 Securities, Physical Deli | | | | | | | | | | | | | | | R) | NGS (CI | K HOLD | UROBAI |
| 28,211 | 869 | 1 | 51 | | 2.19 | | | | 2.08 | 2.08 | 2.05 | 2.09 | 2.06 | June 2024 | -0.53% | 2.081 | 2.043 | 2.098 |
| 46 | 2 | | 1 | | 2.16 | | | | 2.06 | 2.06 | 2.06 | 2.06 | 2.06 | September 2024 | | | | |
| | | | | | | | | | 2.12 | | | | | December 2024 | | | | |
| | | | | | | | | | 2.13 | | | | | March 2025 | | | | |
| (Contract Size: 100 Securities, Physical Deli | | | | | | | | | | | | | | | | | A. (CR) | YDAP S |
| 4,344 | | | | | 6.10 | | | | 5.88 | | | | | June 2024 | 1.02% | 5.95 | 5.8 | 5.98 |
| | | | | | | | | | 5.93 | | | | | September 2024 | | | | |
| | | | | | | | | | 5.96 | | | | | December 2024 | | | | |
| | | | | | | | | | 5.99 | | | | | March 2025 | | | | |
| (Contract Size: 100 Securities, Physical Deli | | | | | | | | | | | | | | | | | CR) | OURLIS |
| 1,110 | 5 | 1 | 1 | | 4.38 | | | | 4.15 | 4.15 | 4.15 | 4.15 | 4.15 | June 2024 | -2.16% | 4.08 | 4 | 4.16 |
| 5 | | | | | 4.19 | | | | 4.18 | | | | | September 2024 | | | | |
| | | | | | | | | | 4.22 | | | | | December 2024 | | | | |
| | | | | | | | | | 4.24 | | | | | March 2025 | | | | |
| (Contract Size: 100 Securities, Physical Deli | | | | | | | | | | | | | | | | | IA (CR) | EK TER |
| | 28 | 0 | 10 | | 17.26 | | | | 16.79 | 16.79 | 16.64 | 16.79 | 16.68 | June 2024 | -0.36% | 16.66 | 16.5 | 16.72 |
| 15,798 | | | | | | | | | 17.10 | | | | | September 2024 | | | | |
| 15,798 30 | | | | | 15.80 | | | | | | | | | | | | | |
| | | | | | 15.80 | | | | 16.92 | | | | | December 2024 | | | | |

Fixing prices and final open positions can be retrieved from the following path http://www.helex.gr/el/web/guest/statistics-end-of-day-derivatives

Hellenic Exchanges – Athens Stock Exchange S.A. Sales & Business Development Division

Section 7, 2/5

| | | | | | tives Market | Deriva | | | | | | | | | g Asset | Jnderlyin | |
|-----------------------------------------------|--------|--------|----------|-----------|---------------|----------|----------|-----------|---------------|--------------|------------|---------------|----------------|------------|---------------|-------------|-----------|
| Open Interest | Volume | Trades | Life low | Life high | Fixing price* | Last Ask | Last Bid | ing price | st price Clos | Price min La | rice max P | Open price Pr | Delivery Month | change | Closing price | Price min (| Price max |
| (Contract Size: 100 Securities, Physical Deli | | | | | | | | | | | | | | .S.E. (CR) | NGES-A. | EXCHA | HELLEN' |
| 8,663 | 55 | 6 | | 5.71 | | | | 5.22 | 5.22 | 5.14 | 5.22 | 5.18 | June 2024 | -0.39% | 5.16 | 5.1 | 5.19 |
| 8 | 2 | 1 | | 5.25 | | | | 5.21 | 5.21 | 5.21 | 5.21 | 5.21 | September 2024 | | | | |
| | | | | | | | | 5.24 | | | | | December 2024 | | | | |
| | | | | | | | | 5.27 | | | | | March 2025 | | | | |
| (Contract Size: 100 Securities, Physical Deli | | | | | | | | | | | | | | | Y (CR) | 2 ENERG | IELLEN |
| 5,619 | 223 | 38 | | 8.86 | | | | 8.56 | 8.56 | 8.38 | 8.65 | 8.40 | June 2024 | 2.39% | 8.58 | 8.3 | 8.62 |
| 10 | | | | 8.19 | | | | 8.19 | | | | | September 2024 | | | | |
| | | | | | | | | 8.48 | | | | | December 2024 | | | | |
| | | | | | | | | 8.52 | | | | | March 2025 | | | | |
| (Contract Size: 100 Securities, Physical Deli | | | | | | | | | | | | | | 2) | NGS (CR | M HOLDI | NTRAC(|
| 7,958 | 46 | 12 | | 4.30 | | | | 3.62 | 3.62 | 3.54 | 3.62 | 3.59 | June 2024 | -1.11% | 3.575 | 3.51 | 3.64 |
| | 2 | 1 | | 3.58 | | | | 3.58 | 3.58 | 3.58 | 3.58 | 3.58 | September 2024 | | | | |
| | | | | | | | | 3.66 | | | | | December 2024 | | | | |
| | | | | | | | | 3.68 | | | | | March 2025 | | | | |
| (Contract Size: 100 Securities, Physical Deli | | | | | | | | | | | | | | | | T (CR) | NTRAKA |
| 2,174 | | | | 5.66 | | | | 5.01 | | | | | June 2024 | -0.58% | 5.18 | 5.1 | 5.2 |
| | | | | | | | | 5.24 | | | | | September 2024 | | | | |
| | | | | | | | | 5.27 | | | | | December 2024 | | | | |
| | | | | | | | | 5.30 | | | | | March 2025 | | | | |
| (Contract Size: 100 Securities, Physical Deli | | | | | | | | | | | | | | | | A (CR) | UMBO S |
| 554 | 4 | 3 | | 29.93 | | | | 27.42 | 27.42 | 27.42 | 27.52 | 27.52 | June 2024 | -1.01% | 27.32 | 27.22 | 27.54 |
| | | | | | | | | 27.78 | | | | | September 2024 | | | | |
| | | | | | | | | 27.92 | | | | | December 2024 | | | | |
| | | | | | | | | 28.06 | | | | | March 2025 | | | | |
| (Contract Size: 100 Securities, Physical Deli | | | | | | | | | | | | | | A (CR) | MENT SA | EVELOP | AMDA [|
| 7,523 | 30 | 4 | | 7.20 | | | | 6.86 | 6.86 | 6.80 | 6.86 | 6.80 | June 2024 | -0.44% | 6.75 | 6.71 | 6.82 |
| | | | | | | | | 6.83 | | | | | September 2024 | | | | |
| | | | | | | | | 6.86 | | | | | December 2024 | | | | |
| | | | | | | | | 6.89 | | | | | March 2025 | | | | |
| (Contract Size: 100 Securities, Physical Deli | | | | | | | | | | | | | | | | | IIG (CR) |
| 142 | 10 | 2 | | 4.25 | | | | 3.91 | 3.91 | 3.91 | 3.92 | 3.92 | June 2024 | 0.51% | 3.93 | 3.86 | 4.03 |
| | | | | | | | | 3.94 | | | | | September 2024 | | | | |
| | | | | | | | | 3.96 | | | | | December 2024 | | | | |
| | | | | | | | | 3.98 | | | | | March 2025 | | | | |

Fixing prices and final open positions can be retrieved from the following path http://www.helex.gr/el/web/guest/statistics-end-of-day-derivatives

Hellenic Exchanges – Athens Stock Exchange S.A. Sales & Business Development Division

Section 7, 3/5

| | | | | | atives Market | Deriva | | | | | | | | | Asset | Inderlying | ι |
|--------------------------------------------|--------|--------|-------|----------------|---------------|----------|----------|-----------|---------------|---------------|------------|--------------|----------------|--------|-------------|--------------|------------------|
| Open Interest | Volume | Trades | e low | Life high Life | Fixing price* | Last Ask | Last Bid | ing price | st price Clos | Price min Las | rice max P | Open price P | Delivery Month | change | osing price | Price min Cl | Price max |
| (Contract Size: 100 Securities, Physical D | | | | | | | | | | | | | | | | IL (CR) | NOTOR C |
| 313 | 16 | 8 | | 28.77 | | | | 27.97 | 27.97 | 27.97 | 28.43 | 28.43 | June 2024 | -1.96% | 28 | 27.74 | 28.36 |
| | | | | | | | | 28.75 | | | | | September 2024 | | | | |
| | | | | | | | | 28.89 | | | | | December 2024 | | | | |
| | | | | | | | | 29.04 | | | | | March 2025 | | | | |
| (Contract Size: 100 Securities, Physical D | | | | | | | | | | | | | | | | OS (CR) | IYTILINE |
| 5,632 | 202 | 29 | | 39.58 | | | | 37.09 | 37.09 | 36.80 | 37.40 | 37.00 | June 2024 | -0.32% | 36.94 | 36.66 | 37.22 |
| 583 | 3 | 1 | | 38.35 | | | | 36.20 | 36.20 | 36.20 | 36.20 | 36.20 | September 2024 | | | | |
| | | | | | | | | 37.49 | | | | | December 2024 | | | | |
| | | | | | | | | 37.68 | | | | | March 2025 | | | | |
| (Contract Size: 100 Securities, Physical D | | | | | | | | | | | | | | | CR) | BANK (| ATIONA |
| 10,468 | 285 | 72 | | 8.67 | | | | 8.32 | 8.32 | 8.23 | 8.39 | 8.28 | June 2024 | -0.17% | 8.296 | 8.21 | 8.386 |
| 40 | | | | 7.04 | | | | 8.40 | | | | | September 2024 | | | | |
| | | | | | | | | 8.41 | | | | | December 2024 | | | | |
| | | | | | | | | 8.45 | | | | | March 2025 | | | | |
| (Contract Size: 100 Securities, Physical D | | | | | | | | | | | | | | | | ·) | PAP (CF |
| 2,699 | 246 | 29 | | 16.99 | | | | 15.15 | 15.15 | 15.15 | 15.24 | 15.15 | June 2024 | 0.87% | 15.08 | 14.9 | 15.2 |
| 1 | | | | 14.98 | | | | 14.97 | | | | | September 2024 | | | | |
| | | | | | | | | 15.13 | | | | | December 2024 | | | | |
| | | | | | | | | 15.20 | | | | | March 2025 | | | | |
| (Contract Size: 100 Securities, Physical D | | | | | | | | | | | | | | | | ANK (CR) | PTIMA E |
| 209 | | | | 11.40 | | | | 11.25 | | | | | June 2024 | 0.00% | 11.64 | 11.6 | 11.72 |
| | | | | | | | | 11.72 | | | | | September 2024 | | | | |
| | | | | | | | | 11.78 | | | | | December 2024 | | | | |
| | | | | | | | | 11.84 | | | | | March 2025 | | | | |
| (Contract Size: 100 Securities, Physical D | | | | | | | | | | | | | | | | | TE (CR) |
| 6,049 | 36 | 14 | | 14.58 | | | | 13.94 | 13.94 | 13.82 | 13.94 | 13.87 | June 2024 | -0.22% | 13.75 | 13.75 | 13.92 |
| 3 | | | | 14.26 | | | | 13.88 | | | | | September 2024 | | | | |
| | | | | | | | | 13.94 | | | | | December 2024 | | | | |
| - | | | | | | | | 14.01 | | | | | March 2025 | | | | |
| (Contract Size: 100 Securities, Physical D | | | | | | | | | | | | | | | | . (CR) | P.A. S. <i>A</i> |
| 128 | | | | 28.71 | | | | 24.33 | | | | | June 2024 | -1.03% | 24.15 | 24.15 | 24.55 |
| | | | | | | | | 24.56 | | | | | September 2024 | | | | |
| | | | | | | | | 24.69 | | | | | December 2024 | | | | |
| | | | | | | | | 24.81 | | | | | March 2025 | | | | |

Fixing prices and final open positions can be retrieved from the following path http://www.helex.gr/el/web/guest/statistics-end-of-day-derivatives

Hellenic Exchanges – Athens Stock Exchange S.A. Sales & Business Development Division

Section 7, 4/5

| | Underlyi | ing Asset | t | | | | | | | | Deriva | tives Market | | | | | |
|-----------|-----------|---------------|-----------|----------------|--------------|----------|--------------|---------------|------------|----------|----------|---------------|-----------|----------|--------|--------|--------------------------------------------------|
| Price max | Price min | Closing price | ce change | Delivery Month | Open price P | rice max | Price min La | st price Clos | sing price | Last Bid | Last Ask | Fixing price* | Life high | Life low | Trades | Volume | Open Interest |
| PIRAEU | S FINANO | CIAL HOL | D (CR) | | | | | | | | | | | | | | (Contract Size: 100 Securities, Physical Deliver |
| 3.83 | 3.698 | 3.79 | 0.85% | June 2024 | 3.76 | 3.84 | 3.71 | 3.81 | 3.81 | | | | 4.26 | | 239 | 4,526 | 101,708 |
| | | | | September 2024 | 3.78 | 3.78 | 3.77 | 3.77 | 3.77 | | | | 4.05 | | 3 | 8 | 1,417 |
| | | | | December 2024 | | | | | 3.80 | | | | | | | | |
| | | | | March 2025 | | | | | 3.82 | | | | | | | | |
| PPC (CF | ?) | | | | | | | | | | | | | | | | (Contract Size: 100 Securities, Physical Deliver |
| 11.67 | 11.52 | 11.6 | -0.17% | June 2024 | 11.62 | 11.69 | 11.60 | 11.62 | 11.62 | | | | 12.75 | | 52 | 414 | 33,384 |
| | | | | September 2024 | 11.80 | 11.80 | 11.74 | 11.74 | 11.74 | | | | 11.88 | | 2 | 51 | 321 |
| | | | | December 2024 | | | | | 11.76 | | | | | | | | |
| | | | | March 2025 | | | | | 11.81 | | | | | | | | |
| QUEST | HOLDING | SS (CR) | | | | | | | | | | | | | | | (Contract Size: 100 Securities, Physical Deliver |
| 5.55 | 5.4 | 5.5 | 0.37% | June 2024 | 5.44 | 5.49 | 5.44 | 5.49 | 5.49 | | | | 6.29 | | 5 | 25 | 308 |
| | | | | September 2024 | | | | | 5.52 | | | | | | | | |
| | | | | December 2024 | | | | | 5.54 | | | | | | | | |
| | | | | March 2025 | | | | | 5.57 | | | | | | | | |
| TERNA | ENERGY | (CR) | | | | | | | | | | | | | | | (Contract Size: 100 Securities, Physical Deliver |
| 18.26 | 18 | 18.13 | 0.00% | June 2024 | 18.21 | 18.28 | 18.17 | 18.17 | 18.17 | | | | 19.00 | | 14 | 70 | 32,357 |
| | | | | September 2024 | 18.29 | 18.31 | 18.29 | 18.31 | 18.31 | | | | 18.31 | | 5 | 5 | |
| | | | | December 2024 | | | | | 18.34 | | | | | | | | |
| | | | | March 2025 | | | | | 18.43 | | | | | - | | | |
| TITAN C | EMENT (| CB) | | | | | | | | | | | | | | | (Contract Size: 100 Securities, Physical Deliver |
| 32.2 | 31.6 | 31.8 | -1.24% | June 2024 | 31.79 | 31.82 | 31.79 | 31.81 | 31.81 | | | | 32.15 | | 4 | 8 | 179 |
| | | | | September 2024 | | | | | 32.41 | | | | | | | | |
| | | | | December 2024 | | | | | 32.58 | | | | | | | | |
| | | | | March 2025 | | | | | 32.74 | | | | | | | | |
| VIOHAL | CO SA/N | V (CB) | | | | | | | | | | | | | | | (Contract Size: 100 Securities, Physical Deliver |
| 6.61 | 6.43 | 6.57 | -0.15% | June 2024 | 6.49 | 6.64 | 6.47 | 6.57 | 6.57 | | | | 6.64 | | 68 | 208 | 4,853 |
| | | | | September 2024 | | | | | 6.52 | | | | 6.50 | | | | 15 |
| | | | | December 2024 | | | | | 6.66 | | | | | | | | |

Fixing prices and final open positions can be retrieved from the following path http://www.helex.gr/el/web/guest/statistics-end-of-day-derivatives

March 2025

Hellenic Exchanges – Athens Stock Exchange S.A.
Sales & Business Development Division

Year: 145 Trading Day No: 96 Section 7: Index Options Friday, 24 May, 2024

FTSE/Athex Large Cap (Trade Unit: 1 Index Point x 2€ - Excercise Style: European, Cash Settlement)

| | | | | June | | | | | | | July 2 | 2024 | | | Other Months | | | | June | 2024 | | | | | | July | | | | Other Months | |
|------------------|---------------|------------|-----------|------------|---------------|--------|---------------|---------------|-----------|-----------|------------|---------------|--------|---------------|----------------------|---------------|-----------|-----------|------------|---------------|--------|---------------|---------------|-----------|-----------|------------|---------------|--------|---------------|----------------------|------------------|
| xcerise Price | Open price | Price max | Price min | Last price | Closing price | Volume | Open Interest | Open price | Price max | Price min | Last price | Closing price | Volume | Open Interest | Volume Open Interest | Open price | Price max | Price min | Last price | Closing price | Volume | Open Interest | Open price | Price max | Price min | Last price | Closing price | Volume | Open Interest | Volume Open Interest | Exceris Price |
| 2,450 | 0.00 | 0.00 | 0.00 | - | 1,142.00 | - | - | - | - | - | - | - | - | - | - | 0.00 | 0.00 | 0.00 | - | 0.02 | - | - | - | - | - | - | - | - | - | - | 2,45 |
| 2,500 | 0.00 | 0.00 | 0.00 | - | 1,092.00 | - | - | - | - | - | - | - | - | - | | 0.00 | 0.00 | 0.00 | - | 0.01 | - | - | - | - | - | - | - | - | - | | 2,50 |
| 2,550 | 0.00 | 0.00 | 0.00 | - | 1,043.00 | - | - | - | - | - | - | - | - | - | | 0.00 | 0.00 | 0.00 | - | 0.01 | - | - | - | - | - | - | - | - | - | | 2,55 |
| 2,600 | 0.00 | 0.00 | 0.00 | | 993.00 | - | - | - | - | - | | - | - | - | | 0.00 | 0.00 | 0.00 | - | 0.01 | - | - | - | - | - | - | - | - | - | | 2,60 |
| 2,650 | 0.00 | 0.00 | 0.00 | - | 943.00 | - | - | | - | - | | - | - | - | | 0.00 | 0.00 | 0.00 | - | 0.01 | - | - | - | - | - | - | - | - | - | | 2,65 |
| 2,700 | 0.00 | 0.00 | 0.00 | - | 893.00 | - | - | - | - | - | - | - | - | - | | 0.00 | 0.00 | 0.00 | - | 0.01 | - | - | - | - | - | - | - | - | - | | 2,70 |
| 2,750 | 0.00 | 0.00 | 0.00 | - | 843.00 | - | - | - | - | - | - | - | - | - | | 0.00 | 0.00 | 0.00 | - | 0.01 | - | - | - | - | - | - | - | - | - | | 2,75 |
| 2,800 | 0.00 | 0.00 | 0.00 | - | 793.00 | - | - | - | - | - | - | - | - | - | | 0.00 | 0.00 | 0.00 | - | 0.01 | - | - | - | - | - | - | - | - | - | | 2,80 |
| 2,850 | 0.00 | 0.00 | 0.00 | - | 743.00 | - | - | | - | - | | - | - | - | | 0.00 | 0.00 | 0.00 | - | 0.01 | - | - | - | - | - | - | - | - | - | | 2,85 |
| 2,900 | 0.00 | 0.00 | 0.00 | - | 693.00 | - | - | - | - | - | - | - | - | - | | 0.00 | 0.00 | 0.00 | - | 0.01 | - | - | - | - | - | - | - | - | - | | 2,90 |
| 2,950 | 0.00 | 0.00 | 0.00 | - | 643.00 | - | - | - | - | - | - | - | - | - | | 0.00 | 0.00 | 0.00 | - | 0.01 | - | - | - | - | - | - | - | - | - | | 2,95 |
| 3,000 | 0.00 | 0.00 | 0.00 | - | 593.00 | - | - | - | - | - | - | - | - | - | | 0.00 | 0.00 | 0.00 | - | 0.03 | - | - | - | - | - | - | - | - | - | | 3,00 |
| 3,050 | 0.00 | 0.00 | 0.00 | - | 543.00 | - | - | | - | - | | - | - | - | | 0.00 | 0.00 | 0.00 | - | 0.08 | - | - | - | - | - | - | - | - | - | | 3,05 |
| 3,100 | 0.00 | 0.00 | 0.00 | - | 494.00 | - | - | - | - | - | - | - | - | - | | 0.00 | 0.00 | 0.00 | - | 0.21 | - | - | - | - | - | - | - | - | - | | 3,10 |
| 3,150 | 0.00 | 0.00 | 0.00 | - | 444.00 | - | - | 0.00 | 0.00 | 0.00 | - | 414.00 | - | - | | 0.00 | 0.00 | 0.00 | - | 0.53 | - | - | 0.00 | 0.00 | 0.00 | - | 6.60 | - | - | | 3,15 |
| 3,200 | 0.00 | 0.00 | 0.00 | - | 395.00 | - | - | 0.00 | 0.00 | 0.00 | - | 368.00 | - | - | | 0.00 | 0.00 | 0.00 | - | 1.20 | - | - | 0.00 | 0.00 | 0.00 | - | 10.50 | - | - | | 3,20 |
| 3,250 | 0.00 | 0.00 | 0.00 | - | 346.00 | - | - | 0.00 | 0.00 | 0.00 | | 324.00 | - | - | | 0.00 | 0.00 | 0.00 | - | 2.60 | - | - | 0.00 | 0.00 | 0.00 | - | 16.00 | - | - | | 3,25 |
| 3,300 | 0.00 | 0.00 | 0.00 | - | 299.00 | - | - | 0.00 | 0.00 | 0.00 | | 282.00 | - | - | | 0.00 | 0.00 | 0.00 | - | 5.00 | - | - | 0.00 | 0.00 | 0.00 | - | 23.75 | - | - | | 3,30 |
| 3,350 | 0.00 | 0.00 | 0.00 | - | 253.00 | - | - | 0.00 | 0.00 | 0.00 | - | 242.00 | - | - | | 0.00 | 0.00 | 0.00 | - | 9.30 | - | 57 | 0.00 | 0.00 | 0.00 | - | 33.75 | - | - | | 3,35 |
| 3,400 | 0.00 | 0.00 | 0.00 | - | 210.00 | - | - | 0.00 | 0.00 | 0.00 | - | 205.00 | - | - | | 0.00 | 0.00 | 0.00 | - | 16.00 | - | 3 | 0.00 | 0.00 | 0.00 | - | 46.75 | - | - | | 3,40 |
| 3,450 | 0.00 | 0.00 | 0.00 | - | 170.00 | - | 40 | 0.00 | 0.00 | 0.00 | | 172.00 | - | - | | 0.00 | 0.00 | 0.00 | - | 26.00 | - | 10 | 0.00 | 0.00 | 0.00 | - | 63.00 | - | - | | 3,45 |
| 3,500 | 0.00 | 0.00 | 0.00 | - | 134.00 | - | 103 | 0.00 | 0.00 | 0.00 | | 142.00 | - | - | | 46.00 | 0.00 | 46.00 | 46.00 | 46.00 | 7 | 50 | 0.00 | 0.00 | 0.00 | - | 83.00 | - | - | | 3,50 |
| 3,550 | 0.00 | 0.00 | 0.00 | - | 103.00 | - | 22 | 0.00 | 0.00 | 0.00 | - | 115.00 | - | 60 | | 0.00 | 0.00 | 0.00 | - | 58.50 | - | 70 | 0.00 | 0.00 | 0.00 | - | 106.00 | - | - | | 3,55 |
| 3,600 | 0.00 | 0.00 | 0.00 | - | 76.50 | - | 20 | 0.00 | 0.00 | 0.00 | - | 92.00 | - | 2 | | 0.00 | 0.00 | 0.00 | - | 82.00 | - | 120 | 0.00 | 0.00 | 0.00 | - | 133.00 | - | - | | 3,60 |
| 3,650 | 0.00 | 0.00 | 0.00 | - | 55.00 | - | 3 | 0.00 | 0.00 | 0.00 | - | 72.50 | - | 20 | | 0.00 | 0.00 | 0.00 | - | 111.00 | - | 60 | 0.00 | 0.00 | 0.00 | - | 163.00 | - | - | | 3,65 |
| 3,700 | 0.00 | 0.00 | 0.00 | - | 38.50 | - | 25 | 0.00 | 0.00 | 0.00 | | 56.00 | - | 40 | | 0.00 | 0.00 | 0.00 | - | 144.00 | - | 21 | 0.00 | 0.00 | 0.00 | - | 197.00 | - | 20 | | 3,70 |
| 3,750 | 0.00 | 0.00 | 0.00 | - | 25.75 | - | - | 0.00 | 0.00 | 0.00 | - | 42.75 | - | 20 | | 0.00 | 0.00 | 0.00 | - | 181.00 | - | - | 0.00 | 0.00 | 0.00 | - | 233.00 | - | - | | 3,75 |
| 3,800 | 16.00 | 16.00 | 14.00 | 14.00 | 14.00 | 15 | 20 | 0.00 | 0.00 | 0.00 | | 32.25 | - | 20 | | 0.00 | 16.00 | 0.00 | - | 222.00 | - | - | 0.00 | 0.00 | 0.00 | - | 272.00 | | - | | 3,80 |
| 3,850 | 0.00 | 0.00 | 0.00 | - | 10.50 | - | 35 | 0.00 | 0.00 | 0.00 | | 23.75 | - | - | | 0.00 | 0.00 | 0.00 | - | 266.00 | - | - | 0.00 | 0.00 | 0.00 | - | 314.00 | - | - | | 3,85 |
| 3,900 | 0.00 | 0.00 | 0.00 | - | 6.40 | - | - | 0.00 | 0.00 | 0.00 | | 17.25 | - | - | | 0.00 | 0.00 | 0.00 | - | 312.00 | - | - | 0.00 | 0.00 | 0.00 | - | 357.00 | | - | | 3,90 |
| | Totals: | | | | | 15 | 268 | | | | | | 0 | 162 | 0 0 | | | | | | 7 | 391 | | | | | | 0 | 20 | 0 0 | - |
| | Number o | of Trades: | | | | | 3 | | | | | | | 0 | 0 | | | | | | | 1 | | | | | | | 0 | 0 | |

Year: 145 Trading Day No: 96 Section 7: Stock Options Friday, 24 May, 2024

ALPHA SERVICES HOLD (CR) (Contract Size: 100 Securities, Excercise Style: American, Physical Delivery) Call Options

| | | | | | | C | all Optio | ns | | | | | | | | | | | | | Put Option | s | | | | |
|-------------------|---------------|------------|-------------------|--------------------|-------|---------------|---------------|-----------|----------------|-----------------------|--------|---------------|----------------------|---------------|-----------|-------------|--------------------------|--------|---------------|---------------|-----------------|--------------------------|--------------|---------------|----------------------|-------------------|
| | | | Ju | ine 2024 | | | | | | July 2024 | | | Other Months | | | | June 2024 | | | | | July 2024 | | | Other Months | |
| Excerise Price | Open price | Price max | Price min Last pr | rice Closing price | Volum | Open Interest | Open price | Price max | Price min Last | t price Closing price | Volume | Open Interest | Volume Open Interest | Open price | Price max | x Price min | Last price Closing price | Volume | Open Interest | Open price | Price max Price | min Last price Closing p | rice Volu | Open Interest | Volume Open Interest | Excerise Price |
| 0.850 | 0.000 | 0.000 | 0.000 | 0.861 | | - | | | | | - | - | | 0.000 | 0.000 | 0.000 | 0.001 | | - | | | | - | - | | 0.009 |
| 0.900 | 0.000 | 0.000 | 0.000 | 0.811 | - | | | | | | - | | | 0.000 | 0.000 | 0.000 | 0.002 | - | | | | | - | - | | 0.009 |
| 0.950 | 0.000 | 0.000 | 0.000 | 0.762 | - | | | | | | - | - | | 0.000 | 0.000 | 0.000 | 0.004 | - | - | | | | - | - | | 0.010 |
| 1.000 | 0.000 | 0.000 | 0.000 | 0.712 | - | | | | | | | | | 0.000 | 0.000 | 0.000 | 0.001 | - | | | | | - | - | | 0.010 |
| 1.100 | 0.000 | 0.000 | 0.000 | 0.612 | - | | 0.000 | 0.000 | 0.000 | 0.613 | - | - | | 0.000 | 0.000 | 0.000 | 0.001 | - | - | 0.000 | 0.000 0.0 | 00 0.001 | - | - | | 0.011 |
| 1.200 | 0.000 | 0.000 | 0.000 | 0.512 | - | - | 0.000 | 0.000 | 0.000 | 0.514 | | | | 0.000 | 0.000 | 0.000 | 0.001 | - | - | 0.000 | 0.000 0.0 | 00 0.001 | - | - | | 0.012 |
| 1.300 | 0.000 | 0.000 | 0.000 | 0.412 | - | - | 0.000 | 0.000 | 0.000 | 0.414 | - | - | | 0.000 | 0.000 | 0.000 | 0.001 | - | - | 0.000 | 0.000 0.0 | 00 0.001 | - | - | | 0.013 |
| 1.400 | 0.000 | 0.000 | 0.000 | 0.313 | - | - | 0.000 | 0.000 | 0.000 | 0.317 | - | | | 0.000 | 0.000 | 0.000 | 0.001 | - | - | 0.000 | 0.000 0.0 | 00 0.002 | - | | | 0.014 |
| 1.500 | 0.000 | 0.000 | 0.000 | 0.219 | - | - | 0.000 | 0.000 | 0.000 | 0.224 | - | - | | 0.000 | 0.000 | 0.000 | 0.006 | - | - | 0.000 | 0.000 0.0 | 00 0.010 | | - | | 0.015 |
| 1.600 | 0.000 | 0.000 | 0.000 | 0.136 | - | - | 0.000 | 0.000 | 0.000 | 0.145 | | | | 0.000 | 0.000 | 0.000 | 0.024 | - | | 0.000 | 0.000 0.0 | 00 0.030 | | - | | 0.016 |
| 1.700 | 0.000 | 0.000 | 0.000 | 0.074 | - | | 0.000 | 0.000 | 0.000 | 0.083 | | - | | 0.000 | 0.000 | 0.000 | 0.061 | | - | 0.000 | 0.000 0.0 | 00 0.068 | | - | | 0.017 |
| 1.800 | 0.000 | 0.000 | 0.000 | 0.034 | | | 0.000 | 0.000 | 0.000 | 0.043 | | | | 0.000 | 0.000 | 0.000 | 0.121 | | | 0.000 | 0.000 0.0 | 00 0.128 | | | | 0.018 |
| 1.900 | 0.000 | 0.000 | 0.000 | 0.013 | - | | 0.000 | 0.000 | 0.000 | 0.019 | - | | | 0.000 | 0.000 | 0.000 | 0.201 | - | - | 0.000 | 0.000 0.0 | 00 0.205 | - | - | | 0.019 |
| 2.000 | 0.000 | 0.000 | 0.000 | 0.004 | - | | 0.000 | 0.000 | 0.000 | 0.008 | | | | 0.000 | 0.000 | 0.000 | 0.293 | - | | 0.000 | 0.000 0.0 | 00 0.294 | | | | 0.020 |
| 2.200 | 0.000 | 0.000 | 0.000 | 0.001 | | - | 0.000 | 0.000 | 0.000 | 0.001 | | | | 0.000 | 0.000 | 0.000 | 0.490 | | - | 0.000 | 0.000 0.0 | 00 0.490 | | - | | 0.022 |
| 2.400 | 0.000 | 0.000 | 0.000 | 0.001 | | | 0.000 | 0.000 | 0.000 | 0.001 | | | | 0.000 | 0.000 | 0.000 | 0.690 | | | 0.000 | 0.000 0.0 | 00 0.690 | | | | 0.024 |
| 2.600 | 0.000 | 0.000 | 0.000 | 0.001 | - | - | 0.000 | 0.000 | 0.000 | 0.001 | | - | | 0.000 | 0.000 | 0.000 | 0.890 | - | | 0.000 | 0.000 0.0 | 00 0.890 | | - | | 0.026 |
| | Totals: | | | | 0 | 0 | | | | | 0 | 0 | 0 0 | | | | | 0 | 0 | | | | 0 | 0 | 0 0 | ٠ |
| | Number o | of Trades: | | | | 0 | | | | | | 0 | 0 | | | | | | 0.00 | | | | | 0 | 0 | |

Year: 145 Trading Day No: 96 Section 7: Stock Options

Friday, 24 May, 2024

NATIONAL BANK (CR)

| | | | | | | | С | all Optior | IS | | | | | | | | | | | | | Put Opt | ions | | | | | |
|-------------------|---------------|------------|----------------|---------------|--------------|----------|-------------|---------------|-----------|--------------|------------------------|-----------|---------------|---------------------|------------------|----------|-------------|--------------------------|--------|---------------|---------------|-----------|--------------|-----------------------|--------------|--------------|--------------------|----------------------|
| | | | | June 2024 | | | | | | | July 2024 | | | Other Months | | | | June 2024 | | | | | | July 2024 | | | Other Months | |
| Excerise Price | Open price | Price max | Price min Last | price Closino | g price V | olume Op | en Interest | Open price | Price max | Price min La | st price Closing price | Ce Volume | Open Interest | Volume Open Interes | ot Open price | Price ma | x Price min | Last price Closing price | Volume | Open Interest | Open price | Price max | Price min La | ast price Closing pri | ce Volume | Open Interes | Volume Open Intere | est Exceris Price |
| 3.400 | 0.000 | 0.000 | 0.000 | 4.9 | 92 | - | - | | | | | - | - | - | 0.000 | 0.000 | 0.000 | 0.001 | - | - | | | | | - | - | - | 0.03 |
| 3.600 | 0.000 | 0.000 | 0.000 | 4.7 | 72 | - | - | | | | | | - | | 0.000 | 0.000 | 0.000 | 0.001 | - | - | | | | | | - | | 0.0 |
| 3.800 | 0.000 | 0.000 | 0.000 | 4.5 | 52 | - | - | | | | | | - | | 0.000 | 0.000 | 0.000 | 0.001 | - | - | | | | | | - | | 0.0 |
| 4.000 | 0.000 | 0.000 | 0.000 | 4.3 | 32 | - | - | | | | | - | - | | 0.000 | 0.000 | 0.000 | 0.001 | - | | | | | | - | - | | 0.0 |
| 4.400 | 0.000 | 0.000 | 0.000 | 3.9 | 92 | - | - | | | | | | - | | 0.000 | 0.000 | 0.000 | 0.001 | - | - | | | | | | - | | 0.0 |
| 4.800 | 0.000 | 0.000 | 0.000 | 3.5 | 52 | - | - | | | | | - | - | | 0.000 | 0.000 | 0.000 | 0.001 | - | - | | | | | - | - | | 0.0 |
| 5.200 | 0.000 | 0.000 | 0.000 | 3.1 | 12 | - | - | 0.000 | 0.000 | 0.000 | 3.13 | | - | | 0.000 | 0.000 | 0.000 | 0.001 | - | - | 0.000 | 0.000 | 0.000 | 0.001 | | - | | 0.0 |
| 5.600 | 0.000 | 0.000 | 0.000 | 2.7 | 72 | - | - | 0.000 | 0.000 | 0.000 | 2.73 | - | - | | 0.000 | 0.000 | 0.000 | 0.001 | - | | 0.000 | 0.000 | 0.000 | 0.001 | - | - | | 0.0 |
| 6.000 | 0.000 | 0.000 | 0.000 | 2.3 | 32 | - | | 0.000 | 0.000 | 0.000 | 2.33 | | - | | 0.000 | 0.000 | 0.000 | 0.001 | - | | 0.000 | 0.000 | 0.000 | 0.001 | | - | | 0.0 |
| 6.400 | 0.000 | 0.000 | 0.000 | 1.9 | 92 | - | - | 0.000 | 0.000 | 0.000 | 1.93 | - | - | | 0.000 | 0.000 | 0.000 | 0.002 | - | - | 0.000 | 0.000 | 0.000 | 0.004 | - | - | | 0.0 |
| 6.800 | 0.000 | 0.000 | 0.000 | 1.5 | 52 | - | - | 0.000 | 0.000 | 0.000 | 1.55 | | - | | 0.000 | 0.000 | 0.000 | 0.002 | - | - | 0.000 | 0.000 | 0.000 | 0.016 | | - | | 0.0 |
| 7.200 | 0.000 | 0.000 | 0.000 | 1.1 | 13 | - | - | 0.000 | 0.000 | 0.000 | 1.18 | | - | | 0.000 | 0.000 | 0.000 | 0.011 | - | - | 0.000 | 0.000 | 0.000 | 0.050 | - | - | | 0.0 |
| 7.600 | 0.000 | 0.000 | 0.000 | 0.7 | 70 | - | 30 | 0.000 | 0.000 | 0.000 | 0.856 | | - | | 0.000 | 0.000 | 0.000 | 0.048 | - | 324 | 0.000 | 0.000 | 0.000 | 0.122 | | - | | 0.0 |
| 8.000 | 0.000 | 0.000 | 0.000 | 0.4 | 65 | - | - | 0.000 | 0.000 | 0.000 | 0.580 | | - | | 0.000 | 0.000 | 0.000 | 0.143 | - | - | 0.000 | 0.000 | 0.000 | 0.246 | - | - | | 0.0 |
| 8.400 | 0.000 | 0.000 | 0.000 | 0.2 | 44 | - | - | 0.000 | 0.000 | 0.000 | 0.370 | - | - | | 0.000 | 0.000 | 0.000 | 0.322 | - | 10 | 0.000 | 0.000 | 0.000 | 0.436 | - | - | | 0.0 |
| 8.800 | 0.000 | 0.000 | 0.000 | 0.1 | 10 | - | - | 0.000 | 0.000 | 0.000 | 0.220 | - | - | | 0.000 | 0.000 | 0.000 | 0.588 | - | | 0.000 | 0.000 | 0.000 | 0.686 | - | - | | 0.0 |
| 9.200 | 0.000 | 0.000 | 0.000 | 0.0 | 42 | - | - | 0.000 | 0.000 | 0.000 | 0.120 | | - | | 0.000 | 0.000 | 0.000 | 0.921 | - | - | 0.000 | 0.000 | 0.000 | 0.987 | | - | | 0.0 |
| 9.600 | 0.000 | 0.000 | 0.000 | 0.0 | 13 | - | - | 0.000 | 0.000 | 0.000 | 0.063 | | - | | 0.000 | 0.000 | 0.000 | 1.30 | - | | 0.000 | 0.000 | 0.000 | 1.33 | | - | | 0.0 |
| 10.000 | 0.000 | 0.000 | 0.000 | 0.0 | 04 | - | - | 0.000 | 0.000 | 0.000 | 0.031 | - | - | | 0.000 | 0.000 | 0.000 | 1.69 | - | - | 0.000 | 0.000 | 0.000 | 1.70 | | - | | 0.1 |
| 11.000 | 0.000 | 0.000 | 0.000 | 0.0 | 01 | - | - | 0.000 | 0.000 | 0.000 | 0.004 | - | - | | 0.000 | 0.000 | 0.000 | 2.69 | - | | 0.000 | 0.000 | 0.000 | 2.69 | - | - | | 0.1 |
| | Totals: | | | | | 0 | 30 | | | | | 0 | 0 | 0 0 | | | | | 0 | 334 | | | | | 0 | 0 | 0 0 | _ |
| | Number o | of Trades: | | | | 0 | | | | | | | 0 | 0 | | | | | | 0.00 | | | | | | 0 | 0 | |

OPAP (CR)

| 01711 (010) | | |
|-------------|--------------|-------------|
| | Call Options | Put Options |

| | | | | Jun | e 2024 | | | | | | | July 2024 | | | Other | Months | | | | June 2024 | | | | | | July 2024 | | | Other Months | |
|-------------------|---------------|-----------|-----------|---------------|-----------|----------|---------|--------------|---------------|-----------|-------------|---------------------|---------------|---------------|--------|---------------|---------------|----------|-------------|--------------------------|--------|---------------|---------------|----------|---------------|--------------------|-----------------|---------------|--------------------|-----------------------|
| Excerise Price | Open price | Price ma | x Price r | nin Last pric | e Closing | price Vo | olume O | pen Interest | Open price | Price max | Price min L | ast price Closing p | ice Volume | Open Interest | Volume | Open Interest | Open price | Price ma | x Price min | Last price Closing price | Volume | Open Interest | Open price | Price ma | Price min Las | st price Closing p | orice Volume | Open Interest | Volume Open Inter- | est Excerise Price |
| 9.600 | 0.000 | 0.000 | 0.00 | 0 | 5.3 | 7 | - | | | | | | | - | - | | 0.000 | 0.000 | 0.000 | 0.001 | | - | - | | | | - | - | | 0.096 |
| 10.000 | 0.000 | 0.000 | 0.00 | 0 | 4.9 | 7 | - | - | 0.000 | 0.000 | 0.000 | 4.98 | - | - | | | 0.000 | 0.000 | 0.000 | 0.001 | - | - | 0.000 | 0.000 | 0.000 | 0.001 | | - | | 0.100 |
| 11.000 | 0.000 | 0.000 | 0.00 | 0 | 3.9 | 7 | - | - | 0.000 | 0.000 | 0.000 | 3.98 | - | - | | | 0.000 | 0.000 | 0.000 | 0.001 | - | | 0.000 | 0.000 | 0.000 | 0.001 | - | - | | 0.110 |
| 12.000 | 0.000 | 0.000 | 0.00 | 0 | 2.9 | 7 | - | - | 0.000 | 0.000 | 0.000 | 2.99 | - | - | | | 0.000 | 0.000 | 0.000 | 0.001 | - | - | 0.000 | 0.000 | 0.000 | 0.003 | - | - | | 0.120 |
| 13.000 | 0.000 | 0.000 | 0.00 | 0 | 1.9 | 7 | - | - | 0.000 | 0.000 | 0.000 | 2.02 | - | - | | | 0.000 | 0.000 | 0.000 | 0.003 | - | | 0.000 | 0.000 | 0.000 | 0.031 | - | - | | 0.130 |
| 14.000 | 0.000 | 0.000 | 0.00 | 0 | 1.0 | 3 | - | - | 0.000 | 0.000 | 0.000 | 1.16 | - | - | | | 0.000 | 0.000 | 0.000 | 0.061 | - | - | 0.000 | 0.000 | 0.000 | 0.170 | | - | | 0.140 |
| 15.000 | 0.000 | 0.000 | 0.00 | 0 | 0.35 | i4 | - | - | 0.000 | 0.000 | 0.000 | 0.537 | - | - | | | 0.000 | 0.000 | 0.000 | 0.381 | | 20 | 0.000 | 0.000 | 0.000 | 0.543 | - | - | | 0.150 |
| 16.000 | 0.000 | 0.000 | 0.00 | 0 | 0.06 | 7 | - | - | 0.000 | 0.000 | 0.000 | 0.195 | | - | | | 0.000 | 0.000 | 0.000 | 1.10 | | - | 0.000 | 0.000 | 0.000 | 1.20 | | - | | 0.160 |
| 17.000 | 0.000 | 0.000 | 0.00 | 0 | 0.00 |)7 | - | 33 | 0.000 | 0.000 | 0.000 | 0.052 | - | - | | | 0.000 | 0.000 | 0.000 | 2.05 | - | | 0.000 | 0.000 | 0.000 | 2.07 | | - | | 0.170 |
| 18.000 | 0.000 | 0.000 | 0.00 | 0 | 0.00 |)1 | - | - | 0.000 | 0.000 | 0.000 | 0.011 | | - | | | 0.000 | 0.000 | 0.000 | 3.05 | | - | 0.000 | 0.000 | 0.000 | 3.05 | - | - | | 0.180 |
| 19.000 | 0.000 | 0.000 | 0.00 | 0 | 0.00 |)1 | - | - | 0.000 | 0.000 | 0.000 | 0.002 | - | - | | | 0.000 | 0.000 | 0.000 | 4.05 | - | | 0.000 | 0.000 | 0.000 | 4.05 | | - | | 0.190 |
| 20.000 | 0.000 | 0.000 | 0.00 | 0 | 0.00 |)1 | - | - | 0.000 | 0.000 | 0.000 | 0.001 | | - | | | 0.000 | 0.000 | 0.000 | 5.05 | | - | 0.000 | 0.000 | 0.000 | 5.05 | | - | | 0.200 |
| 22.000 | 0.000 | 0.000 | 0.00 | 0 | 0.00 |)1 | | - | 0.000 | 0.000 | 0.000 | 0.001 | | - | | | 0.000 | 0.000 | 0.000 | 7.05 | | | 0.000 | 0.000 | 0.000 | 7.05 | - | - | | 0.220 |
| 24.000 | 0.000 | 0.000 | 0.00 | 0 | 0.00 |)1 | - | - | 0.000 | 0.000 | 0.000 | 0.001 | - | - | | | 0.000 | 0.000 | 0.000 | 9.05 | - | - | 0.000 | 0.000 | 0.000 | 9.05 | - | - | | 0.240 |
| | Totals: | | | | | | 0 | 33 | | | | | 0 | 0 | 0 | 0 | | | | | 0 | 20 | - | | | | 0 | 11 | 0 0 | _ |
| | Number | of Trades | : | | | | (|) | | | | | | 0 | | 0 | | | | | | 0.00 | | | | | | 0 | 0 | |

Year: 145 Trading Day No: 96 Section 7: Stock Options Friday, 24 May, 2024

OTE (CR)

| | Call Options | | | | | | | | | | | | Put Options | | | | | | | | | | | | | | |
|-------------------|---------------|------------|-------------|---------------|-------------|--------|---------------|---------------|-----------|-------------|------------------------|----------|---------------|----------------------|---------------|-----------|---------------|--------------------------|--------|---------------|---------------|------------------------|------------------------|--------|---------------|---------------------|---------------------|
| | June 2024 | | | | | | | | | | July 2024 | | | Other Months | | June 2024 | | | | | | | Other Months | | | | |
| Excerise Price | Open price | Price ma | x Price min | Last price Cl | osing price | Volume | Open Interest | Open price | Price max | Price min L | ast price Closing pric | e Volume | Open Interest | Volume Open Interest | Open price | Price ma | x Price min L | Last price Closing price | Volume | Open Interest | Open price | Price max Price min La | st price Closing price | Volume | Open Interest | Volume Open Interes | t Excerise Price |
| 9.200 | 0.000 | 0.000 | 0.000 | | 4.59 | - | - | | | | | - | - | | 0.000 | 0.000 | 0.000 | 0.001 | - | - | | | | - | - | | 0.092 |
| 9.600 | 0.000 | 0.000 | 0.000 | | 4.20 | - | - | 0.000 | 0.000 | 0.000 | 4.21 | | - | | 0.000 | 0.000 | 0.000 | 0.001 | - | | 0.000 | 0.000 0.000 | 0.001 | - | - | | 0.096 |
| 10.000 | 0.000 | 0.000 | 0.000 | | 3.80 | - | - | 0.000 | 0.000 | 0.000 | 3.81 | | - | | 0.000 | 0.000 | 0.000 | 0.001 | - | - | 0.000 | 0.000 0.000 | 0.001 | - | - | | 0.100 |
| 11.000 | 0.000 | 0.000 | 0.000 | | 2.80 | - | - | 0.000 | 0.000 | 0.000 | 2.82 | | - | | 0.000 | 0.000 | 0.000 | 0.001 | - | | 0.000 | 0.000 0.000 | 0.008 | - | - | | 0.110 |
| 12.000 | 0.000 | 0.000 | 0.000 | | 1.80 | - | - | 0.000 | 0.000 | 0.000 | 1.88 | | - | | 0.000 | 0.000 | 0.000 | 0.005 | - | - | 0.000 | 0.000 0.000 | 0.060 | - | - | | 0.120 |
| 13.000 | 0.000 | 0.000 | 0.000 | | 0.887 | - | - | 0.000 | 0.000 | 0.000 | 1.07 | | - | | 0.000 | 0.000 | 0.000 | 0.086 | - | - | 0.000 | 0.000 0.000 | 0.251 | - | - | | 0.130 |
| 14.000 | 0.000 | 0.000 | 0.000 | | 0.273 | - | - | 0.000 | 0.000 | 0.000 | 0.511 | | - | | 0.000 | 0.000 | 0.000 | 0.473 | - | 10 | 0.000 | 0.000 0.000 | 0.691 | - | - | | 0.140 |
| 15.000 | 0.000 | 0.000 | 0.000 | | 0.046 | - | - | 0.000 | 0.000 | 0.000 | 0.197 | | 3 | | 0.000 | 0.000 | 0.000 | 1.25 | - | | 0.000 | 0.000 0.000 | 1.38 | - | - | | 0.150 |
| 16.000 | 0.000 | 0.000 | 0.000 | | 0.004 | - | - | 0.000 | 0.000 | 0.000 | 0.061 | - | - | | 0.000 | 0.000 | 0.000 | 2.22 | - | - | 0.000 | 0.000 0.000 | 2.25 | | - | | 0.160 |
| 17.000 | 0.000 | 0.000 | 0.000 | | 0.002 | - | - | 0.000 | 0.000 | 0.000 | 0.016 | | - | | 0.000 | 0.000 | 0.000 | 3.22 | - | - | 0.000 | 0.000 0.000 | 3.22 | - | - | | 0.170 |
| 18.000 | 0.000 | 0.000 | 0.000 | | 0.002 | - | - | 0.000 | 0.000 | 0.000 | 0.003 | - | - | | 0.000 | 0.000 | 0.000 | 4.22 | - | - | 0.000 | 0.000 0.000 | 4.22 | | - | | 0.180 |
| 19.000 | 0.000 | 0.000 | 0.000 | | 0.001 | - | - | 0.000 | 0.000 | 0.000 | 0.001 | | - | | 0.000 | 0.000 | 0.000 | 5.22 | - | - | 0.000 | 0.000 0.000 | 5.22 | - | - | | 0.190 |
| 20.000 | 0.000 | 0.000 | 0.000 | | 0.001 | - | - | | | | | | - | | 0.000 | 0.000 | 0.000 | 6.22 | - | - | | | | - | - | | 0.200 |
| 22.000 | 0.000 | 0.000 | 0.000 | | 0.001 | - | - | | | | | - | - | | 0.000 | 0.000 | 0.000 | 8.22 | - | - | | | | - | - | | 0.220 |
| | Totals: | | | | | 0 | 0 | | | | | 0 | 3 | 0 0 | | | | | 0 | 10 | | | | 0 | 5 | 0 0 | _ |
| | Number | of Trades: | | | | | 0 | | | | | | 0 | 0 | | | | | | 0.00 | | | | | 0 | 0 | |

Year: 145 Trading Day No: 96 Section 7: Stock Options

Friday, 24 May, 2024

PIRAEUS FINANCIAL HOLD (CR)

| | Call Options | | | | | | | | | | | Put Options | | | | | | | | | | | | | | | | | | |
|-------------------|---------------|------------|---------------|------------------|-------------|-------------|--------------|---------------|-----------|--------------|-------------------------|--------------|---------------|----------------------|---------------|-----------|---------|--------------------|-------------|--------|---------------|---------------|-----------|--------------|------------------|-----------|-------|---------------|----------------------|-------------------|
| | June 2024 | | | | | | | | | | | Other Months | June 2024 | | | | | | July 2024 | | | | | Other Months | | | | | | |
| Excerise Price | Open price | Price max | Price min Las | ast price Closin | price Vo | Op olume | oen Interest | Open price | Price max | Price min La | ast price Closing price | Volume | Open Interest | Volume Open Interest | Open price | Price max | x Price | min Last price Clo | osing price | Volume | Open Interest | Open price | Price max | Price min L | ast price Closir | g price V | olume | Open Interest | Volume Open Interest | Excerise Price |
| 1.800 | 0.000 | 0.000 | 0.000 | 1.9 | 16 | - | - | | | | | | - | • | 0.000 | 0.000 | 0.0 | 00 | 0.001 | - | - | | | | | | - | | | 0.018 |
| 1.900 | 0.000 | 0.000 | 0.000 | 1.8 | 16 | - | - | | | | | - | - | | 0.000 | 0.000 | 0.0 | 00 | 0.001 | - | | | | | | | | - | | 0.019 |
| 2.000 | 0.000 | 0.000 | 0.000 | 1. | '6 | - | - | | | | | - | - | | 0.000 | 0.000 | 0.0 | 00 | 0.001 | - | | | | | | | | - | | 0.020 |
| 2.200 | 0.000 | 0.000 | 0.000 | 1.5 | i6 | - | - | | | | | - | - | | 0.000 | 0.000 | 0.0 | 00 | 0.001 | - | | | | | | | | - | | 0.022 |
| 2.400 | 0.000 | 0.000 | 0.000 | 1.3 | 16 | - | - | | | | | - | - | | 0.000 | 0.000 | 0.0 | 00 | 0.001 | - | | | | | | | | - | | 0.024 |
| 2.600 | 0.000 | 0.000 | 0.000 | 1.1 | 6 | - | - | | | | | - | - | | 0.000 | 0.000 | 0.0 | 00 | 0.001 | - | - | | | | | | - | - | | 0.026 |
| 2.800 | 0.000 | 0.000 | 0.000 | 0.9 | 65 | - | - | 0.000 | 0.000 | 0.000 | 0.970 | - | - | | 0.000 | 0.000 | 0.0 | 00 | 0.001 | - | | 0.000 | 0.000 | 0.000 | 0.0 | J01 | | - | | 0.028 |
| 3.000 | 0.000 | 0.000 | 0.000 | 0.7 | 65 | - | - | 0.000 | 0.000 | 0.000 | 0.774 | - | - | | 0.000 | 0.000 | 0.0 | 00 | 0.001 | - | | 0.000 | 0.000 | 0.000 | 0.0 | 005 | | - | | 0.030 |
| 3.200 | 0.000 | 0.000 | 0.000 | 0.5 | 67 | | - | 0.000 | 0.000 | 0.000 | 0.588 | - | - | | 0.000 | 0.000 | 0.0 | 00 | 0.002 | - | | 0.000 | 0.000 | 0.000 | 0.0 | 018 | | - | | 0.032 |
| 3.400 | 0.000 | 0.000 | 0.000 | 0.3 | 80 | - | - | 0.000 | 0.000 | 0.000 | 0.419 | - | - | | 0.000 | 0.000 | 0.0 | 00 | 0.015 | - | - | 0.000 | 0.000 | 0.000 | 0.0 | 049 | - | - | | 0.034 |
| 3.600 | 0.000 | 0.000 | 0.000 | 0.2 | 20 | - | - | 0.000 | 0.000 | 0.000 | 0.279 | - | - | | 0.000 | 0.000 | 0.0 | 00 | 0.054 | - | - | 0.000 | 0.000 | 0.000 | 0. | 108 | | - | | 0.036 |
| 3.800 | 0.000 | 0.000 | 0.000 | 0.1 | 07 | - | - | 0.000 | 0.000 | 0.000 | 0.172 | - | - | | 0.000 | 0.000 | 0.0 | 00 | 0.141 | - | - | 0.000 | 0.000 | 0.000 | 0.: | 201 | - | - | | 0.038 |
| 4.000 | 0.000 | 0.000 | 0.000 | 0.0 | 42 | - | - | 0.000 | 0.000 | 0.000 | 0.098 | - | - | | 0.000 | 0.000 | 0.0 | 00 | 0.277 | - | | 0.000 | 0.000 | 0.000 | 0.: | 327 | | - | | 0.040 |
| 4.400 | 0.000 | 0.000 | 0.000 | 0.0 | 03 | - | - | 0.000 | 0.000 | 0.000 | 0.025 | | - | | 0.000 | 0.000 | 0.0 | 00 | 0.641 | | - | 0.000 | 0.000 | 0.000 | 0.0 | 656 | | - | | 0.044 |
| 4.800 | 0.000 | 0.000 | 0.000 | 0.0 | 01 | | - | 0.000 | 0.000 | 0.000 | 0.005 | | - | | 0.000 | 0.000 | 0.0 | 00 | 1.04 | | | 0.000 | 0.000 | 0.000 | 1. | .04 | | - | | 0.048 |
| 5.200 | 0.000 | 0.000 | 0.000 | 0.0 | 01 | - | | 0.000 | 0.000 | 0.000 | 0.001 | - | | | 0.000 | 0.000 | 0.0 | 00 | 1.44 | - | | 0.000 | 0.000 | 0.000 | 1. | .44 | | - | | 0.052 |
| 5.600 | 0.000 | 0.000 | 0.000 | 0.0 | 01 | | - | 0.000 | 0.000 | 0.000 | 0.001 | | - | | 0.000 | 0.000 | 0.0 | 00 | 1.84 | | | 0.000 | 0.000 | 0.000 | 1. | .84 | | - | | 0.056 |
| 6.000 | 0.000 | 0.000 | 0.000 | 0.0 | 01 | - | - | 0.000 | 0.000 | 0.000 | 0.001 | - | - | | 0.000 | 0.000 | 0.0 | 00 | 2.24 | - | - | 0.000 | 0.000 | 0.000 | 2. | 24 | | - | | 0.060 |
| 6.400 | 0.000 | 0.000 | 0.000 | 0.0 | 01 | | | | | | | - | - | | 0.000 | 0.000 | 0.0 | 00 | 2.64 | | | | | | | | | - | | 0.064 |
| | Totals: | | | | | 0 | 0 | | | | | 0 | 0 | 0 0 | | | | | | 0 | 0 | | | | | | 0 | 0 | 0 0 | = |
| | Number | of Trades: | | | | 0 | | | | | | | 0 | 0 | | | | | | | 0.00 | | | | | | | 0 | 0 | |

Year: 145 Trading Day No: 96 Section 7: Stock Options Friday, 24 May, 2024

PPC (CR)

Totals:

Number of Trades:

(Contract Size: 100 Securities, Excercise Style: American, Physical Delivery)

0

| | Call Options | | | | | | | | | | Put Options | | | | | | | | | | | | | | | | | |
|-------------------|---------------|-----------|-------------|------------------|-----------------|--------|--------------|-----------------|------------|---------------|-----------------------|--------------|---------------------|----------------------|---------------|-----------|-----------|--------------------------|--------|---------------|---------------|-----------|-------------------|--------------------|--------|---------------|----------------------|-------------------|
| June 2024 | | | | | | | July 2024 | | | | | Other Months | er Months June 2024 | | | | July 2024 | | | | | | Other Months | | | | | |
| Excerise Price | Open price | Price max | Price min L | ast price Closin | ng price Vol | lume C | pen Interest | Open F price | rice max f | Price min Las | t price Closing price | Volume | Open Interest | Volume Open Interest | Open price | Price max | Price min | Last price Closing price | Volume | Open Interest | Open price | Price max | Price min Last pr | rice Closing price | Volume | Open Interest | Volume Open Interest | Excerise Price |
| 6.800 | 0.000 | 0.000 | 0.000 | 4 | .83 | - | | | | | | - | - | | 0.000 | 0.000 | 0.000 | 0.001 | - | - | | | | | - | - | | 0.068 |
| 7.200 | 0.000 | 0.000 | 0.000 | 4 | .43 | - | - | | | | | - | - | | 0.000 | 0.000 | 0.000 | 0.001 | - | - | | | | | - | - | | 0.072 |
| 7.600 | 0.000 | 0.000 | 0.000 | 4 | .03 | - | - | | | | | - | - | | 0.000 | 0.000 | 0.000 | 0.001 | - | | | | | | - | | | 0.076 |
| 8.000 | 0.000 | 0.000 | 0.000 | 3 | .63 | - | - | | | | | - | - | | 0.000 | 0.000 | 0.000 | 0.001 | - | - | | | | | - | - | | 0.080 |
| 8.400 | 0.000 | 0.000 | 0.000 | 3 | .23 | - | - | 0.000 | 0.000 | 0.000 | 3.25 | - | - | | 0.000 | 0.000 | 0.000 | 0.001 | - | | 0.000 | 0.000 | 0.000 | 0.001 | - | | | 0.084 |
| 8.800 | 0.000 | 0.000 | 0.000 | 2 | .83 | - | - | 0.000 | 0.000 | 0.000 | 2.85 | - | | | 0.000 | 0.000 | 0.000 | 0.001 | - | - | 0.000 | 0.000 | 0.000 | 0.004 | - | - | | 0.088 |
| 9.200 | 0.000 | 0.000 | 0.000 | 2 | .44 | - | - | 0.000 | 0.000 | 0.000 | 2.46 | - | | | 0.000 | 0.000 | 0.000 | 0.001 | - | - | 0.000 | 0.000 | 0.000 | 0.010 | - | - | | 0.092 |
| 9.600 | 0.000 | 0.000 | 0.000 | 2 | .04 | - | - | 0.000 | 0.000 | 0.000 | 2.08 | - | | | 0.000 | 0.000 | 0.000 | 0.004 | - | - | 0.000 | 0.000 | 0.000 | 0.028 | - | - | | 0.096 |
| 10.000 | 0.000 | 0.000 | 0.000 | 1 | .65 | - | - | 0.000 | 0.000 | 0.000 | 1.71 | - | - | | 0.000 | 0.000 | 0.000 | 0.015 | - | - | 0.000 | 0.000 | 0.000 | 0.061 | - | - | | 0.100 |
| 11.000 | 0.000 | 0.000 | 0.000 | 0. | 794 | - | 5 | 0.000 | 0.000 | 0.000 | 0.929 | - | - | | 0.000 | 0.000 | 0.000 | 0.156 | - | - | 0.000 | 0.000 | 0.000 | 0.275 | - | - | | 0.110 |
| 12.000 | 0.000 | 0.000 | 0.000 | 0. | 258 | - | 18 | 0.000 | 0.000 | 0.000 | 0.405 | - | | | 0.000 | 0.000 | 0.000 | 0.621 | - | - | 0.000 | 0.000 | 0.000 | 0.751 | - | - | | 0.120 |
| 13.000 | 0.000 | 0.000 | 0.000 | 0. | 054 | - | 3 | 0.000 | 0.000 | 0.000 | 0.144 | - | 10 | | 0.000 | 0.000 | 0.000 | 1.42 | - | - | 0.000 | 0.000 | 0.000 | 1.49 | - | - | | 0.130 |
| 14.000 | 0.000 | 0.000 | 0.000 | 0. | 007 | - | - | 0.000 | 0.000 | 0.000 | 0.041 | - | - | | 0.000 | 0.000 | 0.000 | 2.38 | - | - | 0.000 | 0.000 | 0.000 | 2.40 | - | - | | 0.140 |
| 15.000 | 0.000 | 0.000 | 0.000 | 0. | 001 | - | - | 0.000 | 0.000 | 0.000 | 0.010 | - | - | | 0.000 | 0.000 | 0.000 | 3.38 | - | - | 0.000 | 0.000 | 0.000 | 3.38 | - | - | | 0.150 |
| 16.000 | 0.000 | 0.000 | 0.000 | 0. | 001 | | - | 0.000 | 0.000 | 0.000 | 0.002 | - | - | | 0.000 | 0.000 | 0.000 | 4.38 | - | | 0.000 | 0.000 | 0.000 | 4.38 | - | | | 0.160 |
| 17.000 | 0.000 | 0.000 | 0.000 | 0. | 001 | | - | 0.000 | 0.000 | 0.000 | 0.001 | - | - | | 0.000 | 0.000 | 0.000 | 5.38 | - | | 0.000 | 0.000 | 0.000 | 5.38 | - | - | | 0.170 |
| 18.000 | 0.000 | 0.000 | 0.000 | 0. | 001 | - | - | | | | | | - | | 0.000 | 0.000 | 0.000 | 6.38 | | - | | | | | | - | | 0.180 |

0.00

0

| | | | M | ultilateral Trar | nsactions[1] | | Bilateral | Transactions[2] | Stock Borrowing through OTC (volume)[3] | | |
|------------------|--------------------------------|------------------|-----------------|---------------------|---------------------|---------------------|---------------------|---------------------|-----------------------------------------|--|--|
| Lending Products | Underlying Title | Open Interest[5] | Volume(Offered) | Average Weighted | Transactions volume | Average Weighted | Transactions Volume | Average Weighted | Transactions Volume | | |
| ADMIEBOR | ADMIE (IPTO) HOLDING S.A. (CR) | | | | 561 | 4.88% | *** | | 202,364 | | |
| AEGNBOR | AEGEAN AIRLINES (CR) | | | | | | | | 302,954 | | |
| AETFBOR | ALPHA ETF FTSE Athex Large Cap | | | | | | | | | | |
| ALPHABOR | ALPHA SERVICES HOLD (CR) | | | | | | | | 62,496,501 | | |
| ALMYBOR | ALUMIL (CR) | | | | | | | | | | |
| AIABOR | ATHENS INTL AIRPORT (CR) | | | | 561 | 5.55% | 6,000 | 6.50% | | | |
| ACAGBOR | AUSTRIACARD (CB) | | | | | | | | | | |
| OTOELBOR | AUTOHELLAS SA (CR) | 2,589 | | | | | | | 92,389 | | |
| AVAXBOR | AVAX S.A. (CR) | | | | | | | | | | |
| EEEBOR | CC HBC AG (CR) | 1,154 | | | | | | | 77,221 | | |
| CENERBOR | CENERGY HOLDINGS (CB) | | | | | | | | 53,341 | | |
| DIMANDBOR | DIMAND (CR) | | | | | | | | 90,674 | | |
| ELLAKTORBOR | ELLAKTOR (CR) | 2,681 | | | | | | | 54,365 | | |
| ELHABOR | ELVALHALCOR (CR) | 3,134 | | | | | | | 66,687 | | |
| EPSILBOR | EPSILON NET (CR) | | | | | | | | 8,700 | | |
| EUROBBOR | EUROBANK HOLDINGS (CR) | 116,211 | | | 2,700 | 4.88% | | | 52,129,925 | | |
| EYDAPBOR | EYDAP S.A. (CR) | 845 | | | | | | | 236,048 | | |
| FOYRKBOR | FOURLIS (CR) | 230 | | | | | | | 23,297 | | |
| GEKTERNABOR | GEK TERNA (CR) | | | | | | | | 3,698 | | |
| SARBOR | GR. SARANTIS S.A. (CR) | 1,042 | | | | | | | 31,554 | | |
| EXAEBOR | HELLENIC EXCHANGES-A.S.E. (CR) | | | | | | | | 152,047 | | |
| ELPEBOR | HELLENIQ ENERGY (CR) | | | | | | | | 588,814 | | |
| INTEKBOR | IDEAL HOLDINGS (CR) | | | | | | | | 19,855 | | |
| INTRKBOR | INTRACOM HOLDINGS (CR) | | | | | | | | 241 | | |
| INKATBOR | INTRAKAT (CR) | | | | | | | | 168,695 | | |
| INLOTBOR | INTRALOT (CR) | | | | | | | | 1,058,217 | | |
| BELABOR | JUMBO SA (CR) | 2,648 | | | | | | | 195,735 | | |
| KRIBOR | KRI-KRI S.A. (CR) | | | | | | | | 140 | | |
| LAMDABOR | LAMDA DEVELOPMENT SA (CR) | | | | | | | | 223,277 | | |
| LAVIBOR | LAVIPHARM SA (CR) | | | | | | | | | | |
| MIGBOR | MIG (CR) | 1,992 | | | | | | | 40,179 | | |

Stock Lending Notes

- [1] Multilateral contracts Lending or Borrowing as per Methods 8-1, 8-2 and 8-3-3 (According to ATHEX BoD Resolution No.17)
- [2] Billateral Contracts Lending or Borrowing as per Methods 8-3-1 and 8-3-2 (According to ATHEX BoD Resolution No.20)
- [3] The information concerning OTC Stock Borrowing Transactions is based on the statements of the Dematerialised Securities System (DSS) operators involved and refers to volumes that have been registered up until the previous working day.
- [4] Average Price (Volume weighted)
- [5] The Data concerning Open Interest before the start of trading session

Hellenic Exchanges – Athens Stock Exchange S.A. Sales & Business Development Division

| | | | Mu | ıltilateral Tran | sactions[1] | | Bilateral | Transactions[2] | Stock Borrowing through OTC (volume)[3] |
|------------------|-------------------------------|------------------|-----------------|---------------------|---------------------|---------------------|---------------------|---------------------|-----------------------------------------|
| Lending Products | Underlying Title | Open Interest[5] | Volume(Offered) | Average Weighted | Transactions volume | Average Weighted | Transactions Volume | Average Weighted | Transactions Volume |
| MOHBOR | MOTOR OIL (CR) | 18,705 | | | | | *** | | 405,480 |
| MYTILBOR | MYTILINEOS (CR) | 5,362 | | | | | | | 169,259 |
| ETEBOR | NATIONAL BANK (CR) | 53,000 | | | | | | | 12,628,106 |
| OPAPBOR | OPAP (CR) | 13,216 | | | | | | | 1,795,033 |
| OPTIMABOR | OPTIMA BANK (CR) | 22,701 | | | | | | | |
| HTOBOR | OTE (CR) | | | | | | | | 1,627,854 |
| PPABOR | P.P.A. S.A. (CR) | 4,500 | | | | | | | 65,287 |
| TPEIRBOR | PIRAEUS FINANCIAL HOLD (CR) | | | | | | | | 10,731,662 |
| PPCBOR | PPC (CR) | 2,000 | | | | | *** | | 2,778,881 |
| PREMIABOR | PREMIA (CR) | | | | | | | | |
| PROFBOR | PROFILE SA (CR) | | | | | | | | 5,000 |
| QUESTBOR | QUEST HOLDINGS (CR) | 391 | | | | | | | 11,331 |
| OLYMPBOR | TECHNICAL OLYMPIC SA (CR) | | | | | | | | |
| TENERGYBOR | TERNA ENERGY (CR) | | | | | | | | 388,175 |
| EYAPSBOR | THESSALONIKA WATER & SEWERAGE | | | | | | | | |
| PLATBOR | THRACE PLASTICS SA (CR) | | | | | | | | 1,596 |
| TITCBOR | TITAN CEMENT (CB) | 6,394 | | | | | | | 216,565 |
| VIOBOR | VIOHALCO SA/NV (CB) | 744 | | | | | | | |

Stock Lending Notes

- [1] Multilateral contracts Lending or Borrowing as per Methods 8-1, 8-2 and 8-3-3 (According to ATHEX BoD Resolution No.17)
- [2] Billateral Contracts Lending or Borrowing as per Methods 8-3-1 and 8-3-2 (According to ATHEX BoD Resolution No.20)
- [3] The information concerning OTC Stock Borrowing Transactions is based on the statements of the Dematerialised Securities System (DSS) operators involved and refers to volumes that have been registered up until the previous working day.
- [4] Average Price (Volume weighted)
- [5] The Data concerning Open Interest before the start of trading session

Hellenic Exchanges – Athens Stock Exchange S.A. Sales & Business Development Division

Section 7, 2/2

Daily Official List
Appendix A: Sectors codification for listed companies

Year: 145 Trading Day No: 96

Friday, 24 May, 2024

Sectors codification for listed companies

| | · · · · · · · · · · · · · · · · · · · | | |
|----------|----------------------------------------|----------|-------------------------------------|
| 12003 - | ETF | 10101010 | Computer Services |
| 10101015 | Software | 10102030 | Computer Hardware |
| 15101010 | Telecommunications Equipment | 15102015 | Telecommunications Services |
| 20101010 | Health Care Facilities | 20101025 | Health Care Services |
| 20102010 | Medical Equipment | 20103015 | Pharmaceuticals |
| 30101010 | Banks | 30202000 | Diversified Financial Services |
| 30202010 | Asset Managers & Custodians | 30202015 | Investment Services |
| 30204000 | Closed End Investments | 30302010 | Full Line Insurance |
| 30302015 | Insurance Brokers | 30302025 | Property and Casualty Insurance |
| 35101010 | Real Estate Holding and Development | 35101015 | Real Estate Services |
| 35102000 | Diversified REITs | 35102030 | Office REITs |
| 35102045 | Retail REITs. | 40201040 | Rental & Leasing Services: Consumer |
| 40202010 | Home Construction | 40202015 | Household Furnishings |
| 40202020 | Household Appliance | 40203040 | Electronic Entertainment |
| 40204020 | Clothing & Accessories | 40301010 | Entertainment |
| 40301030 | Publishing | 40301035 | Radio & TV Broadcasters |
| 40401010 | Diversified Retailers | 40401020 | Apparel Retailers |
| 40401025 | Home Improvement Retailers | 40401030 | Specialty Retailers |
| 40501010 | Airlines | 40501015 | Travel & Tourism |
| 40501020 | Casinos & Gambling | 40501025 | Hotels & Motels |
| 45101015 | Distillers & Vintners | 45101020 | Soft Drinks |
| 45102010 | Farming Fishing Ranching & Plantations | 45102020 | Food Products |
| 45103010 | Tobacco | 45201010 | Food Retailers & Wholesalers |
| 45201020 | Personal Products | 50101010 | Construction |
| 50101020 | Building Roof/Wallboard and Plumbing | 50101030 | Cement |
| 50101035 | Building Materials: Other | 50202010 | Electrical Components |
| 50203015 | Plastics | 50203030 | Containers & Packaging |
| 50204000 | Machinery: Industrial | 50204020 | Machinery: Construction & Handling |
| 50205010 | Industrial Suppliers | 50205020 | Back Office Support HR & Consulting |
| 50205030 | Forms & Bulk Printing Services | 50206015 | Commercial Vehicles & Parts |
| 50206030 | Marine Transportation | 50206060 | Transportation Services |
| 55101000 | Diversified Materials | 55101020 | Textile Products |
| 55102000 | General Mining | 55102010 | Iron & Steel |
| 55102015 | Metal Fabricating | 55102035 | Aluminum |
| 60101020 | Oil Refining and Marketing | 65101010 | Alternative Electricity |
| 65101015 | Conventional Electricity | 65102000 | Multi-Utilities |
| 65102030 | Water | | |
| | | | |

