
Hellenic Exchanges – Athens Stock Exchange S.A.



Tuesday, 23 January, 2024 Year: 145 Trading Day No: 16





Daily Official List

Year: 145 Trading Day No: 16

Tuesday, 23 January, 2024

Disclaimer:

Hellenic Exchanges-Athens Stock Exchange S.A endeavours to ensure that the data and other material ("Information") presented on the Daily Official List are accurate and complete, but it is not liable for any errors or omissions of data or /and for the accuracy, credibility, updating and completeness of the aforesaid information nor it has any liability arising directly or indirectly from the use of the above Information.

The Company is not liable for the accuracy of the data included in listed companies' announcements. Only the sender of such an announcement is fully and solely liable for any infringement of third party's rights from the content of such announcement, All contents of the Daily Official List are provided only for information purposes and do not constitute investment advice or solicitation to invest in securities or other products listed for trading on the Exchange.

You acknowledge and agree that the Company is the owner of any property rights related to any Information appearing on the Daily Official List including intellectual property rights copyright, trademarks, etc.

The above data are a property of the Hellenic Exchanges-Athens Exchange and are copyright protected. Users are forbidden to reproduce, modify, copy, sale, transmit or redistribute, by all reproduction means and methods, part or the whole of the above data, without reference to their source.

The commercial exploitation of these data is, also, forbidden by third parties. Hellenic Exchanges-Athens Exchange does not carry any responsibility, direct or indirect, derived from usage or accidental alteration of the above data when used by third parties.

Hellenic Exchanges – Athens Stock Exchange S.A.

110 Athinon Ave.,10442 Athens, Tel: (210) 33.66.800, Fax: (210) 32.13.938 www.athexgroup.gr

Thessalonica Stock Exchange Center (T.S.E.C)

Athex Members Guarantee Fund

16-18 Katouni Str., Thessalonica 546 25 Tel: (2310) 567.667, Fax: (2310) 530.545

14-16 Fidiou Str., Athens 106 78, Tel: (210) 33.04.682, Fax: (210) 33.04.155

Hellenic Republic Capital Market Commission

1 Kolokotroni Str. & 1 Stadiou Str., Athens 10562 Tel: (210) 33.77.100 Fax: (210) 33.77.173

Hellenic Exchanges – Athens Stock Exchange S.A. Sales & Business Development Division

Daily Official List

Year: 145 Trading Day No: 16

Tuesday, 23 January, 2024

Table of Contents

Section 1: Statistical Figures of Securities, Derivatives and Lending

Summary of Markets

Athex Indices

Analytic Figures for Athex Market's Boards and Categories

Trading Details by Athex Sectors and Financial Instruments (ETFs)

Top 10 best & worst performing Shares

Derivatives Summary

Section 2: Analytic Figures of Shares Transactions

Analytic Figures of Shares Transactions

Shares' Notes

Section 3: Figures of Securities Transactions

Securities Blocks Details

Shares Rights Details

Stock Borrowing

Forced Sales Details

Forced Sales Registered Shares

Exchange Traded Funds (ETFs) Characteristics

Section 5: Bonds traded in Fixed Income Assets Market

Convertible Corporate Bonds - Regulated Market

Non Convertible Corporate Bonds - Regulated Market

Government Bonds

Treasury Bills & Zero Coupon Government Bonds

Government Bonds Traded with the Open Outcry Method

State Banks Bonds

Section 6: Additional Infos

Athex & ATHEXClear Members List

List of Stocks under Market Making operations

Section 7: Derivatives Market Analytic Figures

Index Futures

Stock Futures

Index Options

Stock Options

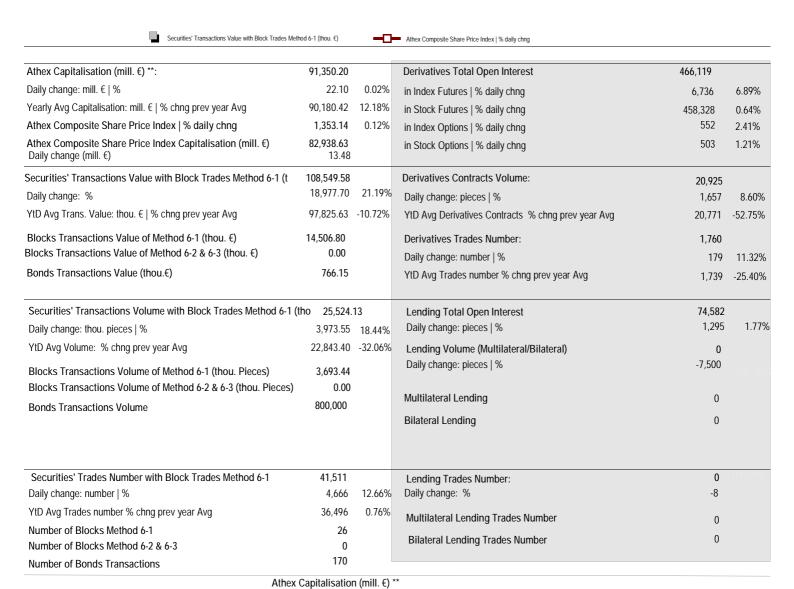
Stock Lending Analytic Figures


Appendix A: Sectors codification for listed companies

Section codification follows the corresponding from the Greek version of Daily Official List for reference purposes.

Summary of Markets









Athex Composite Share Price Index at 22/01/2024

Daily Fluctuation of Athex Composite Share Price Index at 23/01/2024

Athex Indices									
Index name	23/01/2024	22/01/2024	pts.	%	Min	Max	Year min	Year max	Year change
Athex Composite Share Price Index	1,353.14 #	1,351.56	1.58	0.12%	1,349.57	1,359.36	1,293.14	1,359.36	4.64% #
Athex Composite Index Total Return Index	2,467.25 #	2,464.36	2.89	0.12%	2,460.73	2,478.58	2,355.44	2,478.58	4.75% #
Athex ESG Index	1,552.28 #	1,551.19	1.09	0.07%	1,546.98	1,559.25	1,471.77	1,559.25	5.47% #
ATHEX Alternative Market Price Index	10,356.47 #	10,255.00	101.47	0.99%	10,211.03	10,701.55	9,352.11	10,701.55	10.74% #
FTSE/Athex Large Cap	3,300.88 #	3,298.03	2.85	0.09%	3,289.10	3,315.76	3,122.79	3,315.76	5.70% #
FTSE/Athex Mid Cap Index	2,294.74 #	2,287.45	7.29	0.32%	2,284.53	2,308.36	2,212.15	2,316.61	1.95% #
FTSE/ATHEX High Dividend Yield Index	3,901.33 #	3,872.26	29.07	0.75%	3,864.37	3,911.99	3,752.57	3,911.99	3.45% #
FTSE/Athex Market Index	787.19 #	786.74	0.45	0.06%	784.72	790.86	746.82	790.86	5.41% #
FTSE/Athex Banks	1,142.77 Œ	1,145.60	-2.83	-0.25%	1,134.64	1,153.66	1,057.67	1,155.14	7.64% #
FTSE/ATHEX TECHNOLOGY & TELECOMMUNICAT	5,091.99 #	5,060.50	31.49	0.62%	5,056.18	5,116.08	4,915.95	5,144.65	0.39% #
FTSE/ATHEX FINANCIAL SERVICES	5,392.41 Œ	5,404.30	-11.89	-0.22%	5,355.45	5,443.69	4,996.31	5,448.34	7.54% #
FTSE/ATHEX REAL ESTATE	5,017.70 #	5,006.62	11.08	0.22%	4,989.37	5,051.33	4,900.32	5,120.52	1.15% #
FTSE/ATHEX CONSUMER DISCRETIONARY	5,270.62 #	5,244.70	25.92	0.49%	5,213.55	5,292.99	4,993.33	5,292.99	5.08% #
FTSE/ATHEX CONSUMER STAPLES	5,212.25 Œ	5,273.60	-61.35	-1.16%	5,212.25	5,287.26	5,069.68	5,344.07	2.43% #
FTSE/ATHEX INDUSTRIALS	5,256.98 #	5,231.52	25.46	0.49%	5,231.52	5,275.09	5,044.08	5,351.66	3.45% #
FTSE/ATHEX BASIC MATERIALS	5,413.92 Œ	5,420.94	-7.02	-0.13%	5,402.46	5,473.15	4,869.63	5,631.11	11.18% #
FTSE/ATHEX ENERGY & UTILITIES	5,286.49 #	5,269.06	17.43	0.33%	5,249.93	5,299.93	4,987.63	5,299.93	5.99% #
Athex All Share Index	315.22 #	315.15	0.07	0.02%	315.22	315.22	304.60	315.22	4.38% #
Hellenic Mid & Small Cap Index	2,005.02 #	2,000.90	4.12	0.21%	1,999.51	2,012.32	1,929.00	2,022.22	3.94% #
FTSE/Athex Large Cap Total Return	5,465.49 #	5,460.77	4.72	0.09%			5,201.70	5,465.49	5.77% #
FTSE/Athex Mid Cap Total Return	3,090.38 #	3,080.56	9.82	0.32%			3,005.84	3,090.38	1.95% #
MSCI GREECE REBASED	5,328.94 #	5,321.11	7.83	0.15%	5,301.60	5,352.62	4,984.69	5,352.62	6.91% #
Hellenic Corporate Bond Index	130.28 #	130.11	0.16	0.12%			129.54	130.28	0.49% #
Hellenic Corporate Bond Price Index	90.88 #	90.79	0.09	0.09%			90.52	90.97	0.25% #

Note 1: FTSE/Med 100, Hellenic Corporate Bond Price Index and Hellenic Corporate Bond Index closing prices refer to the previous trading day of 19/01/2024.

Note 2: The Hellenic Mid & Small Cap Index is a Customized index calculated by the Athens Exchange.

Analytic Figures for Athex Market's Boards and Categories

	Total Traded Securities	Main Market	Surveillance	xchange Traded Funds (ETFs)	
Totals	124	116	7	1	
Gain / Lose / Same:	52 / 51 / 21	50 / 49 / 17	2/1/4	0/1/0	
Athex Capitalisation (mill. €) **	91,350.20	91,265.24	84.96		
Daily Average Trans/ons Value(thou.€)	97,825.63	97,545.65	29.15	277.24	
Transactions Value	108,549.58	108,366.28	64.54	118.75	
Main Board:	94,042.78	93,859.48	64.54	118.75	
Blocks Board 6_2_3:	14,506.80	14,506.80	0.00	0.00	
Forced Sales Board:	0.00	0.00	0.00	0.00	
Special Terms Board:	0.00	0.00	0.00	0.00	
Daily Average Transactions Volume	22,843,397	22,522,255	325,397	8,507	
Transactions Volume	25,524,132	25,272,957	247,611	3,564	
Main Board:	21,830,693	21,579,518	247,611	3,564	
Blocks Board 6_2_3:	3,693,439	3,693,439	0	0	
Forced Sales Board:	0	0	0	0	
Special Terms Board:	0	0	0	0	
Daily Average Number of Trades	36,496	36,369	55	72	
Number of Trades	41,511	41,389	79	43	
Main Board:	41,485	41,363	79	43	
Blocks Board 6_2_3:	26	26	0	0	
Forced Sales Board:	0	0	0	0	
Special Terms Board:	0	0	0	0	

Trading Details by Athex Sectors and Financial Instruments (ETFs)

Code	Sectors	Gain / Lose / Same	Number of Trades	Transactions Volume	Transactions Value	% of Total Trans. Value
3010 -	Banks	4/3/0	13,020	14,738,572	38,818,754.80	35.76%
5510 -	Basic Resources	5/6/4	1,213	396,565	1,364,468.70	1.26%
5010 -	Construction & Materials	6/6/2	3,719	1,056,292	5,013,723.36	4.62%
4020 -	Consumer Products & Services	4/1/3	358	111,005	372,867.00	0.34%
6010 -	Energy	3/1/0	2,105	507,554	5,082,089.91	4.68%
12000 -	Financial Instruments	0/1/0	43	3,564	118,751.72	0.11%
3020 -	Financial Services	2/1/2	696	174,914	959,226.02	0.88%
4510 -	Food Beverage & Tobacco	1/3/3	203	31,316	383,629.26	0.35%
2010 -	Health Care	1/2/0	262	215,921	181,974.75	0.17%
5020 -	Industrial Goods & Services	8/8/0	1,387	540,215	2,215,905.81	2.04%
3030 -	Insurance	0/1/0	91	12,640	64,511.38	0.06%
4030 -	Media	0/1/0	21	50,826	24,726.64	0.02%
4520 -	Personal Care, Drug & Grocery Stores	0/2/0	240	30,465	228,317.55	0.21%
3510 -	Real Estate	5/2/5	1,492	399,546	1,667,907.44	1.54%
4040 -	Retail	3/2/0	2,914	829,379	10,909,643.24	10.05%
1010 -	Technology	4/5/1	2,091	792,191	2,641,022.59	2.43%
1510 -	Telecommunications	1/1/0	1,933	395,610	5,141,282.88	4.74%
4050 -	Travel & Leisure	3/2/0	2,381	3,537,068	7,388,797.88	6.81%
6510 -	Utilities	2/3/1	7,342	1,700,489	25,971,978.41	23.93%

Top 10 best & worst performing Shares

Main Market												
With positive Price change	Closing price	change	With negative Price change	Closing price	change							
KEKROPS SA (CR)	1.79	4.68% #	FIERATEX SA (CR)	0.4	-6.32% Œ							
ALPHA REAL ESTATE SA(CR)	9.8	4.26% #	VARVERIS - MODA BAGNO SA (CR)	2.62	-5.75% Œ							
REVOIL (CR)	1.9	3.26% #	AVE (CR)	0.471	-3.68% Œ							
INTRACOM HOLDINGS (CR)	3.52	2.92% #	EVROFARMA SA (CR)	1.36	-3.55% Œ							
INTERWOOD-XYLEMPORIA (CR)	0.35	2.64% #	MINERVA KNITWEAR (CR)	0.695	-3.47% Œ							
THRACE PLASTICS SA (CR)	4.18	2.20% #	QUALITY & RELIABILITY SA (CR)	0.8	-2.68% Œ							
PPC (CR)	12.48	1.96% #	VOYATZOGLOU (CR)	2.34	-2.50% Œ							
KORDELLOS BROS SA (CR)	0.636	1.92% #	ELLAKTOR (CR)	2.5	-2.34% Œ							
FLEXOPACK SA (CR)	8.05	1.90% #	PAPOUTSANIS (CR)	2.21	-2.21% Œ							
CENERGY HOLDINGS (CB)	7.31	1.81% #	GR. SARANTIS S.A. (CR)	8.51	-2.18% Œ							
With the highest Transactions Value	Value (thou. €)	change	With the highest Transactions Volume	Volume	change							
PPC (CR)	14,250.92	1.96% #	ALPHA SERVICES HOLD (CR)	4,952,387	1.69% #							
PIRAEUS FINANCIAL HOLD (CR)	13,623.05	0.12% #	EUROBANK HOLDINGS (CR)	4,484,900	-1.48% Œ							
NATIONAL BANK (CR)	9,253.57	-0.58% Œ	PIRAEUS FINANCIAL HOLD (CR)	3,937,672	0.12% #							
JUMBO SA (CR)	8,983.43	1.36% #	INTRALOT (CR)	3,262,124	1.04% #							
MYTILINEOS (CR)	7,938.28	-0.25% Œ	: NATIONAL BANK (CR)	1,345,458	-0.58% Œ							
EUROBANK HOLDINGS (CR)	7,894.39	-1.48% Œ	PPC (CR)	1,145,494	1.96% #							
ALPHA SERVICES HOLD (CR)	7,889.64	1.69% #	FOURLIS (CR)	475,467	0.51% #							
OTE (CR)	5,123.79	0.31% #	HELLENIQ ENERGY (CR)	402,413	0.42% #							
INTRALOT (CR)	3,795.15	1.04% #	OTE (CR)	393,373	0.31% #							
TERNA ENERGY (CR)	3,461.72	-2.04% Œ	JUMBO SA (CR)	337,649	1.36% #							

Note: Stocks that are not included in the "Under Supervision" category, and the transactions value is more than 10,000 €.

Derivatives Summary

	Number of Trades	Volume	Open Interest
Index Futures	135	571	6,736
FTSE/Athex Banks	4	40	1,376
FTSE/Athex Large Cap	131	531	5,277
MSCI GREECE REBASED	0	0	83
Stock Futures	1,608	20,304	458,328
ADMIE (IPTO) HOLDING S.A. (CR)	11	88	24,580
AEGEAN AIRLINES (CR)	24	149	6,954
ALPHA SERVICES HOLD (CR)	188	7,774	165,963
AUTOHELLAS SA (CR)	0	0	226
AVAX S.A. (CR)	77	93	1,171
CC HBC AG (CR)	1	1	295
CENERGY HOLDINGS (CB)	39	249	4,652
ELLAKTOR (CR)	21	81	1,899
ELVALHALCOR (CR)	14	46	4,293
EUROBANK HOLDINGS (CR)	50	1,383	29,115
EYDAP S.A. (CR)	4	13	3,843
FOURLIS (CR)	38	117	1,141
GEK TERNA (CR)	58	203	8,850
HELLENIC EXCHANGES-A.S.E. (CR)	50	725	8,316
HELLENIQ ENERGY (CR)	68	242	5,590
INTRACOM HOLDINGS (CR)	155	997	6,979
INTRAKAT (CR)	35	134	3,590
JUMBO SA (CR)	36	124	950
LAMDA DEVELOPMENT SA (CR)	0	0	6,125
MIG (CR)	0	0	80
MOTOR OIL (CR)	12	84	500
MYTILINEOS (CR)	38	129	3,537
NATIONAL BANK (CR)	97	1,441	17,295
OPAP (CR)	14	116	1,370
OPTIMA BANK (CR)	0	0	80
OTE (CR)	20	97	8,318
P.P.A. S.A. (CR)	2	2	113
PIRAEUS FINANCIAL HOLD (CR)	207	3,908	91,355
PPC (CR)	242	1,689	29,246
QUEST HOLDINGS (CR)	2	10	108
TERNA ENERGY (CR)	72	279	16,895
TITAN CEMENT (CB)	7	9	405
VIOHALCO SA/NV (CB)	26	121	4,494
Index Options	11	30	552
FTSE/Athex Large Cap	11	30	552
Stock Options	6	20	503
ALPHA SERVICES HOLD (CR)	0	0	0
NATIONAL BANK (CR)	0	0	246
OPAP (CR)	0	0	167
OTE (CR)	3	10	6
PIRAEUS FINANCIAL HOLD (CR)	0	0	20
PPC (CR)	3	10	64
Total Derivatives Traded	1,760	20,925	466,119
Total Delivatives Haucu	1,700	20,925	400,119

Tuesday, 23 January, 2024

Number of Outstanding Securities Nominal Value		idends [1] 2022 20	Date of Last Coupo 223 Dividend [2] Right	No	te Shares	Closing price	% change	Previous closing price/date	Open price	Price Price Last A min max price p		Last Ask [7]	P/E after tax	Year	Volume	Frades 1	Fransactions Value[8]	Company Mkt Value (thou. €)		w Year high	Sector[4]
Main Market - H	ligh L	iquidit	ty Class																		
2,351,697,671 0.290			07/04/2008 18/04/	/2017 -	ALPHA SERVICES HOLD (CR)	1.595	1.69 p	1.5685 22/01/2024	1.572	1.569 1.605 1.595	1.593 250@1.59	14559@1.60			4,952,387	2,970	7,889,643.6	6 3,750,957.79	1.524	1.622	30101010
36,353,868 1.00		(0.025)	10/07/2023 21/08/	/2023 -	AUSTRIACARD (CB)	6	-1.64 Œ	6.1 22/01/2024	6.15	6 6.3 6	6.11 1055@5.95	767@6.00			24,782	122	151,428.3	0 218,123.21	5.95	6.65	10101010
48,624,764 0.080	0.46	0.65	24/04/2023 05/12/	/2022 -	AUTOHELLAS SA (CR)	13.6	$0.30\mathbf{p}$	13.56 22/01/2024	13.6	13.54 13.82 13.6	13.64 654@13.54	200@13.66			23,072	190	314,706.7	6 661,296.79	12.78	13.98	40201040
190,162,681		0.05	19/06/2023 07/12/	/2016 -	CENERGY HOLDINGS (CB)	7.31	1.81 p	7.18 22/01/2024	7.23	7.16 7.44 7.31	7.307 79@7.28	143@7.32			203,332	589	1,485,807.2	9 1,390,089.20	6.89	7.65	50202010
372,977,222 6.70	0.71	0.78	25/05/2023 29/04/	/2013 -	CC HBC AG (CR)	27.2	-0.69 Œ	27.39 22/01/2024	27.3	27.11 27.46 27.2	27.349 47@27.20	1@27.30			10,691	101	292,393.1	710,144,980.44	26.4	27.7	45101020
3,716,479,777 0.220			02/05/2008 20/05/	/2019 -	EUROBANK HOLDINGS (CR)	1.7595	-1.48 Œ	1.786 22/01/2024	1.786	1.741 1.7895 1.7595	1.76 1439@1.76	39105@1.76			4,484,900	2,528	7,894,393.0	8 6,539,146.17	1.599 1.	.7895	30101010
305,635,185 2.18	0.1	0.3	0.3 10/01/2024 01/10/	/2003 -	HELLENIQ ENERGY (CR)	7.17	0.42 p	7.14 22/01/2024	7.14	7.13 7.25 7.17	7.183 489@7.16	103@7.17			402,413	1,138	2,890,400.7	4 2,191,404.28	7.03	7.49	60101020
83,600,000 0.760			03/07/2007 17/07/	/2023 -	INTRACOM HOLDINGS (CR)	3.52	2.92 p	3.42 22/01/2024	3.47	3.39 3.575 3.52	3.521 4@3.49	539@3.52			330,140	859	1,162,516.6	3 294,272.00	3.14	3.575	10101010
160,523,985 0.300			12/08/2008 30/12/	/2022 -	INTRAKAT (CR)	4.945	-1.10 Œ	5 22/01/2024	5.03	4.915 5.1 4.945	4.977 2132@4.93	1106@4.95			248,362	637	1,236,157.9	9 793,791.11	4.46	5.1	50101010
136,059,759 0.880	0.77	0.322	23/11/2023 05/03/	/2014 -	JUMBO SA (CR)	26.84	1.36 p	26.48 22/01/2024	26.4	26.3 26.84 26.84	26.606 2@26.76	135@26.84			337,649	2,107	8,983,428.4	2 3,651,843.93	24.44	26.84	40401010
176,736,715 0.300			30/05/2007 27/11/	/2019 -	LAMDA DEVELOPMENT SA (CR)	7.065	0.50 p	7.03 22/01/2024	7.09	7 7.09 7.065	7.057 52@7.04	3149@7.07			140,736	592	993,225.1	4 1,248,644.89	6.735	7.25	35101010
107,222,688 0.440 (0.5667)	0.2	20/06/2023 16/03/	/2022 -	QUEST HOLDINGS (CR)	5.5	1.10 p	5.44 22/01/2024	5.4	5.36 5.5 5.5	5.457 100@5.39	100@5.53			38,791	210	211,682.5	9 589,724.78	5.22	5.71	10101010
78,325,475		0.6	28/06/2023 23/07/	/2019 -	TITAN CEMENT (CB)	22.6	1.57 p	22.25 22/01/2024	22.15	22.15 22.7 22.6	22.569 674@22.55	1074@22.65			41,288	472	931,820.8	5 1,770,155.74	20.9	22.7	50101030
120,528,771 1.60			10/11/	/2023 -	TRADE ESTATES REIC (CR)	1.71	-1.04 Œ	1.728 22/01/2024	1.728	1.69 1.728 1.71	1.71 2100@1.70	250@1.71			83,119	154	142,115.6	2 206,104.20	1.69	1.788	35102045
259,189,761	0.1	0.12	19/06/2023 26/02/	/2016 -	VIOHALCO SA/NV (CB)	5.98	$0.50\mathbf{p}$	5.95 22/01/2024	5.95	5.95 6.07 5.98	6.006 341@5.97	171@5.99			169,145	498	1,015,927.0	0 1,549,954.77	5.28	6.3	55102015
148,321,516 0.300		0.07	19/06/2023 22/01/	/2020 -	AVAX S.A. (CR)	1.682	-0.47 Œ	1.69 22/01/2024	1.69	1.672 1.718 1.682	1.697 9199@1.68	1050@1.69			205,037	494	347,882.7	6 249,476.79	1.62	1.884	50101010
232,000,000 2.12	0.0854	0.0682 0	0.0582 04/10/2023 19/06/	/2017 -	ADMIE (IPTO) HOLDING S.A. (CR)	2.18	-1.13 Œ	2.205 22/01/2024	2.215	2.165 2.215 2.18	2.191 4726@2.17	2796@2.18	17.38 2	2022	106,002	256	232,263.7	8 505,760.00	2.145	2.28	65101015
90,167,100 0.500			03/06/2019 24/05/	/2021 -	AEGEAN AIRLINES (CR)	11.36	1.07 p	11.24 22/01/2024	11.24	11.22 11.4 11.36	11.312 33@11.36	1129@11.38			51,192	403	579,079.0	0 1,024,298.26	11.08	12	40501010
103,423,291 0.570			01/08/2011 23/08/	/2023 -	GEK TERNA (CR)	13.66	0.44 p	13.6 22/01/2024	13.72	13.56 13.76 13.66	13.653 372@13.62	2427@13.68			121,592	881	1,660,052.3	2 1,412,762.16	12.98	14.48	50101010
382,000,000 2.48			20/07/2015 12/12/	/2001 -	PPC (CR)	12.48	1.96 p	12.24 22/01/2024	12.3	12.2 12.56 12.48	12.441 56@12.41	903@12.48			1,145,494	3,725	14,250,916.7	3 4,767,360.00	11.2	12.56	65101015
914,715,153 1.00			16/05/2008 29/08/	/2018 -	NATIONAL BANK (CR)	6.85	-0.58 Œ	6.89 22/01/2024	6.85	6.81 6.944 6.85	6.878 7298@6.84	9880@6.86			1,345,458	2,914	9,253,571.2	6 6,265,798.80	6.222	7.014	30101010
11,250,000 0.520	0.0405	0.08	07/08/2023 09/11/	/2015 -	EKTER SA (CR)	4.32	0.70 p	4.29 22/01/2024	4.3	4.3 4.43 4.32	4.371 62@4.32	500@4.38			61,663	285	269,529.2	3 48,600.00	3.97	4.45	50101010
375,241,586 0.390	0.03	0.06	26/06/2023 14/07/	/2006 -	ELVALHALCOR (CR)	2.16	-0.69 Œ	2.175 22/01/2024	2.19	2.15 2.195 2.16	2.179 468@2.16	3800@2.17			107,569	323	234,420.8	2 810,521.83	1.872	2.27	55102015
348,192,005 0.040			05/07/2011 16/07/	/2021 -	ELLAKTOR (CR)	2.5	-2.34 Œ	2.56 22/01/2024	2.56	2.5 2.575 2.5	2.531 242@2.50	2000@2.53			152,118	568	385,018.3	9 870,480.01	2.42	2.8	50101010
60,348,000 0.420	0.1515	0.1565	14/06/2023 04/08/	/2021 -	HELLENIC EXCHANGES-A.S.E. (CF	R) 5.47	1.30 p	5.4 22/01/2024	5.4	5.36 5.58 5.47	5.478 10@5.46	4394@5.47			168,430	601	922,734.2	1 330,103.56	5.18	5.66	30202015
106,500,000 0.600	0.28	0.02	13/09/2023 13/09/	/2021 -	EYDAP S.A. (CR)	6.02	0.50 p	5.99 22/01/2024	5.99	5.98 6.06 6.02	6.01 33@6.02	392@6.03			14,175	150	85,191.4	6 641,130.00	5.9	6.15	65102030
604,095,621 0.300			30/05/2013 10/10/	/2023 -	INTRALOT (CR)	1.168	1.04 p	1.156 22/01/2024	1.164	1.152 1.178 1.168	1.163 25800@1.16	159113@1.17			3,262,124	916	3,795,150.0	9 705,583.69	1.046	1.178	40501020
110,782,980 0.750	0.9054	1.6299 0	0.4091 18/12/2023 04/11/	/2013 -	MOTOR OIL (CR)	25.56	0.55 p	25.42 22/01/2024	25.22	25.22 25.56 25.56	25.484 100@25.52	322@25.58			84,344	846	2,149,401.2	8 2,831,612.97	23.56	25.56	60101020
142,891,161 0.970	0.4341	1.24	27/06/2023 07/07/	/2017 -	MYTILINEOS (CR)	39.2	-0.25 Œ	39.3 22/01/2024	39.3	38.9 39.3 39.2	39.163 77@39.18	100@39.22			202,699	1,667	7,938,277.0	4 5,601,333.51	36.52	39.38	65102000
370,062,741 0.300	0.6	1 1	.0018 02/11/2023 19/06/	/2023 -	OPAP (CR)	15.99	-0.44 Œ	16.06 22/01/2024	16.08	15.89 16.2 15.99	16.088 55@15.98	247@16.00			182,547	997	2,936,772.0	6 5,917,303.23	15.32	16.2	40501020
418,002,013 2.83	0.8231	0.5888	05/07/2023 18/06/	/1998 -	OTE (CR)	13.04	0.31 p	13 22/01/2024	13.05	12.95 13.16 13.04	13.025 889@13.03	2049@13.05			393,373	1,899	5,123,791.9	4 5,450,746.25	12.78	13.49	15102015
1,250,367,223 0.930			16/05/2008 14/04/	/2021 -	PIRAEUS FINANCIAL HOLD (CR)	3.45	0.12 p	3.446 22/01/2024	3.478	3.432 3.508 3.45	3.46 16675@3.44	7782@3.45			3,937,672	4,387	13,623,051.1	0 4,313,766.92	3.21	3.538	30101010
66,850,563 0.780	0.1493	0.1495	09/05/2023 13/06/	/2018 -	GR. SARANTIS S.A. (CR)	8.51	-2.18 Œ	8.7 22/01/2024	8.7	8.5 8.8 8.51	8.7 4845@8.51	150@8.63			24,785	187	215,629.4	1 568,898.29	8.18	8.93	45201020
118,105,090 0.300	0.3411	0.3798	26/06/2023 05/03/		TERNA ENERGY (CR)	14.87	-2.04 Œ	15.18 22/01/2024	15.17	14.83 15.3 14.87	14.982 807@14.86	694@14.90			231,059	1,534	3,461,724.7	6 1,756,222.69	14.83	16.45	65101010
73,694,142 3.45			04/10/	/2023 -	OPTIMA BANK (CR)	7.39	0.27 p	7.37 22/01/2024	7.37	7.33 7.45 7.39	7.406 6@7.38	340@7.40			14,583	149	107,999.9	0 544,599.71	7.3	7.82	30101010
Main Market - N			uidity Class 26/07/2023 04/09/	/2020 -	AS COMPANY SA (CR)	2.49		2.49 22/01/2024			50@2.43	930@2.49						- 32,683.79	2.32	2 54	40401030
			ck Evchange S A	.2320	7.0 COM THE ON LONG	2.47	-	2.77 22/01/2024			300 2.43	7500 2.47						32,003.17	2.02	2.01	.5401030

Hellenic Exchanges – Athens Stock Exchange S.A. Sales & Business Development Division

Section 2, 1/4

Year: 145 Trading Day No: 16

Tuesday, 23 January, 2024

	Ū																						
Number of Outstanding Securities Nomina Value		Dividends 2022		Date of Last (Dividend [2]	Coupon Right	Note	Shares	Closing price	% change	Previous closing price/date	Open price	Price Price Last Av min max price pri		Last Ask [7]	P/E after ta	_{ax} Year	Volume	Trades 1	Fransactions Value[8]	Company Mkt Value (thou. €)		ow Year high	
3,114,144 0.360	0.342	7 0.230	4	29/05/2023 (02/06/2020		ALPHA TRUST HOLDINGS (CR)	6.85	7	6.85 22/01/2024	6.85	6.85 6.85 6.85	6.85 150@5.20	500@6.95			600	15	4,110.00	21,331.89	5.9	6.85	30202010
243,164,193 0.300				30/12/2021 (05/12/2023		ATTICA HOLDINGS (CR)	1.93	0.26 p	1.925 22/01/2024	1.92	1.91 1.94 1.93	1.92 30@1.92	837@1.93			39,807	58	76,410.65	469,306.89	1.86	2.03	40501015
155,154,947 0.040				01/07/2008	21/02/2020		AVE (CR)	0.471	-3.68 Œ	0.489 22/01/2024	0.47	0.47 0.492 0.471	0.486 1@0.489	500@0.488			50,826	21	24,726.64	73,077.98	0.428	0.51	40301010
35,764,593 2.10	0.07	5 0.104	6	02/05/2023	25/11/2019		BRIQ PROPERTIES (CR)	1.91	¬	1.91 22/01/2024	1.92	1.91 1.95 1.91	1.923 1500@1.91	1880@1.95			18,396	49	35,382.16	68,310.37	1.865	1.95	35102030
101,123,806 0.360				22/07/2010	28/06/2011		CENTRIC HOLDINGS (CR)	0.379	0.53 p	0.377 22/01/2024	0.377	0.372 0.381 0.379	0.377 1999@0.375	3167@0.380			23,024	32	8,682.76	38,325.92	0.37	0.417	40203040
784,500 10.00	0.	3	- 0.2508	30/11/2023	31/07/2018		CNL CAPITAL (CR)	8.25	-4.62 Œ	8.65 22/01/2024	8.5	8.2 8.5 8.2	8.296 103@8.10	100@8.20	-(6)-	2022	527	8	4,371.75	6,472.13	7.55	9	30202010
10,482,600 0.300	-			06/10/2005	13/02/2002		CPI SA (CR)	0.708	-0.28 Œ	0.71 22/01/2024	0.71	0.686 0.72 0.708	0.711 300@0.684	3002@0.708			32,573	102	23,171.54	7,421.68	0.606	0.73	10102030
18,680,300 0.050	-			(06/07/2022		DIMAND (CR)	10.3	-0.48 Œ	10.35 22/01/2024	10.4	10.25 10.5 10.3	10.339 343@10.25	143@10.35			17,165	95	177,476.30	192,407.09	9.84	10.95	35101010
54,200,000 0.075	0.03	5 0.07	4	18/07/2023	23/11/2021		EPSILON NET (CR)	9.48	-0.10 Œ	9.49 22/01/2024	9.5	9.42 9.6 9.48	9.496 100@9.41	3000@9.50			23,771	152	225,719.69	513,816.00	8.8	9.6	10101015
52,131,944 1.00	0.110	2 0.1	1	29/06/2023	23/07/2019		FOURLIS (CR)	3.97	$0.51\mathbf{p}$	3.95 22/01/2024	3.95	3.945 4 3.97	3.962 341@3.96	1400@4.00			475,467	707	1,883,911.03	206,963.82	3.94	4.37	40401010
48,003,921 0.400	-			30/08/1993	26/06/2023		IDEAL HOLDINGS (CR)	6.42	¬	6.42 22/01/2024	6.5	6.4 6.5 6.42	6.439 300@6.38	31@6.42			21,610	120	139,138.59	308,185.17	6.18	6.5	10102030
167,868,482 0.300				20/08/2007	28/11/2022		LAVIPHARM SA (CR)	0.792	1.28 p	0.782 22/01/2024	0.796	0.76 0.796 0.792	0.78315930@0.780	7156@0.792			208,506	185	163,166.55	132,951.84	0.76	0.84	20103015
4,740,000 0.860	-				14/03/2003		LOGISMOS S.A. (CR)	1.21	¬	1.21 22/01/2024			100@1.20	1100@1.31	-(6)-	2022				5,735.40	1.13	1.24	10101015
17,120,280 0.940	0.0	6		27/06/2022	26/06/2023		LOULIS FOOD (CR)	2.88	-0.69 Œ	2.9 22/01/2024	2.9	2.85 2.9 2.88	2.857 300@2.87	439@2.89			4,025	26	11,499.20	49,306.41	2.73	3.09	45102020
4,419,616 1.58	-	0.153	1	10/07/2023	04/03/2015		MEDICON S.A (CR)	3.22	-1.83 Œ	3.28 22/01/2024	3.3	3.16 3.3 3.22	3.198 5@3.20	100@3.24			3,897	50	12,462.15	14,231.16	3.16	3.49	20102010
468,700	3.4	2 4.0	6	22/12/2023	21/05/2004		MERMEREN KOMB. A.D. PR. (GDR)	47.8	$0.84\mathbf{p}$	47.4 22/01/2024	47.8	47.8 47.8 47.8	47.8 33@43.60	27@47.60	1.60	2022	13	1	621.40	22,403.86	43.2	48.8	55102000
31,317,025 0.400	-			26/04/2007	10/05/2023		MIG (CR)	4.67	$1.74\mathbf{p}$	4.59 22/01/2024	4.5	4.5 4.67 4.67	4.605 627@4.55	12@4.67			3,864	48	17,795.40	146,250.51	4.5	4.9	30202000
138,218,440 0.870	-				11/12/2023		ORILINA PROPERTIES REIC (CR)	0.949	$0.74\mathbf{p}$	0.9417 *22/01/2024	0.942	0.942 0.95 0.949	0.946 1000@0.944	4869@0.949			23,323	74	22,068.86	131,169.30	0.9291 0	.9628	35102000
87,127,162 0.500	-			08/06/2023	28/07/2021		PREMIA (CR)	1.17	$0.34\mathbf{p}$	1.166 22/01/2024	1.166	1.164 1.19 1.17	1.177 500@1.17	1150@1.18			58,971	248	69,401.26	101,938.78	1.156	1.21	35102000
24,586,446 0.230	-	0.0	4	03/07/2023 (08/06/2022		PROFILE SA (CR)	4.02	-0.25 Œ	4.03 22/01/2024	4.03	4.01 4.06 4.02	4.028 4183@4.01	23092@4.04			38,918	167	156,747.79	98,837.51	4.01	4.34	10101010
27,345,120 0.280	-			18/07/2005	26/02/2014		QUALITY & RELIABILITY SA (CR)	0.8	-2.68 Œ	0.822 22/01/2024	0.83	0.796 0.834 0.8	0.809 3701@0.798	95667@0.804			211,817	235	171,423.19	21,876.10	0.6	0.892	10101010
6,456,530 1.08	0.1	2 0.131	4	17/07/2023	02/08/2010		SPACE HELLAS SA (CR)	7.84	-0.51 Œ	7.88 22/01/2024	7.9	7.76 7.9 7.84	7.819 30@7.76	18@7.84			2,237	34	17,490.94		7.22		15101010
17,190,046 0.300	-			16/11/1992 (04/12/2023		UNIBIOS (CR)	1.325	-0.38 Œ	1.33 22/01/2024	1.35	1.31 1.35 1.325	1.337 10@1.32	2094@1.33			15,401	33	20,592.04	22,776.81	1.115	1.45	50204000
13,000,000 1.00	-					5093	AKRITAS SA (CR)	1.08	¬		1.03	1 1.08 1.08	1.025 5292@1.01	720@1.08			5,382	33	5,517.12		0.81		50101035
32,413,681 0.370	-			15/07/2009			ALUMIL (CR)	2.92	-0.68 Œ	2.94 22/01/2024	2.97	2.92 2.99 2.92	2.943 84@2.92	798@2.93			10,013	52	29,467.13	94,647.95			55102035
3,576,883 3.44	0.510	9		30/10/2023	19/07/2022		ANDROMEDA SA (CR)	6.86	7	6.86 22/01/2024	6.86	6.84 6.86 6.86	6.842 50@6.52	363@6.86		2022	1,493	24	10,214.66		6.42		30204000
18,810,000 0.400	-			08/07/2010			VARVERIS - MODA BAGNO SA (CR)	2.62	-5.75 Œ		2.9	2.56 2.92 2.62	2.665 590@2.44	200@2.60			5,908	19	15,743.96		1.9		40401025
23,986,500 1.04	-			26/06/2009 2			BIOKARPET S.A.(CR)	2.88		2.93 22/01/2024	2.9	2.85 2.97 2.88	2.888 140@2.88	97@2.90			6,960	41	20,103.90				50101035
24,060,000 0.300	0.05	5 0.07		25/04/2023 (GEN. COMMERCIAL & IND.SA (CR)	1.815		1.82 22/01/2024	1.815	1.81 1.82 1.82	1.814 400@1.81	633@1.82		2022	4,720	8	8,563.90				50205010
15,878,748 0.480	-			10/07/2006 2			DOMIKI KRITIS SA (CR)	3.32	0.61 p		3.22	3.22 3.35 3.32	3.317 700@3.28	299@3.32			5,973	35	19,811.35				50101010
34,720,000 0.310	-			16/06/2010 (DROMEAS SA (CR)	0.365		0.355 22/01/2024	0.37	0.351 0.37 0.365	0.361 2011@0.351	1037@0.365			14,397	32	5,203.40			0.378	40202015
13,673,200 0.420	-			18/07/2008 2			EVROFARMA SA (CR)	1.36		1.41 22/01/2024	1.36	1.34 1.4 1.36	1.363 600@1.35	99@1.36			8,844	35	12,056.98		1.2		45102020
18,410,839 1.00	0.26			23/08/2023			ELASTRON (CR)	2.6	¬	2.6 22/01/2024	2.62	2.56 2.68 2.6	2.584 300@2.57	1095@2.60			11,220	116	28,995.16				55102010
3,307,500 0.210		0.		13/10/2023			ELVE SA (CR)	5	¬	5 22/01/2024	5	5 5 5	5 24@4.86	699@5.10		2022	923	2	4,615.00	.,	4.7	5.4	40204020
23,828,130 0.500				18/07/2022			ELINOIL S.A. (CR)	2.43		2.48 22/01/2024	2.48	2.37 2.52 2.43	2.422 87@2.39	243@2.41			5,733	59	13,882.87		2.37		60101020
19,864,886 5.60	0.67			20/04/2023 (BANK OF GREECE (CR)	14.6	•	14.45 22/01/2024	14.5		14.453 100@14.40	100@14.55			3,110	47	44,948.20		14.25		30101010
26,730,187 0.520	0.			29/06/2023			ELTON SA (CR)	1.99		2.02 22/01/2024	2.02		1.999 440@1.98	1450@1.99			39,612	144	79,185.72		1.98		50205010
30,000,000 0.050				09/06/2023			ENTERSOFT (CR)	6.18	1.31 p	6.1 22/01/2024	6.14	6.06 6.18 6.18	6.137 5@6.10	25@6.20			63,578	100	390,203.56		5.68	6.6	10101015
36,300,000 1.12	0.218	6		14/09/2022	12/12/2007		THESSALONIKA WATER & SEWERAG	SE 3.4	7	3.4 22/01/2024	3.43	3.4 3.43 3.4	3.401 20@3.38	504@3.40			1,060	10	3,604.64	123,420.00	3.31	3.58	65102030

Hellenic Exchanges – Athens Stock Exchange S.A. Sales & Business Development Division

Section 2, 2/4

Year: 145 Trading Day No: 16

Tuesday, 23 January, 2024

Number of Outstanding Value		vidends [1]	Date of Las		Note	Shares	Closing	% change	Previous closing	Open	Price Price Last Avg	[7]	Last Ask [7]	P/E after ta:	y Year	Volume .	Trades Tra	sactions alue[8]	Company Mkt Value (thou. €)		ow Yea	
Securities	2021	2022 2	2023 Dividend [2]	Right			price	, ,	price/date	price	min max price prici	; ''		aner ta.	X		,	aiueloj	value (IIIou. E)		nigi	1 4]
15,083,480 0.300			02/06/2010	04/02/2022		EUROCONSULTANTS S.A. (CR)	1.26	$1.21\mathbf{p}$	1.245 22/01/2024	1.27	1.23 1.27 1.26	1.245 86@1.23	883@1.26			21,238	61	26,432.81	1 19,005.18	1.18	1.285	50205020
114,320,400 0.100	0.01		26/11/2021	05/08/2019		IKTINOS HELLAS SA (CR)	0.446	1.36 p	0.44 22/01/2024	0.441	0.439 0.448 0.446	0.443 98@0.443	96@0.447			99,527	127	44,057.86	50,986.90	0.439	0.49	50101035
8,226,132 0.450		0.02	17/07/2023	13/10/2014		ILYDA S.A. (CR)	1.45	1.75 p	1.425 22/01/2024	1.495	1.42 1.495 1.45	1.448 135@1.42	885@1.45	9.29	2022	6,211	24	8,990.7	1 11,927.89	1.29	1.515	1010101!
2,566,836 0.440	0.016	0.016	03/07/2023	09/01/2007		INTERWOOD-XYLEMPORIA (PR)	0.384	-0.52 Œ	0.386 22/01/2024	0.384	0.384 0.384 0.384	0.384	3296@0.384			9	1	3.46	6 13,230.92	0.33	0.386	5010102
34,986,430 0.440			25/07/2008	23/02/2010)	INTERWOOD-XYLEMPORIA (CR)	0.35	2.64 p	0.341 22/01/2024	0.35	0.344 0.353 0.35	0.351 500@0.344	1149@0.350			52,401	30	18,366.95	5 13,230.92	0.33	0.39	5010102
18,567,912 0.590	0.24		05/07/2023	26/01/2021		INTERLIFE G.C.I.(CR)	5.08	-1.93 Œ	5.18 22/01/2024	5.2	5 5.2 5.08	5.104 295@5.08	410@5.10		2022	12,640	91	64,511.38	94,324.99	4.86	5.3	3030202
8,424,900 0.500			12/07/2010	04/07/2019		INTERTECH SA (CR)	1.325	$0.38\mathbf{p}$	1.32 22/01/2024	1.34	1.3 1.34 1.325	1.3 5@1.31	48@1.33	22.88	2022	355	5	461.67	7 11,162.99	1.27	1.485	5020501
19,804,134 0.150			01/07/2004	06/11/2017		KEKROPS SA (CR)	1.79	4.68 p	1.71 22/01/2024	1.72	1.72 1.85 1.79	1.783 1327@1.77	255@1.78	3.40	2022	35,140	85	62,637.3	4 35,449.40	1.67	1.965	3510101
40,219,218 0.260			29/08/2022	10/06/2019		KLOUKINAS - LAPPAS SA (CR)	1.66	-1.19 Œ	1.68 22/01/2024	1.695	1.65 1.74 1.66	1.685 300@1.65	79@1.66			43,213	106	72,826.05	5 66,763.90	1.425	1.78	5010101
11,510,102 0.890			24/06/2005	06/10/1999		NAFPAKTOS TEXTILE (CR)	0.98	¬	0.98 22/01/2024	0.96	0.96 1 0.98	0.988 200@0.970	40@0.980			2,285	12	2,258.18	8 11,279.90	0.945	1.1	5510102
21,224,340 0.420	0.02		06/09/2022	25/04/2006		KORDELLOS BROS SA (CR)	0.636	1.92 p	0.624 22/01/2024	0.61	0.61 0.64 0.636	0.62 50@0.616	650@0.636	5.59	2022	20,202	36	12,522.24	4 13,498.68	0.58	0.684	5510201
33,065,136 0.380	0.2001	0.2004	24/08/2023	16/09/2013		KRI-KRI S.A. (CR)	9.94	0.40 \mathbf{p}	9.9 22/01/2024	9.94	9.9 9.98 9.94	9.956 2@9.90	1000@9.96	-(6)-	2022	6,741	37	67,110.56	6 328,667.45	9.58	10.25	4510202
7,595,160 0.600			10/09/2019	18/08/2010)	KIRIAKOULIS SHIPPING SA (CR)	0.99	-1.00 Œ	1 22/01/2024	0.992	0.99 1 0.99	0.991 50@0.960	50@1.03			1,398	7	1,386.08	8 7,519.21	0.95	1.1	4050101
6,200,000 0.500			22/06/2010	01/11/1995	·	MINERVA KNITWEAR (CR)	0.695	-3.47 Œ	0.72 22/01/2024	0.715	0.67 0.72 0.695	0.687 200@0.670	443@0.695			18,054	59	12,399.90	0 4,309.00	0.51	0.98	4020402
5,939,268 0.620			10/07/2003	03/01/2002		LANAKAM SA (CR)	0.995	0.50 p	0.99 22/01/2024	0.97	0.96 1 1	0.982 150@0.965	492@1.00			2,700	15	2,650.22	2 5,909.57	0.955	1.06	4040102
9,819,370 0.500			14/08/2007	09/01/2004		MATHIOS REFRACTORY SA (CR)	1.07	¬	1.07 22/01/2024			100@1.05	5@1.10						- 10,506.73	1.05	1.16	5510100
30,150,000 0.360	0.0401	0.0908	15/06/2023	25/04/2019		MOTODYNAMICS S.A. (CR)	3.14	-0.63 Œ	3.16 22/01/2024	3.17	3.1 3.17 3.14	3.123 500@3.13	398@3.14			7,655	66	23,909.6	1 94,671.00	3.1	3.34	4040103
43,200,000 1.00	0.0824		07/09/2022	13/09/2023		MPLE KEDROS (CR)	3.31	¬	3.31 22/01/2024	3.31	3.31 3.31 3.31	3.31 1100@3.27	850@3.31			4,688	17	15,517.28	8 142,992.00	3.2	3.35	3510200
2,160,524 0.670			03/12/2018	23/11/1999		N. LEVENTERIS (PR)	0.32	-15.79 Œ	0.38 22/01/2024	0.32	0.32 0.32 0.32	0.32 2500@0.266	280@0.384		2022	280	2	89.60	3,187.87	0.32	0.4	5510201
25,000,000 2.00	0.628	1.04	07/08/2023	08/08/2003		P.P.A. S.A. (CR)	24.5	-1.61 Œ	24.9 22/01/2024	24.5	24 24.55 24.5	24.171 280@24.40	425@24.50	11.58	2022	13,552	194	327,569.90	0 612,500.00	23	24.95	5020606
4,971,466 1.46			04/07/2007	08/10/2003		PAIRIS SA (CR)	1.3	-1.52 Œ	1.32 22/01/2024	1.35	1.25 1.35 1.3	1.293 250@1.26	1601@1.30			11,168	25	14,439.82	2 6,462.91	1.04	1.35	5020303
27,098,594 0.540	0.05	0.0401	0.0302 04/12/2023	14/01/2021		PAPOUTSANIS (CR)	2.21	-2.21 Œ	2.26 22/01/2024	2.28	2.2 2.28 2.21	2.234 270@2.08	188@2.23	19.95	2022	5,680	53	12,688.14	4 59,887.89	2.2	2.37	4520102
7,070,400 0.930	0.3242	0.2593	03/07/2023	06/05/2016	,	PETROPOULOS PETROS (CR)	9.48	0.21 p	9.46 22/01/2024	9.46	9.38 9.5 9.5	9.45 10@9.46	450@9.48			8,824	48	83,384.52	2 67,027.39	9.06	9.74	5020601
43,741,452 0.660	0.2723	0.2629	0.0699 30/11/2023	01/11/1999		THRACE PLASTICS SA (CR)	4.18	2.20 p	4.09 22/01/2024	4.105	4.105 4.215 4.18	4.163 350@4.16	829@4.18			17,848	179	74,297.98	8 182,839.27	4.05	4.565	5020301
21,912,599 0.300		0.048	18/05/2023	23/02/2007		REVOIL (CR)	1.9	3.26 p	1.84 22/01/2024	1.84	1.84 1.9 1.9	1.886 5250@1.87	853@1.90			15,064	62	28,405.02	2 41,633.94	1.775	1.9	6010102
13,582,223 1.35			24/06/2008	02/02/2016		SIDMA STEEL (CR)	2.19	0.92 p	2.17 22/01/2024	2.21	2.17 2.21 2.19	2.202 200@2.09	1590@2.19			4,366	22	9,613.0	1 29,745.07	2.09	2.36	5510201
40,693,350 5.00			03/07/2006	26/05/2015	·	TECHNICAL OLYMPIC SA (CR)	2.68	1.13 p	2.65 22/01/2024	2.65	2.63 2.69 2.68	2.67 845@2.65	180@2.67			9,844	37	26,284.36	6 109,058.18	2.63	2.94	4020201
3,048,000 0.300			06/07/2007	01/06/2021		TZIRAKIAN PROFIL (CR)	1.75	-1.41 Œ	1.775 22/01/2024	1.735	1.72 1.76 1.75	1.729 378@1.72	162@1.75	30.66	2022	3,489	25	6,031.38	5,334.00	1.71	1.925	5510201
10,203,575 0.730			16/07/2007	18/10/1999		FIERATEX SA (CR)	0.4	-6.32 Œ	0.427 22/01/2024	0.413	0.388 0.427 0.4	0.405 2260@0.392	82@0.408		2022	51,240	103	20,749.7	1 4,081.43	0.357	0.538	5510102
8,340,750 1.16			25/06/2009	17/09/2018	3	HAIDEMENOS SA (CR)	0.625	-2.34 Œ	0.64 22/01/2024	0.65	0.62 0.65 0.625	0.625 380@0.625	42@0.635		2022	620	5	387.50	5,212.97	0.62	0.73	5020503
Main Market - L	ow I	iauidii	ty Class																			
14,000,000 4.15	3.42	0.26	19/07/2023	29/06/1999)	ALPHA REAL ESTATE SA(CR)	9.8	4.26 p	9.4 22/01/2024	9.4	9.4 9.98 9.8	9.784 92@9.80	99@9.88			13,445	152	131,547.62	2 137,200.00	8.28	9.98	3510101
50,014,177 0.050	3.42	0.20	04/06/2008			ATTICA BANK S.A. (CR)	11.05	•	11.2 22/01/2024	11.3		11.142 5@11.10	23@11.20			462	25	5,147.60		11	12	3010101
11.869.224 0.540	0.136	0.15	03/07/2023			FLEXOPACK SA (CR)	8.05	1.90 p		8		8.021 500@7.90	580@8.10			2.010	4	16.122.50			8.15	5020303
10,500,000 4.00	0.29	0.13	16/05/2023			INTERCONTINENTAL (CR)	6.35	p		6.35		6.353 550@6.30	765@6.35	12.11		2,360	18	14,993.50		6.3	6.8	3510200
10,500,000 0.950	0.27	0.5	24/06/2008			MEVACO SA (CR)	3.66	7		3.62		3.669 500@3.70	238@3.74		2022	242	12	887.88			3.94	5510201
57,434,884 1.17			05/06/2008			REDS S.A. (CR)	2.46	7	2.46 22/01/2024	3.02	3.02 3.74 3.74	200@2.36	250@2.46	12.13	2022	242			- 141,289.81	2.35	2.5	3510201
205,177,538 0.500	0.02	0.03				TRASTOR REAL EST. INV. CO.(CR)	1.23		1.23 22/01/2024	1.24		1.232 500@1.21	82@1.23			2,062	6			1.17		3510101
203,177,330 0.300	0.02	0.03	23/00/2023	20/12/2023		TRASTOR REAL EST. INV. CU.(CR)	1.23		1.23 22/01/2024	1.24	1.23 1.24 1.23	1.232 300@1.21	02@1.23			2,002	O	2,041.20	0 202,300.37	1.17	1.4	3310200

Hellenic Exchanges – Athens Stock Exchange S.A. Sales & Business Development Division Section 2, 3/4

Tuesday, 23 January, 2024

Number of Outstanding Securities Nominal Value		dends [1] 2022 20	Date of Las 23 Dividend [2]	t Coupon Right	ote Shares	Closing price	% change	Previous closing price/date	Open price	Price Pr min n	ice Las ax pric		Last Bid [7]	Last Ask [7]	P/E after tax	_x Year	Volume	ades Tr		Company Mkt Value (thou. €		low Yea hig	ar Sector[h 4]
15,300,000 0.300			30/07/2009	13/12/1999	ATTICA PUBLICATIONS SA (CR)	0.318	7	0.318 22/01/2024					198@0.306	1052@0.338						4,865.40	0.292	0.346	40301030
6,325,000 0.600	0.19	0.153	03/07/2023	17/02/2014	VOYATZOGLOU (CR)	2.34	-2.50 Œ	2.4 22/01/2024	2.5	2.34	2.5	.4	2.377 800@2.32	90@2.38			5,431	31	12,907.10	14,800.50	2.26	2.7	50205010
15,000,000 0.300			06/07/2007	18/07/2000	DAIOS PLASTICS SA (CR)	3.5	7	3.5 22/01/2024						50@3.84						52,500.00	3.4	3.5	50203015
86,735,980 0.310			06/07/2009	07/09/2023	ATHENS MEDICAL CENTER SA (CR) 1.82	-0.82 Œ	1.835 22/01/2024	1.865	1.78 1	.865 1.	B2 ·	1.804 10@1.80	475@1.82			3,518	27	6,346.05	157,859.48	1.78	1.885	20101025
2,760,000 11.83	11	11.8	14/06/2023	16/07/1990	KARELIA (CR)	338	7	338 22/01/2024	338	338	338 3	38	338 21@332.00	9@338.00			1	1	338.00	932,880.00	332	350	45103010
6,700,000 0.800	0.047	0.047	23/08/2023	29/05/2014	MILLS KEPENOS (CR)	2.2		2.2 22/01/2024					300@2.02	50@2.16	16.25	2022				14,740.00	2	2.26	45102020
18,017,472 0.360			09/09/2022	28/08/2017	KTIMA KOSTAS LAZARIDIS SA (CR) 1.8		1.8 22/01/2024	1.75	1.75	1.75 1.	75	1.75 378@1.75	527@1.80			22	1	38.50	32,431.45	1.75	1.88	45101015
21,364,000 1.12		0.4	21/08/2023	08/03/2023	LAMPSA HOTEL SA (CR)	30	¬	30 22/01/2024					100@29.80	100@30.60						640,920.00	29.2	32.4	40501025
32,188,050 1.04			21/07/2008	20/01/2000	MOUZAKIS (CR)	0.685		0.685 22/01/2024	0.69	0.69	0.69 0.	69	0.69 1449@0.680	1043@0.710			1	1	0.69	22,048.81	0.68	0.79	55101020
8,321,682 0.670			17/08/2007	23/11/1999	N. LEVENTERIS (CR)	0.3		0.3 22/01/2024					2000@0.282			2022				3,187.87	0.272	0.302	55102010
6,340,000 0.600	0.17	0.1	0.2 11/12/2023	11/01/2024	NAKAS MUSIC	2.92	¬	2.92 22/01/2024					10@2.90	50@2.98						18,512.80	2.9	3.16	40401030
10,080,000 3.00	1.5	1.45	11/05/2023	27/08/2001	TPA SA (CR)	22.5	2.74 p	21.9 22/01/2024	22.4	22.4	22.5 22	.5 2	2.429 9@22.10	148@22.50			143	5	3,207.40	226,800.00	21.8	23.5	50206060
27,379,200 0.980		0.45	01/08/2023	29/08/2022	CRETE PLASTICS SA (CR)	15.5	-0.64 Œ	15.6 22/01/2024	15.5	15.3	15.5 15	i.5 1!	5.433 100@15.20	100@15.50			300	4	4,630.00	424,377.60	15.1	16	50203015
255,494,534 2.71	0.279	0.255	0.11 11/12/2023	30/09/2021	PRODEA (CR)	7.35	¬	7.35 22/01/2024	7.1	7.1	7.1	'.1	7.1 96@7.10	272@7.50			141	2	1,001.10	1,877,884.82	7	7.95	35102000
4,181,450 0.500			21/08/2000	05/03/2002	FLOUR MILLS SARANTOPOULOS	SA 1.06	7	1.06 22/01/2024						83@1.06						4,432.34	1.04	1.06	45102020
Surveillance																							
89,078,604 0.040					160 FRIGOGLASS SA (CR)	0.296	•	0.27 22/01/2024		0.296 (0.296194087@0.296	42070 @0 022			195,661	52	57,915.66				50204000
65,326,268 0.530					750 SATO SA (CR)	0.0295		0.0295 22/01/2024	0.032				0.03215000@0.029	42979@0.032			20,000	4	640.00	1,927.12			40202015
13,191,620 0.620					232 YALCO - CONSTANTINOU (CR)	0.197		0.197 22/01/2024	0.198				0.198 1000@0.198	3200@0.200			1,691	9	334.82 2,575.13			0.2	40202020 50101010
17,579,754 4.16 54,654,600 0.050					BIOTER SA (CR) 275 VIS SA (CR)	0.202		0.202 22/01/2024 0.246 22/01/2024	0.2	0.2 (.202 0.2		0.202 2933@0.202 4000@0.234	500@0.212 400@0.246		2022	12,767		2,070.10			0.222	50203030
51,754,364 0.300					197 SELECTED TEXT. IND. ASSOC (CR)			0.129 22/01/2024	0.120	0.129 (0.132 100@0.128	5800@0.134		2022	14,500	8	1.920.50	6.935.08		0.202	55101020
15,842,391 1.51					141 BITROS HOLDING SA (CR)	0.482	-3.60 ©		0.482				0.482 1000@0.480	10000@0.490			2,000	2	964.00	7,636.03		0.134	55102010
24,319,250 0.300					165 PROODEFTIKH SA (CR)	0.402	-3.00 L		0.402	0.402	.402 0.4	52 V	1000@0.336	10000@0.470			2,000		704.00	8,998.12		0.32	50101010
28,438,268 0.070					253 SPIROY AGRICULTURE SA (CR)	0.194		0.194 22/01/2024	n 105	0.194 (ο <i>ι</i>	0.194 8@0.195	1000@0.334			992	2	192.85	5,517.02		0.4	45102010
1,011,000 1.00					193 TRIA ALFA SA (CR)	7.9		7.9 22/01/2024	0.175	0.174 (.173 0.1	74 (200@7.15	1000@0.200	60.51		772		172.03		0.173		5510102010
			01/07/2004	11/12/2012 3	173 TRIA ALIA SA (CR)	1.7		7.7 22/01/2024					200@7.13	100@0.30	00.51	2022				7,700.70		1.7	
Suspension St			27/00/2010	20/00/2017 F	222 MI CMI II TIMEDIA CA (CD)	0.57		0.57 10/05/2020												7.077./0	0.57	0.57	1010101
12,417,000 0.310					233 MLS MULTIMEDIA SA (CR)	0.57		0.57 12/05/2020												7,077.69	0.57		10101019 55101020
6,330,002 0.300					278 VARVARESSOS (CR)	0.24	7	0.24 02/05/2023												1,519.20	0.24		
3,961,300 1.28					248 DUROS SA (CR)	0.25		0.25 24/04/2023						***						990.33			40204020
7,125,216 0.650 7,734,375 1.00					955 KRE.KA SA (CR)	0.28		0.28 06/04/2023						***						1,995.06	0.28	0.28	45102010
			09/07/2007	07/01/2011 5	277 LIVANIS SA (CR)	0.125	7	0.125 28/04/2023												966.80	0.125	0.175	40301030

Daily Official ListYear: 145 Trading Day No: 16Section 2: Shares' NotesTuesday, 23 January, 2024

Shares' Notes

Code Note text

- () Adjusted dividends.
 - Last adjusted closing price.
- [1] Net dividends.
- [2] The "Date of Last Coupon" for New listings refers to the date company's stocks started to trade in Athex
- [3] The Company Market Value is referred to the number of outstanding shares
- [4] Sectors codification can be found in Appendix A
- [5] The Market Value refers to the total number of shares listed (including their several classes) in the exchange by the company.
- [6] P/E greater than 100
- [7] Last view of the Order Book before the end of the trading session
- [8] All Blocks Methods' Transactions Value are included.
- 4750 Transfer to the Under Surveillance Category from 8/4/2011.
- 4955 Transfer to the Surveillance Category as from 5/4/2013.
- 5093 Transfer to the Surveillance Category as of 8/4/2015.
- 5141 Transfer to the Surveillance Category as of 10/05/2017.
- 5160 Transfer to the Surveillance Category as of 15/04/2016.
- 5165 Transfer to the Surveillance Category as of 15/02/2018.
- 5193 Transfer to the Surveillance Category as of 25/10/2018.
- 5197 Transfer to the Surveillance Category as of 07/11/2018.
- 5232 Transfer to the Under Surveillance Category from 08/04/2011
- 5233 Suspension of trading as of 13/05/2020.
- 5248 Transfer to the Surveillance Category as of 06/09/20116.
- 5253 Transfer to the Surveillance Category as of 14/5/2021.
- 5275 Transfer to the Surveillance Category as of 09/07/2020.
- 5277 Suspension of trading as of 02/05/2023.
- 5278 Suspension of trading as of 03/05/2023.

Securities Blocks Details

Securities	Block Volume	Price	Block Trade Value	Time of approval	Note
HELLENIQ ENERGY (CR)	50,227	7.16	359,625.32	10:31:12	20
OTE (CR)	64,125	13.00	833,625.00	10:43:53	20
FOURLIS (CR)	91,000	3.95	359,450.00	10:53:44	20
JUMBO SA (CR)	20,000	26.50	530,000.00	11:01:29	20
PIRAEUS FINANCIAL HOLD (CR)	202,000	3.49	704,576.00	11:01:30	20
JUMBO SA (CR)	25,000	26.58	664,500.00	11:21:26	20
JUMBO SA (CR)	21,758	26.58	578,327.64	11:24:40	20
EUROBANK HOLDINGS (CR)	335,096	1.78	596,470.88	11:38:33	20
PPC (CR)	30,130	12.49	376,323.70	14:26:17	20
PIRAEUS FINANCIAL HOLD (CR)	70,779	3.45	244,187.55	15:05:06	20
VIOHALCO SA/NV (CB)	18,999	6.00	113,994.00	15:10:27	20
JUMBO SA (CR)	16,368	26.58	435,061.44	15:39:16	20
TITAN CEMENT (CB)	10,000	22.60	226,000.00	16:14:10	20
NATIONAL BANK (CR)	100,000	6.87	687,000.00	16:22:27	20
EUROBANK HOLDINGS (CR)	333,839	1.75	582,882.89	16:26:46	20
INTRALOT (CR)	500,000	1.16	580,000.00	16:44:50	20
PIRAEUS FINANCIAL HOLD (CR)	200,000	3.44	688,000.00	16:45:02	20
INTRALOT (CR)	600,000	1.16	696,000.00	16:45:34	20
INTRALOT (CR)	200,000	1.16	232,000.00	16:46:11	20
INTRALOT (CR)	200,000	1.16	232,000.00	16:46:38	20
OPAP (CR)	20,000	16.06	321,200.00	16:54:05	20
PPC (CR)	123,290	12.43	1,532,494.70	16:58:24	20
PIRAEUS FINANCIAL HOLD (CR)	151,859	3.45	524,217.27	16:59:24	20
EUROBANK HOLDINGS (CR)	250,000	1.76	439,875.00	17:12:43	20
JUMBO SA (CR)	27,132	26.62	722,253.84	17:13:34	20
MYTILINEOS (CR)	31,837	39.16	1,246,736.92	17:14:58	20

Blocks Notes

^{9 -} Method 6-1 / Special Fees

^{10 -} Method 6-1 / Special Fees, SDS

^{14 -} Method 6-3 / Settlement, Incomplete Buy and Sell

^{18 -} Method 6-2 / SPOT 1

^{19 -} Method 6-2 / SPOT 2

^{20 -} Method 6-1 and Method 6-1 Same Day Settlement

^{21 -} Other Pre-agreed

Daily Official List

Year: 145 Trading Day No: 16

Section 3: Figures of Securities Transactions

Tuesday, 23 January, 2024

Shares Rights Details

Closing price Trading until Last Bid Last Ask Occured Exercise Exercise Price Price Trades Transactions Rights Volume date from until min Value max

No Rights Transactions.

Daily Official List				Year: 145 Trading	Day No: 16
Section 3: Figures of Securities Transactions				Tuesday, 23 Ja	anuary, 2024
Forced Sales Details					
Securities	Category of Security	Transactions Volume	Number of Trades	Transactions Value	Note

Forced Sales Notes

No Forced Transactions.

- 1 Compulsory Public Forced Sales
- 2 Forced Sales of Fixed Registered Shares
- 3 Forced Sales of Remaining Fractional Shares

Daily Official List								Year: 145 Trading Day No: 16
Section 3: Figures of Securities Transactions								Tuesday, 23 January, 2024
Exchange Traded Funds (ETFs) Ch	naracteristics							
	Transactions Date (T)	Creation / Redemption	Units (T-1)	New Units (T-1)	Redemption Units (T-1)	Units (T) [1]	Fund Assets [2]	Net Unit Dividend Dividend Price per Unit Date
ALPHA ETF FTSE Athex Large Cap	23/01/2024	5,000	924,675			924,675	30,779,010.00	33.2863 0.62 03/07/2023

ETFs Notes

^{[1] -} Units (T) = Units (T-1) + New Units (T-1) - Redemption Units (T-1)

^{[2] -} The Creation / Redemption Units of T-1 are included.

Non Convertible Corporate Bonds - Regulated Market

lum Listed Bonds	Nominal price	Issue price	Today's Rate	Exp. Date	Duration (years)	Note	Common	Coupon Preffered	Tradir Unit	⁹ Corporate Bonds	Accrued Y Int.	eld.T.Mat	Price min	Price max	Closing price	Previous price	s closing s/date	Volume	Transactions Value	Last o	rder Buy / Sell	Date	ear min	Year max
100,000	1,000.00	1,000.00	2.70	25/05/2026	5		6		1	COSTAMARE PARTICIPATIONS PLC (Non Convertible)	4.4250	4.7630	94.8100	95.0000	94.8674	95.5000	22/01/2024	43,000	40,983.28	95.000	0 B	23/01/2024	94.2000	97.000
320,000	1,000.00	1,000.00	3.40	21/07/2027	7		8		1	LAMDA DEVELOPMENT S.A. (Non Convertible)	0.2833	4.3870	94.0000	95.6000	95.3485	95.1000	22/01/2024	127,000	121,128.54	95.100	0 B	23/01/2024	93.6000	96.608
200,000	1,000.00	1,000.00	2.10	27/10/2027	7		7		1	O.P.A.P. S.A. (Non Convertible)	5.2500	3.9390	93.0000	93.0000	93.0000	93.5000	22/01/2024	4,000	3,741.00	85.100	1 B	23/01/2024	91.0849	94.503
200,000	1,000.00	1,000.00	1.90	23/03/2028	7		6		1	MOTOR OIL CORINTH REFINERIES SA (Non Convertible)	6.4389	4.0160	91.5150	91.7000	91.5640	92.0000	22/01/2024	10,000	9,220.79	91.600	0 B	23/01/2024	91.2000	92.44
100,000	1,000.00	1,000.00	2.95	11/02/2027	5		4		1	SAFE BULKERS PARTICIPATIONS PLC (Non Convertible)	13.6847	4.6990	94.5000	95.5000	94.5316	96.0000	22/01/2024	38,000	36,442.02	92.230	0 B	23/01/2024	93.0000	96.00
230,000	1,000.00	1,000.00	4.70	12/07/2029	7		4		1	LAMDA DEVELOPMENT S.A. (Non convertible)	1.6972	4.5060	99.0800	99.5001	99.4000	99.8300	22/01/2024	50,000	49,676.66	99.200	0 B	23/01/2024	99.0000	101.20
100,000	1,000.00	1,000.00	4.40	26/07/2029	7		3		1	CPLP SHIPPING HOLDINGS PLC (Non Convertible)	22.3667	4.5470	97.9920	97.9920	97.9920	98.0000	22/01/2024	1,000	1,002.29	97.000	0 B	23/01/2024	96.0401	99.83
200,000	1,000.00	1,000.00	3.60	12/03/2026	7		10		1	AEGEAN AIRLINES S.A. (Non Convertible)	13.5000	3.7780	98.3000	98.8000	98.3000	98.4000	22/01/2024	13,000	13,014.50	98.300	0 B	23/01/2024	96.7110	99.30
500,000	1,000.00	1,000.00	2.75	03/07/2027	7		8		1	GEK TERNA S.A. (Non Convertible)	1.6806	4.5550	93.0000	93.5001	93.2000	93.1700	22/01/2024	76,000	70,887.33	93.050	0 B	23/01/2024	91.6000	93.70
100,000	1,000.00	1,000.00	5.50	15/12/2028	5		1		1	IDEAL HOLDINGS S.A. (Non Convertible)	6.2639	4.8350	102.0000	102.7890	102.5462	102.4140	22/01/2024	32,000	32,998.39	101.800	00 B	23/01/2024	100.0000	102.99
175,000	1,000.00	1,000.00	3.40	26/07/2024	5		9		1	ATTICA HOLDINGS S.A. (Non Convertible)	17.2833	5.0170	98.0300	98.9500	98.8000	98.9180	22/01/2024	58,000	57,931.04	98.750	0 B	23/01/2024	98.6100	99.32
300,000	1,000.00	1,000.00	2.30	20/07/2028	7		6		1	PRODEA REIC S.A.(Non Convertible)	0.1917	4.5650	90.0000	90.5000	90.4500	90.0000	22/01/2024	62,000	55,973.98	90.250	0 B	23/01/2024	87.3500	92.35
150,000	1,000.00	1,000.00	2.65	22/10/2026	5		5		1	CPLP SHIPPING HOLDINGS PLC (Non Convertible)	6.9194	4.8360	93.9000	94.0000	93.9144	94.5000	22/01/2024	7,000	6,622.45	94.000	0 B	23/01/2024	93.5000	95.00
250,000	1,000.00	1,000.00	2.45	16/11/2028	7		5		1	ELVALHALCOR S.A. (Non Convertible)	4.7639	4.5700	90.5000	92.3999	90.5405	91.1190	22/01/2024	105,000	95,793.15	89.010	6 B	23/01/2024	88.4206	93.30
120,000	1,000.00	1,000.00	2.65	06/12/2028	7		5		1	NOVAL PROPERTY REIC (Non Convertible)	3.6806	4.5860	91.1000	91.4306	91.1443	90.7000	22/01/2024	21,000	19,217.60	90.500	0 B	23/01/2024	88.5000	93.19
300,000	1,000.00	1,000.00	2.30	14/12/2028	7		5		1	GEK TERNA S.A. (Non Convertible)	2.6833	4.8550	88.6500	89.0000	88.8250	88.8530	22/01/2024	4,000	3,563.73	88.650	0 B	23/01/2024	85.0000	89.98
100,000	1,000.00	1,000.00	2.80	25/01/2027	5		4		1	PREMIA S.A. (Non Convertible)		5.1240				93.1040	22/01/2024			93.200	0 B	23/01/2024	90.9974	94.99
500,000	1,000.00	1,000.00	4.00	10/07/2030	7		2		1	MYTILINEOS S.A. (Non Convertible)	1.6667	3.9140	99.5000	100.0000	100.0000	99.5890	22/01/2024	131,000	130,757.95	99.650	0 B	23/01/2024	98.7000	100.60
120,000	1,000.00	1,000.00	3.95	04/04/2025	7		12		1	GEK TERNA S.A. (Non Convertible)	12.3986	3.9050	99.0000	99.0000	99.0000	99.0000	22/01/2024	1,000	1,002.40	99.000	0 B	23/01/2024	98.7110	99.780

Corporate Bonds Notes

Transactions Volume = (Pieces) * (Nominal Price). Transactions Value = (Pieces) * (Nominal Price) * (price %) + (Accrued interest).

The price of a Bond is stated as a percentage (%) of Bond's Nominal Price.

Nominal Price in Euros (€), except if it is noted differently.

Hellenic Exchanges – Athens Stock Exchange S.A. Sales & Business Development Division

Section 5, 1/2

Daily Official List

Year: 145 Trading Day No: 16 Section 5: Bonds traded in Fixed Income Assets Market Tuesday, 23 January, 2024

-	Num Listed Bonds	Nominal price	Issue price	Today's Rate	Exp. Date	Duration (years)	Note	Coupon Common Preffered	Trading Corporate Bonds	Accrued Yield.T.Mat Int.	Price min	Price max	Closing price	Previous closing price/date	Volume	Transactions Value	Last ord Price E	er Buy / Sell	Date	ear min	Year max
Ī	150,000	1,000.00	1,000.00	2.60	22/10/2026	7		9	TERNA ENERGY FINANCE S.A. (Non Convertible)	6.7889 4.1370	93.9000	95.0000	95.0000	94.2100 22/01/2024	17,000	16,188.41	94.0000	В	23/01/2024	92.5000	95.3990

Corporate Bonds Notes

Transactions Volume = (Pieces) * (Nominal Price). Transactions Value = (Pieces) * (Nominal Price) * (price %) + (Accrued interest).

The price of a Bond is stated as a percentage (%) of Bond's Nominal Price.

Nominal Price in Euros (€), except if it is noted differently.

Hellenic Exchanges – Athens Stock Exchange S.A. Sales & Business Development Division

Section 5, 2/2

Government Bonds

Number Listed Bonds	Nominal price	Today's Rate	Accrued Interest Calc	Exp. Date [1]	Duration (years)	Note	Coupons (Date	Curr. coupon value	Tradin Unit	Government Bonds	Pric mi		ice ax	Closing price	Previous closing price/date	Volume	Transactions Value	Price	Last orde Buy / Sel	
4,500,000	1,000.00	1.88	Actual/Actual	04/02/2035	15		04/02	1.88	1	GGB-FXD-040235-15Y-1.875-1.000										
1,805,793	1,000.00	3.45	Actual/Actual	02/04/2024	5		02/04	3.45	1	GGB-FXD-020424-05Y-3.450-1.000										
6,000,000	1,000.00	0.75	Actual/Actual	18/06/2031	10		18/06	0.75	1	GGB-FXD-180631-10Y-0.750-1.000	***									
2,900,000	1,000.00	3.88	Actual/Actual	15/06/2028	5		15/06	3.88	1	GGB-FXD-150628-05Y-3.875-1.000										
5,962,747,327	1.00	3.75	Actual/Actual	30/01/2028	10		/02 - 01/02 - 31/	3.75	1	GGB-FXD-300128-10Y-3.750-1.00	***				85.4610 13/07/2018			1.0000	В	28/11/2018
7,067,309,386	1.00	3.90	Actual/Actual	30/01/2033	15		/02 - 01/02 - 31/	3.90	1	GGB-FXD-300133-15Y-3.900-1.00	***				78.6730 13/07/2018			1.0000	В	28/11/2018
5,622,848,349	1.00	4.00	Actual/Actual	30/01/2037	19		/02 - 01/02 - 31/	4.00	1	GGB-FXD-300137-19Y-4.000-1.00					77.0370 13/07/2018			1.0000	В	28/11/2018
5,476,770,669	1.00	4.20	Actual/Actual	30/01/2042	24		/02 - 01/02 - 31/	4.20	1	GGB-FXD-300142-24Y-4.200-1.00					77.7640 13/07/2018			1.0000	В	28/11/2018
48,794,718	1.00	4.30	Actual/Actual	24/02/2024	12		24/02	4.30	1	GGB-FXD-240224-12Y-2.000-1.00					10.0000 22/06/2015					
40,248,141	1.00	4.30	Actual/Actual	24/02/2025	13		24/02	4.30	1	GGB-FXD-240225-13Y-2.000-1.00					10.0000 22/06/2015					
59,586,043	1.00	4.30	Actual/Actual	24/02/2026	14		24/02	4.30	1	GGB-FXD-240226-14Y-2.000-1.00					10.0000 22/06/2015					
41,118,344	1.00	4.30	Actual/Actual	24/02/2027	15		24/02	4.30	1	GGB-FXD-240227-15Y-2.000-1.00					10.0000 22/06/2015					
45,137,734	1.00	4.30	Actual/Actual	24/02/2028	16		24/02	4.30	1	GGB-FXD-240228-16Y-2.000-1.00					10.0000 22/06/2015					
61,768,888	1.00	4.30	Actual/Actual	24/02/2029	17		24/02	4.30	1	GGB-FXD-240229-17Y-2.000-1.00					10.0000 22/06/2015					
54,567,744	1.00	4.30	Actual/Actual	24/02/2030	18		24/02	4.30	1	GGB-FXD-240230-18Y-2.000-1.00					10.0000 22/06/2015					
37,541,515	1.00	4.30	Actual/Actual	24/02/2031	19		24/02	4.30	1	GGB-FXD-240231-19Y-2.000-1.00					10.0000 22/06/2015					
37,558,317	1.00	4.30	Actual/Actual	24/02/2032	20		24/02	4.30	1	GGB-FXD-240232-20Y-2.000-1.00					10.0000 22/06/2015					
37,473,732	1.00	4.30	Actual/Actual	24/02/2033	21		24/02	4.30	1	GGB-FXD-240233-21Y-2.000-1.00					10.0000 22/06/2015					
33,888,293	1.00	4.30	Actual/Actual	24/02/2034	22		24/02	4.30	1	GGB-FXD-240234-22Y-2.000-1.00					10.0000 22/06/2015					
35,177,800	1.00	4.30	Actual/Actual	24/02/2035	23		24/02	4.30	1	GGB-FXD-240235-23Y-2.000-1.00					10.0000 22/06/2015					
35,547,268	1.00	4.30	Actual/Actual	24/02/2036	24		24/02	4.30	1	GGB-FXD-240236-24Y-2.000-1.00					10.0000 22/06/2015					
40,246,306	1.00	4.30	Actual/Actual	24/02/2037	25		24/02	4.30	1	GGB-FXD-240237-25Y-2.000-1.00					10.0000 22/06/2015					
37,643,952	1.00	4.30	Actual/Actual	24/02/2038	26		24/02	4.30	1	GGB-FXD-240238-26Y-2.000-1.00					10.0000 22/06/2015					
36,977,100	1.00	4.30	Actual/Actual	24/02/2039	27		24/02	4.30	1	GGB-FXD-240239-27Y-2.000-1.00					10.0000 22/06/2015					
41,615,000	1.00	4.30	Actual/Actual	24/02/2040	28		24/02	4.30	1	GGB-FXD-240240-28Y-2.000-1.00					10.0000 22/06/2015					
42,227,208	1.00	4.30	Actual/Actual	24/02/2041	29		24/02	4.30	1	GGB-FXD-240241-29Y-2.000-1.00					10.0000 22/06/2015					
68,288,487	1.00	4.30	Actual/Actual	24/02/2042	30		24/02	4.30	1	GGB-FXD-240242-30Y-2.000-1.00					10.0000 22/06/2015					
4,000,000	1,000.00	3.88	Actual/Actual	12/03/2029	10		12/03	3.88	1	GGB-FXD-120329-10Y-3.875-1.000								100.0000	В	15/10/2019
4,500,000	1,000.00	0.00	Actual/Actual	12/02/2026	5		12/02	0.00	1	GGB-FXD-120226-05Y-0.000-1.000										
2,209,163	1,000.00	3.38	Actual/Actual	15/02/2025	7		15/02	3.38	1	GGB-FXD-150225-07Y-3.375-1.000		-								
964,000	1,000.00	3.25	Actual/Actual	20/03/2025	6		20/03	3.25	1	GGB-FXD-200325-06Y-3.250-1.000										
2,100,000	1,000.00	3.55	Actual/Actual	20/03/2026	7		20/03	3.55	1	GGB-FXD-200326-07Y-3.550-1.000		-								
5,500,000	1,000.00	1.50	Actual/Actual	18/06/2030	10		18/06	1.50	1	GGB-FXD-180630-10Y-1.500-1.000										
3,500,000	1,000.00	4.38	Actual/Actual	18/07/2038	15		18/07	4.38	1	GGB-FXD-180738-15Y-4.375-1.000										
40,000	1,000.00	4.67 FLR	Actual/360	18/09/2024	1		18/09 - 19/03		1	GGB-FLT-180924-01Y-4.670-1.000										

Government Bonds Notes

Transactions Volume = (Pieces) * (Nominal Price). Transactions Value = (Pieces) * (Nominal Price) * (price %) + (Accrued interest).

The Value of current coupon for the issues with NV 0.01 euro refers to NV 100 euros

FLR: Floating Interest Rate.

[1] - The Expiration Date of the interest bearing period and the Date for coupon payment.

Hellenic Exchanges – Athens Stock Exchange S.A. Sales & Business Development Division

Section 5, 1/2

Daily Official List

Section 5: Bonds traded in Fixed Income Assets Market

Year: 145 Trading Day No: 16 Tuesday, 23 January, 2024

Government Bonds

Number Listed Bonds	Nominal price	Today's Rate	Accrued Interest Calc	Exp. Date [1]	Duration (years)	Note	Coupons Date	Curr. coupon value	Trading Unit	Government Bonds	Price mir	Price max	Closing price	Previous price	s closing e/date	Volume	Transactions Value	Price	Last orde Buy / Sell	
5,364,250	1,000.00	3.25	Actual/Actual	20/03/2050	30		20/03	3.25	1	GGB-FXD-200350-30Y-3.250-1.0										
3,924,361	1,000.00	2.00	Actual/Actual	22/04/2027	7		22/04	2.00	1	GGB-FXD-220427-07Y-2.000-1.0								99.9000	В	22/04/2020
2,500,000	1,000.00	1.88	Actual/Actual	23/07/2026	7		23/07	1.88	1	GGB-FXD-230726-07Y-1.875-1.0										
4,700,000	1,000.00	4.25	Actual/Actual	15/06/2033	10		15/06	4.25	1	GGB-FXD-150633-10Y-4.250-1.0										
3,500,000	1,000.00	1.88	Actual/Actual	24/01/2052	30		24/01	1.88	1	GGB-FXD-240152-30Y-1.875-1.0										
3,700,000	1,000.00	1.75	Actual/Actual	18/06/2032	10		18/06	1.75	1	GGB-FXD-180632-10Y-1.750-1.0										
2,200,000	1,000.00	1.13 FLR	Actual/360	15/12/2027	5		- 15/12 - 15/03		1	GGB-FLT-151227-05Y-1.130-1.0								102.1600	В	30/12/2022

Government Bonds Notes

Transactions Volume = (Pieces) * (Nominal Price). Transactions Value = (Pieces) * (Nominal Price) * (price %) + (Accrued interest).

The Value of current coupon for the issues with NV 0.01 euro refers to NV 100 euros

FLR: Floating Interest Rate.

[1] - The Expiration Date of the interest bearing period and the Date for coupon payment.

Hellenic Exchanges – Athens Stock Exchange S.A.

Sales & Business Development Division

Daily Official List

Year: 145 Trading Day No: 16

Section 5: Bonds traded in Fixed Income Assets Market

Tuesday, 23 January, 2024

Treasury Bills & Zero Coupon Government Bonds

				13-W	leek Maturi	ty							26-V	leek Maturi	ty							52-V	leek Maturi	ty			
Issue Date	Exp. Date	Initial Rate	Num Listed Bonds	Nominal price	Issue price	Last T Price	rade Date	Volume Traded	Note	Exp. Date	Initial Rate	Num Listed Bonds	Nominal price	Issue price	Last ⁻ Price	Trade Date	Volume Traded	Note	Exp. Date	Initial Rate	Num Listed Bonds	Nominal price	Issue price	Last T Price	rade Date	Volume Traded	Note
10/03/2023												***							08/03/2024	3.75	1,000,000	1,000.00	963.46				
09/06/2023																			07/06/2024	3.84	1,600,000	1,000.00	962.60				
08/09/2023																			06/09/2024	3.81	812,500	1,000.00	962.90				
08/12/2023																			06/12/2024	3.70	600,000	1,000.00	963.90				

Daily Official List

Year: 145 Trading Day No: 16

Section 5: Government Bonds Traded with the Open Outcry Method

Tuesday, 23 January, 2024

				. ,																
-	Bonds in Circulation	Currency / Min nominal traded Value		Current Coupor Value	Note	Coupon	Trading Unit	Issue Date	Duration (years)	Today's Interest	A.I.C in days	Sys Bonds		st price of vious days		utcry in Ca Buy / Se	ash (euro) II Date	Trades in Pieces		Life Max
(Corporate	Bonds in Foreig	ın Currenc	y and Euro)															
	103,746	GBP / 10	01/12	0.25		65	1	01/12/1930	98	2.5	360	National Mortgage Bank	2.27	05/02/1996	2.27	S	05/02/1996		2.27	2.27
	0	GBP / 10	01/12	0.25		67	1	01/12/1928	100	2.5	360	National Mortgage Bank								

Government Bonds Notes

A.I.C: Accrued Interest Calculation base.

FLR: Floating Interest Rate.

 $\label{thm:continuity:equation:continuity:equation:continuity:equation: The minimum tradeable Nominal Value for all Demeterialised Government Titles is 100 Euros.$

(μτφρ-0)

Section 5, 1/1

Athex & ATHEXClear Members List

Member Name				Stock Market		Derivat	ives Market	ATHE	XClear Membe
Address	Phone	Fax	Market Member	Remote Member	Market Maker	Proprietary	Market Maker	General Clearing	Direct Clearing
A. SARRIS SECURITIES S.A.			a	Wichiber	Widikei		Waker	Cleaning	Cleaning
, ΔΡΑΓΑΤΣΑΝΙΟΥ 6 ΑΤΗΙΝΑ	2103367700								
EONIC SECURITIES C.I.F. P.L.C.	2103307700		a						
AAÏOY 6, FP. 301B, ANNA COURT	35725337600								
LPHA BANK S.A.	00720007000							а	
ΣΤΑΔΙΟΥ 40 ΑΤΗΙΝΑ	2103260000								
LPHA FINANCE INVESTMENT SERVICES SINGLE MEMBER SA	210020000		а		а	а	а		а
, ΠΑΝΕΠΙΣΤΗΜΙΟΥ 45 ATHINA	2103677400		••		•				
RGUS STOCKBROKERS LTD	2103077400		а	а		а			
5 , 25 ΛΕΩΦΟΡΟΣ ΔΗΜΟΣΘΕΝΗ ΣΕΒΕΡΗ	0035722717000		••	•					
TLANTIC SECURITIES LTD	0033722717000		a	а					
7, ΠΡΟΔΡΟΜΟΥ 37	0035722445400		••	•					
XXON SECURITIES S.A.	0033722443400		а			а			
8, STADIOY 48 ATHINA	2103363800		а			а			
	2103303000		_		_				_
ETA SECURITIES S.A.	210/470020		а		а	а			а
9 , Λ.ΑΛΕΞΑΝΔΡΑΣ 29 ΑΤΗΙΝΑ	2106478930								
NP PARIBAS S.A.	21074/0525							а	
ΛΑΜΨΑΚΟΥ 2 ATHINA	2107468525								
OFA SECURITIES EUROPE SA			а	а					
51 RUE LA BO?TIE	+33 153655555								
APITAL SECURITIES S.A.			а			а			
3, ΜΗΤΡΟΠΟΛΕΩΣ 58 ΑΤΗΙΝΑ	2103369700								
ITIGROUP GLOBAL MARKETS EUROPE AG			а	а					
5, REUTERWEG 16	+49 691366-0								
ITIGROUP GLOBAL MARKETS LIMITED			а						
33 CANADA SQUARE -CANARY WHARF	+44 02079864000								
REDIT SUISSE BANK (EUROPE), S.A.			а	а					
CALLE AYALA 42, 3A PLANTA-B MADRID	+34917916000								
REDIT SUISSE SECURITIES (EUROPE) LIMITED			а						
, ONE CABOT SQUARE LONDON	+44 2078888888								
YCLOS SECURITIES S.A.			а			а			
9, ΧΑΡΙΛΑΟΥ ΤΡΙΚΟΥΠΗ 6-8-10 ATHINA	2103364300								
EUTSCHE BANK S.A.				а					
, GREAT WINCHESTER STREET LONDON	+44 20 754 54209	00441133361437							
UROBANK EQUITIES INVESTMENT FIRM SINGLE MEMBER SA			а		а	а	а		а
ΦΙΛΕΛΛΗΝΩΝ 10 & ΞΕΝΟΦΩΝΤΟΣ 13 ΑΤΗΙΝΑ	2103720425								
UROBANK S.A.								а	
ΟΘΩΝΟΣ 8 ΑΤΗΙΝΑ	2144043907								
UROCORP INVESTMENT SERVICES S.A.			а			а			а
4, ΠΛ.ΦΙΛΙΚΗΣ ΕΤΑΙΡΕΙΑΣ 14 ΑΤΗΙΝΑ	2107263600								
UROTRUST INVESTMENT FIRM SA			а						
13, ΣΕΒΑΣΤΟΥΠΟΛΕΩΣ 113 ΑΤΗΙΝΑ	2103363100								
UROXX SECURITIES S.A.			а		а	а	а		а
PALEOLOGOU CHALANDRI	+30 2106879400	210-6879401							
PALAIOLOGOU CHALANDRI	(210)-6879400	(210)-6879401							
	(210)°0017400	(£ 10)*001 740 I	-	-					
REEDOM FINANCE EUROPE LTD KPIΣTAKH KPANOY 20	035725257786		а	а					
	030120201180		-						
A. PERVANAS SECURITIES- INVESTMENT SERVICES S.A.	2102727000		а						
9, ΣΟΦΟΚΛΕΟΥΣ 7-9 ATHINA	2103727200		_						
LOBAL CAPITAL SECURITIES & FINANCIAL SERVICES LTD	000570074		а	а					
), Λ.ΑΡΧΙΕΠΙΣΚΟΠΟΥ MAKAPIOY Γ50	0035722710710								
REENPOST TRADING EUROPE LTD			а	а	а				
XIMONOS 3, ACROPOLIS MANSIONS, 2ND FLOOR, FLAT/OFFICE 202	035722521389								
ELLENIC AMERICAN SECURITIES S.A.			а		а	а			а
7, ΑΝΔΡΕΑ ΠΑΠΑΝΔΡΕΟΥ 27 MAROUSI	2103311100								
ELLENIC BANK (INVESTMENTS) LTD				а					
AVE.KYRIAKOU MATSI 31 - PO BOX 24747 NICOSIA	+357 22500100	357 22500110							
ISBC CONTINENTAL EUROPE								а	
09-111, Λ.ΜΕΣΟΓΕΙΩΝ 109-111	2106960000								
NDEX SECURITIES S.A.			а						
6, ΔΡΑΓΑΤΣΑΝΙΟΥ 6 ΑΤΗΙΝΑ	2103213920								

Athex & ATHEXClear Members List

			-						
ddress	Phone	Fax	Market Member	Remote Member	Market Maker	Proprietary	Market Maker	General Clearing	Direct Clearing
CHR. MAVRIKIS SECURITIES S.A.			а						
ΣΟΦΟΚΛΕΟΥΣ 5 ΑΤΗΙΝΑ	2103216730								
APPA SECURITIES S.A.			а			а			
5, ΒΑΛΑΩΡΙΤΟΥ 15 ATHINA	2103678600								
ARAMANOF SECURITIES & INVESTMENT SERVICES S.A.			а						
ΠΛ.ΑΓ.ΘΕΟΔΩΡΩΝ 2 ΑΤΗΙΝΑ	2103212947								
AIKI FINANCIAL SERVICES LTD				а					
o, AVE. VYRONOS NICOSIA	357 22367367	357 22718567							
ON DEPOLAS SECURITIES S.A.			а		а	а			
ΧΡΗΣΤΟΥ ΛΑΔΑ 1 ΑΤΗΙΝΑ	2103213276 -28								
EGA EQUITY SECURITIES & FINANCIAL SERVICES PUBLIC LTD			а	а		а			
2-44, ΛΕΩΦ.ΓΡΙΒΑ ΔΙΓΕΝΗ 42-44	0035722711711								
ERIT SECURITIES S.A			а		а	а			а
ΣΟΦΟΚΛΕΟΥΣ 5 ΑΤΗΙΝΑ	2103671880		_						-
ERRILL LYNCH INTERNATIONAL	21000/1000		а						
2 KING EDWARD STREET LONDON	+44 20276281000		a						
	T44 ZUZ / 028 IUUU					_			_
CHRYSSOCHOIDIS SECURITIES S.A.	2102212012		а			а			а
9, ΣΟΦΟΚΛΕΟΥΣ 7-9 ΑΤΗΙΝΑ	2103213913		-			_		_	
ATIONAL BANK OF GREECE S.A.	(040) 0046	(210) 2222	а		а	а		а	
, AIOLOU STR. ATHINA	(210)-3341000	(210)-3228187							
, AKADIMIAS STR. ATHINA	(210)-3328817	(210)-3328678							
ATIONAL SECURITIES SINGLE MEMBER SA			а		а	а	а		
, ΛΕΩΦΟΡΟΣ ΑΘΗΝΩΝ 128-132 & ΙΦΙΓΕΝΙΑΣ ΑΤΗΙΝΑ	2103328784								
JNTIUS BROKERAGE AND INVESTMENT SERVICES S.A			а						
ΔΡΑΓΑΤΣΑΝΙΟΥ 6 ΑΤΗΙΝΑ	2103350599								
NE PLUS CAPITAL LIMITED			а	а					
5 PRODROMOU AVENUE NICOSIA 1307	35722873760								
PTIMA BANK S.A.			а		а	а	а	а	
NIGIALEIAS 32 & PARADEISOY MAROUSI	210 8173000								
ANCRETA BANK S.A								а	
KAPOY 5	2810338746								
NTELAKIS SECURITIES S.A.			а		а	а	а		
, ΕΘΝΙΚΗΣ ΑΝΤΙΣΤΑΣΕΩΣ 57, KTIPIO B CHALANDRI	2106965000								
RAEUS BANK S.A.			а			а		а	
MEPIKHΣ 4 ATHINA	2103335000								
RAEUS SECURITIES S. A.			а		а	а	а		а
, STADIOY 10 ATHINA	2103354100								
ROCHOICE SECURITIES LTD			а	a					
, ΛΕΩΦ.ΣΠΥΡΟΥ ΚΥΠΡΙΑΝΟΥ 57, ΑΚΙΝΗΤΑ Φ	035724661192		_						
HARELINK SECURITIES & FINANCIAL SERVICES LTD	333724001172		а			а			
, HOUSE-0EOTOKH 6 METAPO EAAHNA	+357 22554200		a			ea			
	+337 ZZ334ZUU								
OCIETE GENERALE S.A.	.157200504		а	а		а			
7 COURS VALMY, CEDEX	+157290504								
DLIDUS SECURITIES S.A	04040		а			а			а
, ΛΟΥΙΖΗΣ PIANKOYP 64 ATHINA	2106900600								
. EM. LAVRENTAKIS SECURITIES S.A.			а			а			
9, ΣΟΦΟΚΛΕΟΥΣ 7-9 ΑΤΗΙΝΑ	2103213336								
E CYPRUS INVESTMENT & & SECURITIES CORPORATION LTD			а	а					
4, 1 AG. PROKOPIOU & POSIDONOS 1ST FLOOR	0035722121700								
3S EUROPE SE			а	а					
PERNTURM, BOCKENHEIMER LANDSTRASSE 2-4	496921790								
S LIMITED				а					
FINSBURY AVENUE LONDON	+44 2075687135								

ecurities	Stock Category
Market Maker	Start Market Making
ILS MULTIMEDIA SA (CR)	Suspension Status
PIRAEUS SECURITIES S. A.	01/08/2019
LPHA ETF FTSE Athex Large Cap	Exchange Traded Funds (ETFs)
ALPHA FINANCE INVESTMENT SERVICES SINGLE MEMBER SA	02/01/1900
NATIONAL SECURITIES SINGLE MEMBER SA	02/01/1900
DMIE (IPTO) HOLDING S.A. (CR)	Main Market
EUROBANK EQUITIES INVESTMENT FIRM SINGLE MEMBER SA	24/05/2021
HELLENIC AMERICAN SECURITIES S.A.	09/03/2020
PIRAEUS SECURITIES S. A.	29/06/2017
EGEAN AIRLINES (CR)	Main Market
EUROBANK EQUITIES INVESTMENT FIRM SINGLE MEMBER SA	22/09/2020
LPHA SERVICES HOLD (CR)	Main Market
ALPHA FINANCE INVESTMENT SERVICES SINGLE MEMBER SA	29/02/2016
EUROBANK EQUITIES INVESTMENT FIRM SINGLE MEMBER SA	22/10/2006
GREENPOST TRADING EUROPE LTD	12/06/2023
HELLENIC AMERICAN SECURITIES S.A.	25/07/2014
LEON DEPOLAS SECURITIES S.A.	04/01/2016
MERIT SECURITIES S.A	03/09/2012
NATIONAL SECURITIES SINGLE MEMBER SA	02/01/1900
PIRAEUS SECURITIES S. A.	28/05/2009
LPHA TRUST HOLDINGS (CR)	Main Market
EUROBANK EQUITIES INVESTMENT FIRM SINGLE MEMBER SA	06/02/2023 04/01/2021
LEON DEPOLAS SECURITIES S.A.	04/01/2021
LUMIL (CR)	Main Market
PIRAEUS SECURITIES S. A.	31/07/2023
NDROMEDA SA (CR)	Main Market
BETA SECURITIES S.A.	15/02/2021 03/04/2023
OPTIMA BANK S.A.	
TTICA BANK S.A. (CR)	Main Market
EUROXX SECURITIES S.A.	22/01/2016
USTRIACARD (CB)	Main Market
BETA SECURITIES S.A.	23/03/2023
EUROBANK EQUITIES INVESTMENT FIRM SINGLE MEMBER SA	15/05/2023
UTOHELLAS SA (CR)	Main Market
ALPHA FINANCE INVESTMENT SERVICES SINGLE MEMBER SA EUROXX SECURITIES S.A.	01/07/2019
	02/07/2018 Main Market
VAX S.A. (CR) EUROBANK EQUITIES INVESTMENT FIRM SINGLE MEMBER SA	
	14/12/2015 04/09/2023
OPTIMA BANK S.A. PIRAEUS SECURITIES S. A.	04/09/2023
VE (CR)	Main Market
EUROXX SECURITIES S.A. RIQ PROPERTIES (CR)	05/06/2020
· ·	Main Market
EUROBANK EQUITIES INVESTMENT FIRM SINGLE MEMBER SA	09/09/2019
LEON DEPOLAS SECURITIES S.A.	22/02/2021
C HBC AG (CR)	Main Market
BETA SECURITIES S.A. MATIONAL SECURITIES SINCLE MEMBER CA	08/03/2021
NATIONAL SECURITIES SINGLE MEMBER SA	02/01/1900
PIRAEUS SECURITIES S. A.	04/05/2015
ENERGY HOLDINGS (CB) ALDIA EINANCE INVESTMENT SERVICES SINCLE MEMBER SA	Main Market 02/01/2016
ALPHA FINANCE INVESTMENT SERVICES SINGLE MEMBER SA	
EUROBANK EQUITIES INVESTMENT FIRM SINGLE MEMBER SA	02/01/2016
OPTIMA BANK S.A. DANTELANIS SECUDITIES S.A.	14/03/2022
PANTELAKIS SECURITIES S.A.	27/12/2022
NL CAPITAL (CR)	Main Market
MERIT SECURITIES S.A	01/10/2018
MAND (CR)	Main Market
ALPHA FINANCE INVESTMENT SERVICES SINGLE MEMBER SA	08/08/2022
EUROBANK EQUITIES INVESTMENT FIRM SINGLE MEMBER SA	08/08/2022
PANTELAKIS SECURITIES S.A.	15/05/2023
KTER SA (CR)	Main Market
BETA SECURITIES S.A.	26/09/2022
EUROBANK EQUITIES INVESTMENT FIRM SINGLE MEMBER SA	16/10/2017
LEON DEPOLAS SECURITIES S.A.	21/05/2018
LASTRON (CR)	Main Market

Securities	Stock Category
Market Maker	Start Market Making
ELLAKTOR (CR)	Main Market
ALPHA FINANCE INVESTMENT SERVICES SINGLE MEMBER SA	18/03/2019
EUROBANK EQUITIES INVESTMENT FIRM SINGLE MEMBER SA	01/06/2012
EUROXX SECURITIES INVESTIMENT TIKM SINGLE MEMBER SA	24/09/2018
NATIONAL SECURITIES SINGLE MEMBER SA	02/01/1900
PIRAEUS SECURITIES SINGLE MEMBER SA	22/10/2018
	22/10/2018 Main Market
ELTON SA (CR)	мап магкет 30/01/2023
OPTIMA BANK S.A.	
ELVALHALCOR (CR)	Main Market
ALPHA FINANCE INVESTMENT SERVICES SINGLE MEMBER SA	07/05/2018
BETA SECURITIES S.A.	09/01/2023
EUROBANK EQUITIES INVESTMENT FIRM SINGLE MEMBER SA	07/05/2018
ENTERSOFT (CR)	Main Market
ALPHA FINANCE INVESTMENT SERVICES SINGLE MEMBER SA	23/03/2023
EUROBANK EQUITIES INVESTMENT FIRM SINGLE MEMBER SA	22/06/2020
EUROBANK HOLDINGS (CR)	Main Market
ALPHA FINANCE INVESTMENT SERVICES SINGLE MEMBER SA	09/01/2006
EUROBANK EQUITIES INVESTMENT FIRM SINGLE MEMBER SA	01/06/2012
GREENPOST TRADING EUROPE LTD	12/06/2023
HELLENIC AMERICAN SECURITIES S.A.	25/07/2014
LEON DEPOLAS SECURITIES S.A.	30/11/2018
MERIT SECURITIES S.A	06/11/2017
NATIONAL SECURITIES SINGLE MEMBER SA	02/01/1900
PIRAEUS SECURITIES S. A.	28/09/2009
EUROCONSULTANTS S.A. (CR)	Main Market
OPTIMA BANK S.A.	01/02/2023
EYDAP S.A. (CR)	Main Market
ALPHA FINANCE INVESTMENT SERVICES SINGLE MEMBER SA	27/01/2020
EUROBANK EQUITIES INVESTMENT FIRM SINGLE MEMBER SA	10/06/2019
FOURLIS (CR)	Main Market
EUROBANK EQUITIES INVESTMENT FIRM SINGLE MEMBER SA	01/12/2016
PIRAEUS SECURITIES S. A.	06/03/2017
GEK TERNA (CR)	Main Market
BETA SECURITIES S.A.	08/03/2021
EUROBANK EQUITIES INVESTMENT FIRM SINGLE MEMBER SA	24/05/2021
PIRAEUS SECURITIES S. A.	29/08/2019
GR. SARANTIS S.A. (CR)	Main Market
BETA SECURITIES S.A.	14/05/2012
EUROBANK EQUITIES INVESTMENT FIRM SINGLE MEMBER SA	24/10/2016
HELLENIC EXCHANGES-A.S.E. (CR)	Main Market
HELLENIC AMERICAN SECURITIES S.A.	01/09/2014
NATIONAL SECURITIES SINGLE MEMBER SA	02/01/1900
PIRAEUS SECURITIES S. A.	04/05/2015
HELLENIQ ENERGY (CR)	Main Market
ALPHA FINANCE INVESTMENT SERVICES SINGLE MEMBER SA	07/11/2023
EUROBANK EQUITIES INVESTMENT FIRM SINGLE MEMBER SA	01/11/2023
HELLENIC AMERICAN SECURITIES S.A.	14/09/2015
PIRAEUS SECURITIES S. A.	20/03/2017
DEAL HOLDINGS (CR)	Main Market
EUROBANK EQUITIES INVESTMENT FIRM SINGLE MEMBER SA	07/06/2021
PIRAEUS SECURITIES S. A.	07/06/2021
NTERCONTINENTAL (CR)	Main Market
LEON DEPOLAS SECURITIES S.A.	03/06/2019
NTERLIFE G.C.I.(CR)	Main Market
BETA SECURITIES S.A.	24/10/2022
PIRAEUS SECURITIES S. A.	22/01/2024
NTERWOOD-XYLEMPORIA (CR)	Main Market
EUROBANK EQUITIES INVESTMENT FIRM SINGLE MEMBER SA	05/07/2021
PANTELAKIS SECURITIES S.A.	01/07/2021
NTRAKAT (CR)	Main Market
BETA SECURITIES S.A.	04/10/2021
PANTELAKIS SECURITIES S.A.	10/10/2022

STATE OF THE PROPERTY O	List of Stocks under Market Making operations	
Mesh Marie Mes	Securities Markot Makor	
1997 (
PRINCE PROFESS FOR THE STATE OF MASSES AS		
### 1990		
MET SECURITIES A 6000 1907 1908 1908 1908 1908 1908 1908 1908 1908		
PRODUIS SCRIPTIES S A PED		
### 1997年		
### ### ### ### ### ### ### ### ### ##		
### 1998 ### 1998	· ,	
### 1980年 198		
### 1990年の歌の歌の歌の歌の歌の歌の歌の歌の歌の歌の歌の歌の歌の歌の歌の歌の歌の歌の歌	• •	
PRINCES PECAMERIES S.A. 100000000000000000000000000000000000		
MANDER PROFEST PROFEST SALE MANDER SALE MA		
ERIPANEAN EQUITES NOVSTRAYER FIRM SNOCE MARBER SA RABILEANS SEQUENTES S.A RABILEANS SEQUENTES S.A ROBERS COUNTES S.A ROBERS S.C ROBERS COUNTES S.A		
MINISTER SECURITIES S.A. 1980/2019 198		
PRINADES SCURITIES S.A. UMB MANUARS MATERIA MERCANDRICA MANUARS UEXN EQUIPLAS SCURITIES S.A. MANUARS MANUARS OFTEN BAS SCURITIES S.A. ANYOURS MANUARS OFTEN BAS S.A. 1000000 MANUARS BETA SCHIRTIES S.A. 11000000 1100000 BETA SCHIRTIES S.A. 11000000 1100000 GEREIANS SCHIRTIES S.A. 2000000 1100000 MURTHING SCHIRTIES S.A. 2000000 11000000 MURTHING SCHIRTIES S.A. 2000000 1000000 MURTHING SCHIRTIES S.A. 10000000 1000000 MURTHING SCHIRTIES S.A. 10000000 10000000 MERCH SCHIRTIES S.A. 10000000 10000000 ALPHA FRANCE INVESTMENT FRAN SHOLE MENER S.A. 2000000 10000000 ALPHA FRANCE INVESTMENT FRAN SHOLE MENER S.A. 2000000 1000000000000000000000000000000000000		
Mars Abord Mar		
Part		
CONTROLLING 1988		
TOTATION TOTATION STORTES SHOULD MEMBER SA 50,000 10,000		
BET A SCURINTES NAS TURNES NISSIMENT FIRMS SINGLE MEMBER SA CREENPOST TRADING EUROPE L'ITO LIFOTO INPORALS SCURINTES SA CREENPOST TRADING EUROPE L'ITO LIFOTO INPORALS SCURINTES SA CREENPOST TRADING EUROPE L'ITO LIFOTO INPORALS SCURINTES SA CREENPOST TRADING EUROPE SA CREENPOST CREENPOST TRADING EUROPE SA CREENPOST CREENPOST CREENPERS SA CREENPOST CREENPOST SERVICE FURLING SCIENPOST SERVICE SERVICE MEMBER SA CREENPOST SERVICE LIFOTO DE CREENPOST SERVICE SERVICE MEMBER SA LIFOTO CREENPOST TRADING EUROPE L'ITO ALPIAN FRANCE BNOTSTMENT SERVICES SINGLE MEMBER SA LIFOTO CREENPOST TRADING EUROPE L'ITO ALPIAN FRANCE BNOTSTMENT SERVICES SINGLE MEMBER SA LIFOTO CREENPOST TRADING EUROPE L'ITO MERT SCIUNITES SA LIFOTO CREENPOST TRADING EUROPE L'ITO MERT SCIUNITES SA LIFOTO CREENPOST TRADING EUROPE L'ITO MEMBER SCIUNITES SA LIFOTO CREENPOST SERVICE SINGLE MEMBER SA LIFOTO CREENPOST SERVICE SERVICE SINGLE MEMBER SA LIFOTO CREENPOST SERVICE SERVICE SERVICE SERVICE SERVICE MEMBER SA LIFOTO CREENPOST SERVICE SERVICE SERVICE MEMBER SA LIFOTO CREENPOST SERVICE SERVICE SERVICE MEMBER SA LIFOTO CREENPOST SERVI		
EUROBANK EQUITIES INVESTIMENT FIRMS SINGLE MEMBER SA 2010/2006 GREENPORT TRANSCE MEMBER SA 1004/2019 MERIT SECURITIES SA 2000/2019 PIRATUS SECURITIES SINGLE MEMBER SA 2000/2019 OPTIAND BANK SA 1007/202 OPTIAND BANK SA 1007/202 OPTIAND BANK SA 1007/202 OPTIAND BANK SA 1007/202 BETA SECURITIES SINGLE MEMBER SA 1004/202 BETA SECURITIES SA 1004/202 CHENDRA SECURITIES SA 1004/202 BETA SECURITIES SA 1004/202 BETA SECURITIES SA 1004/202 MERIT SECURITIES SA 1004/202 MERIT SECURITIES SA 2009/2017 MERIT SECURITIES SA 2009/2017 MERIT SECURITIES SA 2009/2019 ALPAR FRANCE MEMBER SA 2009/2019 PIRALIZA SECURITIES SA 2009/2019 ALPAR FRANCE MEMBER SA 2009/2019 MERIT SECURITIES SA 2009/2019 ALPAR FRANCE MEMBER SA 2009/2019 ALPAR FRANCE MEMBER SA 2009/2019 GREENPOST TRAINS ESERVET SENGLE MEMBER SA <		
GREENPOST TRADING EUROPÉ LTD 120,00222 LECIÓ EDPOLAS SECURITIES SA 200,07019 ANTIONAL SECURITIES SINGLE MEMBER SA 600,0701 PIRMELES SECURITIES SINGLE MEMBER SA 600,0701 PILE KERDRS CRIP Maria Market PLE KERDRS CRIP Maria Market OPTIMA BANK S.A 161,0022 OPTIMA BANK S.A 161,0022 OPTIMA BANK S.A 161,0022 ALPHA FRANCE RIVESTMENT SERVICES SINGLE MEMBER SA 110,0022 BELT A SECURITIES S.A 200,007 GREENPOST TRADING EUROPE LTD 400,0020 GREENPOST TRADING EUROPE LTD 400,0020 METH SECURITIES SINGLE MEMBER SA 400,0020 ALTHER FERGURIES SINGLE MEMBER SA 400,0020 ALTHER FERGURIES SINGLE MEMBER SA 400,0020 GREENPOST TRADING EUROPE LTD 400,0020 BELLE SECURITIES SINGLE MEMBER SA 400,0020 BELLE BLEICH		
LEON BEPOURS SECURITIES SA 100,0001 MERTI SECURITIES SA 280,2021 ALATIONIA SECURITIES SA MELE MEMBER SA 00,001,000 OPTIAN BANK SA 081,000 OPTIAN BANK SA 101,000 OPTIAN BANK SA 101,000 ALPHA FIRANCE INVESTMENT SERVICES SINCLE MEMBER SA 110,000 BETA SECURITIES SA 110,000 ELES AS SECURITIES SA 200,000 MERTI SECURITIES SA 200,000 MEDICAL SECURITIES SA 200,000 MEDICAL SECURITIES SA 200,000 MEDICAL SECURITIES SA 200,000 MERTI SECURITIES SA 200,000 MERTI SECURITIES SA 200,000 MERTI SECURITIES SA		
### 15-0-12-12-12-12-12-12-12-12-12-12-12-12-12-		
MATRIONAL SECURITIES SINGLE MEMBER SA 60011400 PIRBACUS SECURITIES SINGLE MEMBER SA 6011402 OPTIMA BANK S.A. 6011602 OPTIMA BANK S.A. 1500000 OPTIMA BANK S.A. 1500000 OPTIMA BANK S.A. 1500000 ALPHA FIRMADIC ENVESTMENT SERVICES SINGLE MEMBER SA 1500000 BETA SECURITIES S.A. 11047002 BETA SECURITIES S.A. 2000000 MERIT SECURITIES SINGLE MEMBER SA 2000000 MERIT SECURITIES S.A. 2001000 MERIT SECURITIES S.A. 0001000 ANATOMAL SECURITIES S.A. 0001000 ANATOMAL SECURITIES S.A. 0001000 ALPHA FIRMADIC ENVESTMENT FIRM SINGLE MEMBER SA 0001000 BURDBANK EQUITE SI INVESTMENT FIRM SINGLE MEMBER SA 0001000 BURDBANK EQUITE SI INVESTMENT FIRM SINGLE MEMBER SA 0001000 BURDBANK EQUITE SI INVESTMENT FIRM SINGLE MEMBER SA 0000000 BURDBANK EQUITE SI SA 00000000 BURDBANK EQUITE SE SA 00000000 BURDBANK EQUITE SE SA 000000000 ALPHA FIRMADIC ENVESTMENT FIRM SINGLE MEMBER SA 00000000		
PIER EXERTISE SC. LA 04052015 PIER EXERDIS CRY 06110023 OPTIMA BAIN S. A 06110023 OPTIMA BAIN S. A 15002019 ALPHA FRIANCE INVESTMENT SERVICES SINGLE MEMBER SA 15042019 BETA SCURITIES S. A 11042022 EUROBANK EQUITES INVESTMENT FIRM SINGLE MEMBER SA 120062023 GREENPOST TRADING EUROPE LTD 120062023 MERT SECURITIES SINGLE MEMBER SA 25002019 ALTONAL SECURITIES SINGLE MEMBER SA 25002019 ALTONAL SECURITIES SINGLE MEMBER SA 25002019 ALTONAL SECURITIES SINGLE MEMBER SA 29010206 ALPHA FRANCE INVESTMENT SERVICES SINGLE MEMBER SA 29010206 GREENPOST TRADING EUROPE LTD 12006203 ALPHA FRANCE INVESTMENT SERVICES SINGLE MEMBER SA 29101006 GREENPOST TRADING EUROPE LTD 12006203 ALPHA FRANCE INVESTMENT SERVICES SINGLE MEMBER SA 29070204 GREENPOST TRADING EUROPE LTD 12006203 HELLEND ALVER CAMPAS SECURITIES SA 20070701 MERT SECURITIES SA 20070701 MERT SECURITIES SA 20070701 RETA SECURITIES SA 20070701 </td <td></td> <td></td>		
PER EEBROS (CR)		
OPTIMA BANK S.A 08110203 OPTIMA BANK S.A 1400205 AL PLA BINANCE INVESTMENT SERVICES SINCLE MEMBER SA 1504/079 AL PLA BINANCE INVESTMENT SERVICES SINCLE MEMBER SA 1504/079 BETLA SECURITIES SINCESTMENT FIRM SINGLE MEMBER SA 1706/072 GREENPOST TRADING EUROPE LTD 1200/070 MATTONIAL SECURITIES SINGLE MEMBER SA 2007/070 NATIONIAL SECURITIES SINGLE MEMBER SA 0001/070 MATTONIAL SECURITIES SINGLE MEMBER SA 0001/070 ALIPHA FINANCE INVESTMENT SERVICES SINGLE MEMBER SA 0001/070 ALIPHA FINANCE INVESTMENT SERVICES SINGLE MEMBER SA 2010/070 GEBENOST TRADING EUROPE LTD 4000/070 GEBENOST TRADING EUROPE LTD 2000/070 HELLENCA AMERICAN SECURITIES S.A 2000/070 MERT SECURITIES S.A 0009/070 MERT SECURITIES S.A 0009/070 MERT SECURITIES S.A 0009/070 PIAL PLA FRANCE INVESTMENT SERVICES SINGLE MEMBER SA 0009/070 MERT SECURITIES S.A 1000/070 BET SECURITIES S.A 1000/070 GEE PLOY TRADING EUROPE LTD 1000/070 BET SECURITIES S.A<		
OFTIMA BANK S.A. 16/10/205 YTILINEOS (CR) Main Market AL PHAR FRANCE INVESTEMENT SERVICES SINGLE MEMBER SA 150x/029 BETA SECURITIES S.A. 170x/022 EUROBANK EQUITIES NVESTMENT FIRM SINGLE MEMBER SA 2009/2017 GREENPOST TRADING EUROPE LTD 120x/0223 MERT SECURITIES S.A. 2500/2019 MERT SECURITIES S.A. 0405/2015 PIRACUS SECURITIES S.A. 0405/2015 ALPHAR FRANCE INVESTMENT FIRM SINGLE MEMBER SA 0907/200 PIRACUS SECURITIES S.A. 0907/200 ELEDROBANK COUTTES INVESTMENT FIRM SINGLE MEMBER SA 0907/200 ELEDROBANK EQUITIES SINGLE MEMBER SA 2007/2019 ELEDROBANK EQUITIES SINGLE MEMBER SA 2007/2019 ELEDROBANK EQUITIES SINGLE MEMBER SA 0907/2019 PIRACUS SECURITIES S.A. 0907/2019 RERT SECURITIES S.A. 0907/2019 RERT SECURITIES S.A. 0907/2019 ALPHA FIRMANCE INVESTMENT FIRM SINGLE MEMBER SA 0907/2019 PIRACUS SECURITIES SINGLE MEMBER SA 0907/2019 BETA SECURITIES SINGLE MEMBER SA 0907/2019 BETA SECURITIES SINGLE MEMBER SA <td></td> <td></td>		
VITUIRIOS (CR) Main Market ALIPHA FINANCE INVESTMENT SERVICES SINGLE MEMBER SA 1504-02 BETA SECURITIES SIA 1104-020 EUROBANK EQUITIES INVESTMENT FIRM SINGLE MEMBER SA 2009-2017 GREENPOST TRADING EUROPE LTD 2001/100 MATTORIA SECURITIES SINGLE MEMBER SA 2010/100 NATIONAL SECURITIES SINGLE MEMBER SA 2010/100 PIREAUS SECURITIES SINGLE MEMBER SA 0901/200 ALIPHA FINANCE INVESTMENT SERVICES SINGLE MEMBER SA 0901/200 GENEROST TRADING EUROPE LTD 2106-202 GENEROST TRADING EUROPE LTD 2106-202 HELLIENCA MERCON SECURITIES SA 2005/201 GENEROST TRADING EUROPE LTD 2005/201 HELLIENCA MERCON SECURITIES SA 2005/201 MERT SECURITIES SA 2005/201 MERT SECURITIES SA 2009/201 PIREA SECURITIES SA 2009/201 ALPHA FINANCE INVESTMENT SERVICES SINGLE MEMBER SA 2009/201 BETA SECURITIES SA 2009/201 ALPHA FINANCE INVESTMENT FIRM SINGLE MEMBER SA 2000/201 GERENOST TRADING EUROPE LTD 1206/202 HELLIENCA AMERICAN SECURITIES SINGLE MEM		
ALPHA FINANCE INVESTMENT SERVICES SINGLE MEMBER SA 1004/2019 BETA SECURITIES S.A. 1004/2029 PIREAD SECURITIES SINGLE MEMBER SA 2009/2017 GREER/DOST TRADING EUROPE LTD 1206/2023 MERIT SECURITIES S.A. 2001/1909 PIREAD SECURITIES SINGLE MEMBER SA 2010/2006 EUROBANK EQUITIES INVESTMENT FIRM SINGLE MEMBER SA 2010/2006 EUROBANK EQUITIES SINGLE MEMBER SA 2010/2007 E		
BETA SECURITIES SA 2007/2017 MERIT SECURITIES SINGEL MEMBER SA 2007/2017 GREENPOST TRADING EUROPE L'TO 250,22019 NATIONAL SECURITIES SINGLE MEMBER SA 250,22019 NATIONAL SECURITIES SINGLE MEMBER SA 2001/1908 PIRALUS SECURITIES SA 4045/2015 ALPHA FINANCE INVESTMENT SERVICES SINGLE MEMBER SA 2070/2006 GERENOST TRADING EUROPE L'TO 1206/2023 HELLEINCE AMERICAN SECURITIES SA 2005/2015 MERIT SECURITIES SA 2005/2015 NATIONAL SECURITIES SA 2007/2014 ALPHA FINANCE INVESTMENT SERVICES SINGLE MEMBER SA 90701/200 BETA SECURITIES SA 2007/2014 ALPHA FINANCE INVESTMENT FIRM SINGLE MEMBER SA 2007/2014 GREENPOST TRADING EUROPE L'TO 2006/2015 MERIT SECURITIES SA 2007/2014 MERIT SECURITIES SA 2007/2014 MERIT SECURITIES SA 2007/2014 MERIT SECURITIE		
EUROBANK EQUITIES INVESTMENT FIRM SINGLE MEMBER SA 2009/2017 MERIT SECURITIES SA 250/2020 NATIONAL SECURITIES SINGLE MEMBER SA 2001/1900 PIRAZUS SECURITIES SINGLE MEMBER SA 2001/2000 PIRAZUS SECURITIES SINGLE MEMBER SA 09/01/2006 ALPHA FINANCE INVESTMENT SERVICES SINGLE MEMBER SA 09/01/2006 EUROBANK EQUITIES INVESTMENT FIRM SINGLE MEMBER SA 09/01/2006 GREENPOST TRADING EUROPE LTD 1206/2023 HELLEINC AMERICAN SECURITIES SA 2007/2004 LEON DEPOLAS SECURITIES SA 2007/2004 MERIT SECURITIES S.A 0009/2008 PAP PCR) MEN MARINER SEVURITIES S.A ALPHA FINANCE INVESTMENT SERVICES SINGLE MEMBER SA 0001/2006 PIRAZUS SECURITIES SIA 0001/2006 BETA SECURITIES S.A 0010/2006 BETA SECURITIES S.A 0010/2006 BETA SECURITIES S.A 0010/2006 BETA SECURITIES S.A 0010/2006 BETA SECURITIES S.A 0000/2002 BETA SECURITIES S.A 00001/2006 PIRAZUS SECURITIES S.A 0000/2007 PIRAZUS SECURITIES S.A 0000/2002 <td></td> <td></td>		
GREENPOST TRADING EUROPE LTD 1206/2023 MERT SECURITIES SA 250/2019 NATIONAL SCUENTIES SINGLE MEMBER SA 0405/2015 PIRAEUS SECURITIES SIA. 0405/2015 ATIONAL BANK (RS) TMINAL BANK (RS) ALPHA FINANCE INVESTMENT SERVICES SINGLE MEMBER SA 0901/2006 EUROBANK COUTIES INVESTMENT FIRM SINGLE MEMBER SA 210,0000 GREENPOST TRADING EUROPE LTD 1206/2023 HELLEINC ARRICANS ECCURITIES SA 2005/2015 LEON DEPOLAS SECURITIES SA 0809/2012 MERIT SECURITIES SA 0809/2012 PIRAEUS SECURITIES SA 0809/2012 ALPHA FINANCE INVESTMENT SERVICES SINGLE MEMBER SA 0901/2006 BETA SECURITIES S.A 1104/2022 BETA SECURITIES S.A 1104/2022 BETA SECURITIES S.A 1104/2022 BETA SECURITIES S.A 2507/2014 BETA SECURITIES S.A 2507/20		
MERIT SECURITIES SA 25022019 NATIONAL SECURITIES SINGLE MEMBER SA 02011900 PIRAEUS SECURITIES SINGLE MEMBER SA 0405205 ALPHAR FINANCE INVESTIMENT SERVICES SINGLE MEMBER SA 09012006 EUROBANK EQUITIES INVESTIMENT FIRM SINGLE MEMBER SA 22102000 GREENDOST TRADING EUROPE LTD 120662023 HELENIC AMERICAN SECURITIES SA 2507201 LEON DEPOLAS SCURITIES SA 2005205 MERIT SECURITIES SA 20071900 MERIT SECURITIES SA 20071900 MERIT SECURITIES SA 09071200 PIRAEUS SECURITIES SA 09071200 PIRAEUS SECURITIES SA 09071200 BETA SECURITIES SA 09071200 BETA SECURITIES SA 09071200 BETA SECURITIES SA 09071200 GREEN POST 22102006 BETA SECURITIES SA 09071200 GREEN POST TRADING EUROPE LTD 10062023 HELLENG AMERICAN SECURITIES SA 20072014 MERIT SECURITIES SA 20072014 MERIT SECURITIES SA 20072014 MERIT SECURITIES SINGLE MEMBER SA 2007200		
NATIONAL SECURITIES SINGLE MEMBER SA 4005170 PIREAUS SECURITIES S.A. 4006100 ANTONAL BANK (CR) Main Market A LPHA FINANCE INVESTMENT SERVICES SINGLE MEMBER SA 69011200 GEREIN-DST TRADING EUROPE, LTD 12006202 HELLEINE ARRICRAN SECURITIES S.A. 2005201 MERIT SECURITIES S.A. 30090201 NATIONAL SECURITIES S.A. 2007100 NATIONAL SECURITIES S.A. 30090201 NATIONAL SECURITIES S.A. 9007100 NATIONAL SECURITIES S.A. 9007201 NATIONAL SECURITIES S.A. 9007202 PIREAUS SECURITIES S.A. 9007200 ALPHA FINANCE INVESTMENT SERVICES SINGLE MEMBER SA 9007200 BETA SECURITIES S.A. 90071200 GELENOST TRADING EUROPE LTD 1200200 HELLEIN CAMERIA SECURITIES S.A. 22012000 GELENOST TRADING EUROPE LTD 22012000 HELLEIN CAMERIA SECURITIES S.A. 2007201 MERIT SECURITIES S.A. 2007201 NATIONAL SECURITIES S.A. 2007201 ALPHA FINANCE INVESTMENT SERVICES SINGLE MEMBER SA 10100200 PINEAUS SECU		
PIRAEUS SECURITIES S.A. 04050215 ATTONAL BANK (CR) Main Market ALPHA FINANCE INVESTMENT SERVICES SINGLE MEMBER SA 0901020 EUROBANK EQUITIES INVESTMENT FIRM SINGLE MEMBER SA 22710206 GURROBANK EQUITIES SINGLE MEMBER SA 25007201 HELEINC AMERICA SECURITIES S.A. 25007201 MERIT SECURITIES SINGLE MEMBER SA 03097202 PIRAEUS SECURITIES SINGLE MEMBER SA 03097201 PIRAEUS SECURITIES SINGLE MEMBER SA 09011000 PIRAEUS SECURITIES S.A. 09011000 APPA FINANCE INVESTMENT SERVICES SINGLE MEMBER SA 09011000 BETA SECURITIES S.A. 11014022 EUROBANK EQUITIES INVESTMENT FIRM SINGLE MEMBER SA 11014022 EUROBANK EQUITIES SINGLE MEMBER SA 22010006 GREENPOST TRADING EUROPE LTD 12008203 HELLEING AMERICAN SECURITIES S.A. 20032017 MERIT SECURITIES S.A. 20032017 AUFLAN FINANCE INVESTMENT FIRM SINGLE MEMBER SA 20032017 PIRABADK SCEURITIES SINCLE MEMBER SA 20032017 PIRABADK SCEURITIES SINCLE MEMBER SA 12102023 AUFLAH FINANCE INVESTMENT SERVICES SINGLE MEMBER SA 121172		
ATUNAL BANK (CR) ALPHA FINANCE INVESTMENT SERVICES SINGLE MEMBER SA EUROBANK EQUITIES INVESTMENT FIRM SINGLE MEMBER SA GREENPOST TRADING EUROPE LTD ALPHA FINANCE INVESTMENT SERVICES SINGLE MEMBER SA GREENPOST TRADING EUROPE LTD ALPHA FINANCE INVESTMENT SERVICES SINGLE MEMBER SA EVENT SECURITIES S.A MERIT SECURITIES S.A ALTONAL SECURITIES S.A ALTONAL SECURITIES S.N ALTONAL SECURITIES SINGLE MEMBER SA ALTONAL SECURITIES S.A ALPHA FINANCE INVESTMENT SERVICES SINGLE MEMBER SA BETA SECURITIES S.A ALPHA FINANCE INVESTMENT SERVICES SINGLE MEMBER SA BETA SECURITIES S.A ALPHA FINANCE INVESTMENT FIRM SINGLE MEMBER SA BETA SECURITIES S.A ALPHA FINANCE SURVESTMENT FIRM SINGLE MEMBER SA BETA SECURITIES S.A ALPHA FINANCE SURVESTMENT FIRM SINGLE MEMBER SA GREENPOST TRADING EUROPE LTD ALPHA FINANCE SURVESS SINGLE MEMBER SA ALPHA FINANCE SINGLE MEMBER SA ALPHA FINAN		
A ALPHA FINANCE INVESTMENT FIRM SINGLE MEMBER SA EUROBANK EQUITIES INVESTMENT FIRM SINGLE MEMBER SA EUROBANK EQUITIES INVESTMENT FIRM SINGLE MEMBER SA GREENPOST TRADING EUROPE LTD HELLEINC AMERICAN SECURITIES S.A. EURO DEPOLAS SECURITIES S.A. MERIT SECURITIES S.A. ANONOPAL SECURITIES S.A. ANONOPAL SECURITIES S.A. ANONOPAL SECURITIES SINGLE MEMBER SA PIRAEUS SECURITIES S.A. ALPHA FINANCE INVESTMENT SERVICES SINGLE MEMBER SA EUROBANK EQUITIES SINGLE MEMBER SA BETA SECURITIES S.A. ALPHA FINANCE INVESTMENT SERVICES SINGLE MEMBER SA EUROBANK EQUITIES INVESTMENT FIRM SINGLE MEMBER SA BETA SECURITIES S.A. ALPHA FINANCE INVESTMENT SERVICES SINGLE MEMBER SA GREENPOST TRADING EUROPE LTD ALPHA FINANCE INVESTMENT SERVICES SINGLE MEMBER SA EUROBANK EQUITIES SINGLE MEMBER SA ALPHA FINANCE INVESTMENT SERVICES SINGLE MEMBER SA EUROBANK EQUITIES SINGLE MEMBER SA ALPHA FINANCE INVESTMENT SERVICES SINGLE MEMBER SA EUROBANK EQUITIES INVESTMENT FIRM SINGLE MEMBER S		
EUROBANK EQUITIES INVESTMENT FIRM SINGLE MEMBER SA 227/02/06 GREENPOST TRADING EUROPE LTD 1206/2023 HELLENIC AMERICAN SECURITIES S.A. 2005/2015 MERIT SECURITIES S.A. 0309/2012 MATIONAL SECURITIES S. MA. 02011/900 MATIONAL SECURITIES S. MA. 0809/2012 PIRABUS SECURITIES S. A. 0809/102 BETA SECURITIES S. A. 0901/12006 BETA SECURITIES S.A. 0901/12006 BETA SECURITIES S.A. 1104/2022 EUROBANK EQUITIES INVESTMENT SERVICES SINGLE MEMBER SA 0901/12006 GREENPOST TRADING EUROPE LTD 1206/203 HELLENIC AMERICAN SECURITIES S.A. 2507/2014 MERIT SECURITIES S.A. 2507/2014 NATIONAL SECURITIES S.NEL MEMBER SA 2507/2014 MERIT SECURITIES S.NEL MEMBER SA 2507/2014 NITONAL SECURITIES S.NEL MEMBER SA 2507/2014 ALPHA FINANCE INVESTMENT FIRM SINGLE MEMBER SA 171/2020 ALPHA FINANCE INVESTMENT SERVICES SINGLE MEMBER SA 171/2020 EUROBANK EQUITIES INVESTMENT FIRM SINGLE MEMBER SA 11/12/2020 EUROBANK EQUITIES INVESTMENT FIRM SINGLE MEMBER SA 11/12/2020 <td></td> <td></td>		
GREENPOST TRADING EUROPE LTD 1206/2023 HELLENIC AMERICAN SECURITIES S.A. 2507/2014 LEON DEPOLAS SECURITIES S.A. 2005/2015 MERIT SECURITIES S.A. 3039/2012 NATIONAL SECURITIES SINGLE MEMBER SA 2021/1900 PIRAEUS SECURITIES S.A. 6089/2008 PAP (CR) Main Market ALPHA FINANCE INVESTMENT SERVICES SINGLE MEMBER SA 9701/2006 BETA SECURITIES S.A. 9701/2006 GREENPOST TRADING EUROPE LTD 1206/2023 HELLENIC AMERICAN SECURITIES S.A. 2201/02006 MERIT SECURITIES S.A. 2003/2011 NATIONAL SECURITIES S.A. 2003/2011 PIRAEUS SECURITIES S.A. 2003/2011 PIRAEUS SECURITIES S.A. 2003/2011 PIRAEUS SECURITIES S.A. 2003/2011 PIRAEUS SECURITIES S.A. 2010/1900 PIRAEUS SECURITIES S.A. 2010/1900 PIRAEUS SECURITIES S.A. 10405/2015 ALPHA FINANCE INVESTMENT SERVICES SINGLE MEMBER SA 101/12/2023 EUROBANK EQUITIES INVESTMENT SERVICES SINGLE MEMBER SA 10/12/2023 OPTIMA BANK S.A. 10/12/2023		
HELLENIC AMERICAN SECURITIES S.A. 2005/2015 LEON DEPOLAS SECURITIES S.A. 2005/2015 MERIT SECURITIES S.A. 2007/2014 NATIONAL SECURITIES SINGLE MEMBER SA. 2017/1190 PIRAEUS SECURITIES S.A. 2007/2014 PIRAEUS SECURITIES S.A. 2007/2014 ALPHA FINANCE INVESTMENT SERVICES SINGLE MEMBER SA. 2017/2026 BETA SECURITIES S.A. 1110/4/202 BETA SECURITIES S.A. 1110/4/202 EUROBANK EQUITIES INVESTMENT FIRM SINGLE MEMBER SA. 2017/2006 GREENPOST TRADING EUROPE LTD 1210/6/203 HELLENIC AMERICAN SECURITIES S.A. 2003/2017 HELLENIC AMERICAN SECURITIES S.A. 2003/2017 PIRAEUR SECURITIES S.A. 2003/2017 NATIONAL SECURITIES S.A. 2003/2017 PIRAEUR SECURITIES S.A. 2003/2017 PIRAEUR SECURITIES S.A. 2017/2014 ALPHA FINANCE INVESTMENT FIRM SINGLE MEMBER SA. 2017/2016 PIRAEUR SECURITIES S.A. 2017/2016 PIRAEUR SECURITIES S.A. 2017/2016 ALPHA FINANCE INVESTMENT SERVICES SINGLE MEMBER SA. 2017/2016 ALPHA FINANCE INVESTMENT SERVICES SINGLE MEMBER SA. 2017/2016 ALPHA FINANCE INVESTMENT SERVICES SINGLE MEMBER SA. 2017/2018 ALPHA FINANCE INVESTMENT SERVICES SINGLE MEMBER SA. 2017/2017/2017/2017/2017/2017/2017/2017/		
LEON DEPOLAS SECURITIES S.A. 20/05/2015 MERIT SECURITIES S.A. 03/09/2012 NATIONAL SECURITIES SINGLE MEMBER SA 20/01/1900 PAP 20/01/1901 PAP (CR) MAIN MARKET ALPHA FINANCE INVESTMENT SERVICES SINGLE MEMBER SA 09/01/2006 BETA SECURITIES S.A. 11/04/2022 EUROBANK EQUITIES INVESTMENT FIRM SINGLE MEMBER SA 22/10/2006 GREENPOST TRADING EUROPE LTD 12/06/2023 HELLENCA MERICAN SECURITIES S.A. 20/03/2017 MERIT SECURITIES S.A. 20/03/2017 PIRABUS SECURITIES SINGLE MEMBER SA 02/03/2017 NATIONAL SECURITIES SINGLE MEMBER SA 02/03/2017 PIRABUS SECURITIES SINGLE MEMBER SA 02/03/2017 PIRABUS SECURITIES SINGLE MEMBER SA 12/12/2023 EUROBANK EQUITIES INVESTMENT SERVICES SINGLE MEMBER SA 11/12/203 EUROBANK EQUITIES INVESTMENT SERVICES SINGLE MEMBER SA 11/11/2023 OPTIMA BANK S. A. 11/11/2023 EUROBANK EQUITIES INVESTMENT FIRM SINGLE MEMBER SA 11/11/2023		
MERIT SECURITIES SIA 03/09/2012 NATIONAL SECURITIES SINGLE MEMBER SA 02/01/1900 PIRAEUS SECURITIES S.A. 08/09/2008 PAP/CR) MEMBER SA 09/01/2006 BETHA FINANCE INVESTMENT SERVICES SINGLE MEMBER SA 09/01/2006 BETA SECURITIES S.A. 11/04/202 EUROBANK EQUITIES INVESTMENT FIRM SINGLE MEMBER SA 22/10/2006 GREENPOST TRADING EUROPE LTD 12/06/2023 HELLENIC AMERICAN SECURITIES S.A. 20/03/2017 MERIT SECURITIES S.A. 20/03/2017 NATIONAL SECURITIES SINGLE MEMBER SA 20/03/2017 PITMA BANK (R) TRADIANG ENVESTMENT SERVICES SINGLE MEMBER SA 20/01/1900 ALPHA FINANCE INVESTMENT SERVICES SINGLE MEMBER SA 11/12/2023 QPTIMA BANK S.A. 11/12/2023 QPTIMA BANK S.A. 06/11/202 REUNDBANK EQUITIES INVESTMENT FIRM SINGLE MEMBER SA 11/12/2023 QPTIMA BANK S.A. 11/12/2023		
NATIONAL SECURITIES SINGLE MEMBER SA 02/01/1900 PIRAEUS SECURITIES S. A. 08/09/2008 PAPUCRY		
PIRAEUS SECURITIES S. A. 06/09/2008 PAP (CR) Main Market ALPHA FINANCE INVESTMENT SERVICES SINGLE MEMBER SA 09/01/2006 BETA SECURITIES S. A. 11/04/2022 EUROBANK EQUITIES INVESTMENT FIRM SINGLE MEMBER SA 22/10/2006 GREENPOST TRADING EUROPE LTD 12/06/2023 HELLENIC AMERICAN SECURITIES S.A. 25/07/2014 MATIONAL SECURITIES S.A. 20/03/2017 NATIONAL SECURITIES S. A. 02/01/1900 PIRAEUS SECURITIES S. A. 04/05/2015 PIRAEUS SECURITIES S. A. 14/10/2003 PIRAEUS SECURITIES S. A. 11/12/2023 PIRAEUS SECURITIES S. A. 11/12/2023 PIRAEUS SECURITIES S. A. 11/12/2023 ALPHA FINANCE INVESTMENT SERVICES SINGLE MEMBER SA 11/12/2023 EUROBANK EQUITIES INVESTMENT FIRM SINGLE MEMBER SA 11/12/2023 OPTIMA BANK S.A. 06/11/2023 EUROBANK EQUITIES INVESTMENT FIRM SINGLE MEMBER SA		
PAP (CR) ALPHA FINANCE INVESTMENT SERVICES SINGLE MEMBER SA BETA SECURITIES S.A. EUROBANK EQUITIES INVESTMENT FIRM SINGLE MEMBER SA GREENPOST TRADING EUROPE LTD HELLENIC AMERICAN SECURITIES S.A. ANTIONAL SECURITIES SINGLE MEMBER SA ANTIONAL SECURITIES S.A. ANTIONAL SECURITIES S.A. ALPHA FINANCE INVESTMENT SERVICES SINGLE MEMBER SA ALPHA FINANCE INVESTMENT SERVICES SINGLE MEMBER SA ALPHA FINANCE INVESTMENT SERVICES SINGLE MEMBER SA ALPHA FINANCE INVESTMENT FIRM SINGLE MEMBER S		
ALPHA FINANCE INVESTMENT SERVICES SINGLE MEMBER SA BETA SECURITIES S.A. 11/04/2022 EUROBANK EQUITIES INVESTMENT FIRM SINGLE MEMBER SA GREENPOST TRADING EUROPE LTD 12/06/203 HELLENIC AMERICAN SECURITIES S.A. MERIT SECURITIES S.A. 02/07/2014 MERIT SECURITIES S.A. 02/03/2017 NATIONAL SECURITIES SINGLE MEMBER SA 02/01/1900 PIRAEUS SECURITIES S. A. 04/05/2015 PTIMA BANK (CR) ALPHA FINANCE INVESTMENT SERVICES SINGLE MEMBER SA 0PTIMA BANK (CR) ALPHA FINANCE INVESTMENT FIRM SINGLE MEMBER SA 0PTIMA BANK S.A. 06/11/2023 COPTIMA BANK S.A. 11/12/2023 COPTIMA BANK S.A. 11/12/2023		
BETA SECURITIES S.A. 11/04/2022 EUROBANK EQUITIES INVESTMENT FIRM SINGLE MEMBER SA 22/10/2006 GREENPOST TRADING EUROPE LTD 12/06/2023 HELLENIC AMERICAN SECURITIES S.A. 25/07/2014 MERIT SECURITIES S.A 20/03/2017 NATIONAL SECURITIES SINGLE MEMBER SA 02/01/1900 PIRAEUS SECURITIES S. A. 04/05/2015 PTIMA BANK (CR) Main Market ALPHA FINANCE INVESTMENT SERVICES SINGLE MEMBER SA 11/12/2023 GUROBANK EQUITIES INVESTMENT FIRM SINGLE MEMBER SA 06/11/2023 OPTIMA BANK S.A. 06/11/2023 RILINA PROPERTIES REIC (CR) Main Market EUROBANK EQUITIES INVESTMENT FIRM SINGLE MEMBER SA 11/12/2023		
EUROBANK EQUITIES INVESTMENT FIRM SINGLE MEMBER SA GREENPOST TRADING EUROPE LTD 12/06/2023 HELLENIC AMERICAN SECURITIES S.A. MERIT SECURITIES S.A NATIONAL SECURITIES SINGLE MEMBER SA 02/01/1900 PIRAEUS SECURITIES S. A. PIRAEUS SECURITIES S. A. ALPHA FINANCE INVESTMENT SERVICES SINGLE MEMBER SA EUROBANK EQUITIES INVESTMENT SERVICES SINGLE MEMBER SA 0PTIMA BANK S.A. RILINA PROPERTIES REIC (CR) EUROBANK EQUITIES INVESTMENT FIRM SINGLE MEMBER SA 11/12/2023 RILINA PROPERTIES REIC (CR) 11/12/2023 11/12/2023 11/12/2023		
GREENPOST TRADING EUROPE LTD HELLENIC AMERICAN SECURITIES S.A. MERIT SECURITIES S.A. NATIONAL SECURITIES SINGLE MEMBER SA PIRAEUS SECURITIES S. A. O4/05/2015 PTIMA BANK (CR) ALPHA FINANCE INVESTMENT SERVICES SINGLE MEMBER SA EUROBANK EQUITIES INVESTMENT FIRM SINGLE MEMBER SA OPTIMA BANK S.A. RELINA PROPERTIES REIC (CR) EUROBANK EQUITIES INVESTMENT FIRM SINGLE MEMBER SA 11/12/2023 11/12/2023 11/12/2023 11/12/2023 11/12/2023 11/12/2023 11/12/2023 11/12/2023		
HELLENIC AMERICAN SECURITIES S.A. 25/07/2014 MERIT SECURITIES S.A 20/03/2017 NATIONAL SECURITIES SINGLE MEMBER SA 20/1900 PIRAEUS SECURITIES S. A. 04/05/2015 PTIMA BANK (CR) Main Market ALPHA FINANCE INVESTMENT SERVICES SINGLE MEMBER SA 12/12/2023 EUROBANK EQUITIES INVESTMENT FIRM SINGLE MEMBER SA 11/12/2023 OPTIMA BANK S.A. 11/12/2023 RILINA PROPERTIES REIC (CR) Main Market EUROBANK EQUITIES INVESTMENT FIRM SINGLE MEMBER SA 11/12/2023 TILINA PROPERTIES REIC (CR) Main Market		
MERIT SECURITIES S.A NATIONAL SECURITIES SINGLE MEMBER SA 02/01/1900 PIRAEUS SECURITIES S. A. ALPHA FINANCE INVESTMENT SERVICES SINGLE MEMBER SA EUROBANK EQUITIES INVESTMENT SERVICES SINGLE MEMBER SA 0PTIMA BANK S.A. RILINA PROPERTIES REIC (CR) EUROBANK EQUITIES INVESTMENT FIRM SINGLE MEMBER SA 11/12/2023 11/12/2023		
NATIONAL SECURITIES SINGLE MEMBER SA PIRAEUS SECURITIES S. A. PIRAEUS SECURITIES SINGLE MEMBER SA ALPHA FINANCE INVESTMENT SERVICES SINGLE MEMBER SA EUROBANK EQUITIES INVESTMENT FIRM SINGLE MEMBER SA OPTIMA BANK S.A. RILINA PROPERTIES REIC (CR) Bain Market EUROBANK EQUITIES INVESTMENT FIRM SINGLE MEMBER SA 11/12/2023		
PIRAEUS SECURITIES S. A. PTIMA BANK (CR) ALPHA FINANCE INVESTMENT SERVICES SINGLE MEMBER SA EUROBANK EQUITIES INVESTMENT FIRM SINGLE MEMBER SA OPTIMA BANK S.A. RILINA PROPERTIES REIC (CR) EUROBANK EQUITIES INVESTMENT FIRM SINGLE MEMBER SA 11/12/2023 Main Market 11/12/2023 11/12/2023		
PTIMA BANK (CR) ALPHA FINANCE INVESTMENT SERVICES SINGLE MEMBER SA EUROBANK EQUITIES INVESTMENT FIRM SINGLE MEMBER SA OPTIMA BANK S.A. RILINA PROPERTIES REIC (CR) EUROBANK EQUITIES INVESTMENT FIRM SINGLE MEMBER SA 11/12/2023 Main Market 11/12/2023		
ALPHA FINANCE INVESTMENT SERVICES SINGLE MEMBER SA EUROBANK EQUITIES INVESTMENT FIRM SINGLE MEMBER SA OPTIMA BANK S.A. RILINA PROPERTIES REIC (CR) EUROBANK EQUITIES INVESTMENT FIRM SINGLE MEMBER SA 11/12/2023 Main Market 11/12/2023		
EUROBANK EQUITIES INVESTMENT FIRM SINGLE MEMBER SA OPTIMA BANK S.A. RILINA PROPERTIES REIC (CR) EUROBANK EQUITIES INVESTMENT FIRM SINGLE MEMBER SA 11/12/2023 Main Market 11/12/2023 11/12/2023		
OPTIMA BANK S.A. RILINA PROPERTIES REIC (CR) EUROBANK EQUITIES INVESTMENT FIRM SINGLE MEMBER SA 11/12/2023		
RILINA PROPERTIES REIC (CR) EUROBANK EQUITIES INVESTMENT FIRM SINGLE MEMBER SA 11/12/2023		
EUROBANK EQUITIES INVESTMENT FIRM SINGLE MEMBER SA 11/12/2023		

Securities Market Maker	Stock Category
Market Maker	Start Market Making
OTE (CR)	Main Market
ALPHA FINANCE INVESTMENT SERVICES SINGLE MEMBER SA	09/01/2006
BETA SECURITIES S.A.	11/04/2022
EUROBANK EQUITIES INVESTMENT FIRM SINGLE MEMBER SA	22/10/2006
GREENPOST TRADING EUROPE LTD	12/06/2023
HELLENIC AMERICAN SECURITIES S.A.	25/07/2014
LEON DEPOLAS SECURITIES S.A.	20/04/2015
MERIT SECURITIES S.A	20/03/2017
NATIONAL SECURITIES SINGLE MEMBER SA	02/01/1900
PIRAEUS SECURITIES S. A.	08/09/2008
P.P.A. S.A. (CR)	Main Market
EUROBANK EQUITIES INVESTMENT FIRM SINGLE MEMBER SA	06/02/2019
PAPOUTSANIS (CR)	Main Market
ALPHA FINANCE INVESTMENT SERVICES SINGLE MEMBER SA	19/11/2018
BETA SECURITIES S.A.	25/11/2013
PETROPOULOS PETROS (CR)	Main Market
EUROBANK EQUITIES INVESTMENT FIRM SINGLE MEMBER SA	01/04/2019
PANTELAKIS SECURITIES S.A.	16/03/2020
PIRAEUS FINANCIAL HOLD (CR)	Main Market
ALPHA FINANCE INVESTMENT SERVICES SINGLE MEMBER SA	15/04/2019
EUROBANK EQUITIES INVESTMENT FIRM SINGLE MEMBER SA	22/10/2006
EUROXX SECURITIES S.A.	15/02/2016
GREENPOST TRADING EUROPE LTD	12/06/2023
HELLENIC AMERICAN SECURITIES S.A.	25/07/2014
LEON DEPOLAS SECURITIES S.A.	30/11/2018
MERIT SECURITIES S.A	16/09/2013
NATIONAL SECURITIES SINGLE MEMBER SA	02/01/1900
PIRAEUS SECURITIES S. A.	16/02/2009
PPC (CR)	Main Market
ALPHA FINANCE INVESTMENT SERVICES SINGLE MEMBER SA	09/01/2006
BETA SECURITIES S.A.	01/02/2021
EUROBANK EQUITIES INVESTMENT FIRM SINGLE MEMBER SA	22/10/2006
GREENPOST TRADING EUROPE LTD	12/06/2023
HELLENIC AMERICAN SECURITIES S.A.	01/09/2014
MERIT SECURITIES S.A.	06/11/2017
NATIONAL SECURITIES SINGLE MEMBER SA	
	02/01/1900
PIRAEUS SECURITIES S. A.	28/09/2009
PREMIA (CR)	Main Market
BETA SECURITIES S.A.	01/06/2021
LEON DEPOLAS SECURITIES S.A.	05/12/2022
PANTELAKIS SECURITIES S.A.	23/12/2021
PROFILE SA (CR)	Main Market
OPTIMA BANK S.A.	03/04/2023
PANTELAKIS SECURITIES S.A.	01/07/2019
QUALITY & RELIABILITY SA (CR)	Main Market
OPTIMA BANK S.A.	03/01/2023
QUEST HOLDINGS (CR)	Main Market
BETA SECURITIES S.A.	26/03/2018
EUROBANK EQUITIES INVESTMENT FIRM SINGLE MEMBER SA	28/01/2019
REVOIL (CR)	Main Market
BETA SECURITIES S.A.	26/06/2023
SIDMA STEEL (CR)	Main Market
OPTIMA BANK S.A.	25/05/2023
SPACE HELLAS SA (CR)	Main Market
MERIT SECURITIES S.A	09/12/2022
TECHNICAL OLYMPIC SA (CR)	Main Market
OPTIMA BANK S.A.	05/07/2023
TERNA ENERGY (CR)	Main Market
EUROBANK EQUITIES INVESTMENT FIRM SINGLE MEMBER SA	24/05/2021
PIRAEUS SECURITIES S. A.	09/12/2019
THRACE PLASTICS SA (CR)	Main Market
	26/03/2018
ALPHA FINANCE INVESTMENT SERVICES SINGLE MEMBER SA	
EUROBANK EQUITIES INVESTMENT FIRM SINGLE MEMBER SA	26/03/2018
TITAN CEMENT (CB)	Main Market
BETA SECURITIES S.A.	01/02/2021
EUROBANK EQUITIES INVESTMENT FIRM SINGLE MEMBER SA	06/11/2019
PIRAEUS SECURITIES S. A.	18/01/2021
Hellenic Exchanges – Athens Stock Exchange S.A.	Section 6, 4/5

Securities	Stock Category
Market Maker	Start Market Making
TRADE ESTATES REIC (CR)	Main Market
EUROBANK EQUITIES INVESTMENT FIRM SINGLE MEMBER SA	08/11/2023
EUROBANK EQUITIES INVESTMENT FIRM SINGLE MEMBER SA	10/11/2023
PANTELAKIS SECURITIES S.A.	08/11/2023
PANTELAKIS SECURITIES S.A.	10/11/2023
TZIRAKIAN PROFIL (CR)	Main Market
LEON DEPOLAS SECURITIES S.A.	19/07/2021
/IOHALCO SA/NV (CB)	Main Market
ALPHA FINANCE INVESTMENT SERVICES SINGLE MEMBER SA	11/03/2008
EUROBANK EQUITIES INVESTMENT FIRM SINGLE MEMBER SA	04/03/2014
MERIT SECURITIES S.A	17/03/2014

	Underlyin	ng Asset										Derivatives Market					
Price max	Price min	Closing price	e change	Delivery Month	Open price	Price max	Price min	Last price	Closing price	Last Bid	Last Ask	Fixing price*	Life high	Life low	Trades	Volume	Open Interest
FTSE/Ath	nex Large	e Cap															(Trade Unit: 1 Index Point x 2€, Cash Settlemen
3,315.76	3,289.10	3,300.88	0.09%	February 2024	3,349.00	3,350.00	3,296.75	3,307.00	3,307.00				3,365.25		126	498	5,199
				March 2024	3,317.25	3,332.75	3,315.00	3,322.75	3,322.75				3,332.75		5	33	78
				April 2024					3,314.25								
				June 2024					3,325.75								
				September 2024					3,342.25								
				December 2024					3,359.00								 -
FTSE/Ath	nex Banks	s															(Trade Unit: 1 Index Point x 15€, Cash Settlement
1,153.66	1,134.64	1,142.77	-0.25%	March 2024	1,157.00	1,157.00	1,148.00	1,148.00	1,148.00				1,160.25		4	40	1,376
				June 2024					1,155.25								
				September 2024					1,161.00								
				December 2024					1,166.75								
MSCI GR	EECE RE	BASED															(Trade Unit: 1 Index Point x 2€, Cash Settlemen
5,352.62	5,301.60	5,328.94	0.15%	February 2024					5,304.00				5,164.75				80
				March 2024					5,323.00				5,260.00				3
				April 2024					5,347.00								
				May 2024					5,355.50								
				June 2024					5,365.75								
				July 2024					5,374.00								

5,392.75

5,419.50

Derivatives notes

Fixing prices and final open positions can be retrieved from the following path http://www.helex.gr/el/web/guest/statistics-end-of-day-derivatives

September 2024

December 2024

						tives Market	Derivat									ng Asset	Unde
Open Interest	ume	Vo	Trades	e low	Life high Lif	Fixing price*	Last Ask	Last Bid	ng price	t price Closi	rice min Las	rice max P	Open price P	Delivery Month	e change	Closing price	nax Price i
(Contract Size: 100 Securities, Physical Deli															A. (CR)	DING S.	E (IPTO)
24,431	88		11		2.35				2.19	2.19	2.19	2.23	2.23	March 2024	-1.13%	2.18	2.16
149					2.24				2.28					June 2024			
									2.23					September 2024			
									2.25					December 2024			
(Contract Size: 100 Securities, Physical Deli																S (CR)	AN AIRL
6,954	149		24		12.14				11.40	11.40	11.36	11.47	11.36	March 2024	1.07%	11.36	11.2
<u></u>									11.33					June 2024			
									11.39					September 2024			
									11.45				***	December 2024			
(Contract Size: 100 Securities, Physical Deli															CR)	HOLD (A SERVI
165,963	,774		188		1.64				1.60	1.60	1.59	1.62	1.59	March 2024	1.69%	1.595	1.56
					1.47				1.54					June 2024			
									1.59					September 2024			
									1.60					December 2024			
(Contract Size: 100 Securities, Physical Deli																(CR)	HELLAS
226					13.85				13.41					March 2024	0.30%	13.6	13.5
									13.67					June 2024			
									13.74					September 2024			
									13.81					December 2024			
(Contract Size: 100 Securities, Physical Deli																	S.A. (CR
1,171	93		77		1.96				1.68	1.68	1.68	1.73	1.70	March 2024	-0.47%	1.682	1.67
									1.70					June 2024			
									1.71					September 2024			
									1.72					December 2024			
(Contract Size: 100 Securities, Physical Deli																	BC AG (C
295	1		1		27.63				27.45	27.45	27.45	27.45	27.45	March 2024	-0.69%	27.2	27.1
									27.62					June 2024			
									27.76					September 2024			
									27.90					December 2024			
(Contract Size: 100 Securities, Physical Deli)	NGS (CB)	RGY HO
4,652	249		39		7.60				7.30	7.30	7.25	7.48	7.25	March 2024	1.81%	7.31	7.16
									7.24					June 2024			
									7.28					September 2024			
									7.31					December 2024			

Fixing prices and final open positions can be retrieved from the following path http://www.helex.gr/el/web/guest/statistics-end-of-day-derivatives

Hellenic Exchanges – Athens Stock Exchange S.A. Sales & Business Development Division

Section 7, 1/5

Year: 145 Trading Day No: 16 Tuesday, 23 January, 2024

Und	lerlying	y Asset									Derivat	tives Market					
Price max Pric	ce min C	losing price	change	Delivery Month	Open price P	rice max I	Price min La	st price Clos	sing price	Last Bid	Last Ask	Fixing price*	Life high	ife low	Trades	Volume	Open Interest
ELLAKTOR ((CR)			-													(Contract Size: 100 Securities, Physical Delivery
2.575	2.5	2.5	-2.34%	March 2024	2.57	2.58	2.52	2.53	2.53				2.79		21	81	1,899
				June 2024					2.58								
				September 2024					2.59								
				December 2024					2.61								
ELVALHALC	OR (CI	₹)	<u></u>														(Contract Size: 100 Securities, Physical Delivery
2.195 2	2.15	2.16	-0.69%	March 2024	2.20	2.21	2.17	2.17	2.17				2.31		14	46	4,293
				June 2024					2.19								
				September 2024					2.20								
				December 2024					2.22								
UROBANK	HOLDI	NGS (CI	R)														(Contract Size: 100 Securities, Physical Delivery
1.7895 1.	.741	1.7595	-1.48%	March 2024	1.79	1.79	1.75	1.75	1.75				1.80		50	1,383	29,115
				June 2024					1.80								
				September 2024					1.81								
				December 2024					1.82								
EYDAP S.A. ((CR)																(Contract Size: 100 Securities, Physical Delivery
6.06 5	5.98	6.02	0.50%	March 2024	6.06	6.08	6.06	6.07	6.07				6.35		4	13	3,843
				June 2024					6.04								
				September 2024					6.07								
				December 2024					6.10								
OURLIS (CF	R)																(Contract Size: 100 Securities, Physical Delivery
4 3.	.945	3.97	0.51%	March 2024	4.04	4.05	4.00	4.00	4.00				4.46		38	117	1,141
				June 2024					3.98								
				September 2024					4.00								
				December 2024					4.02								
GEK TERNA	(CR)																(Contract Size: 100 Securities, Physical Delivery
13.76	3.56	13.66	0.44%	March 2024	13.90	13.90	13.68	13.80	13.80				14.50		58	203	8,850
				June 2024					13.71								
				September 2024					13.78								
				December 2024					13.85								
HELLENIC EX	XCHAN	IGES-A.	S.E. (CR)														(Contract Size: 100 Securities, Physical Delivery
5.58 5	5.36	5.47	1.30%	March 2024	5.51	5.59	5.46	5.47	5.47				- 5.72		50	725	8,316
-	•			June 2024					5.45								
				September 2024					5.47								
				December 2024					5.50								

Derivatives notes

Fixing prices and final open positions can be retrieved from the following path http://www.helex.gr/el/web/guest/statistics-end-of-day-derivatives

Hellenic Exchanges – Athens Stock Exchange S.A. Sales & Business Development Division

Section 7, 2/5

					tives Market	Deriva									g Asset	Jnderlyir	
Open Interest	Volume	Trades	e low	Life high Life	Fixing price*	Last Ask	Last Bid	ing price	st price Clos	rice min La	rice max P	Open price P	Delivery Month	change	Closing price	Price min	Price max
(Contract Size: 100 Securities, Physical Deli															Y (CR)	2 ENERC	HELLENi
5,590	242	68		7.88				7.23	7.23	7.15	7.30	7.15	March 2024	0.42%	7.17	7.13	7.25
								7.20					June 2024				
								7.24					September 2024				
								7.27					December 2024				
(Contract Size: 100 Securities, Physical Deli														2)	NGS (CR	M HOLD	NTRACO
6,979	997	155		3.62				3.53	3.53	3.45	3.62	3.46	March 2024	2.92%	3.52	3.39	3.575
								3.45					June 2024				
								3.47					September 2024				
								3.48					December 2024				
(Contract Size: 100 Securities, Physical Deli																T (CR)	NTRAKA
3,590	134	35		5.02				4.88	4.88	4.88	5.02	4.98	March 2024	-1.10%	4.945	4.915	5.1
								5.04					June 2024				
								5.07					September 2024				
								5.09					December 2024				
(Contract Size: 100 Securities, Physical Deli																A (CR)	IUMBO S
950	124	36		26.77				26.77	26.77	26.59	26.77	26.60	March 2024	1.36%	26.84	26.3	26.84
								26.70					June 2024				
								26.84					September 2024				
								26.97					December 2024				
(Contract Size: 100 Securities, Physical Deli														A (CR)	MENT SA	EVELOP	AMDA I
6,125				7.30				7.10					March 2024	0.50%	7.065	7	7.09
								7.09					June 2024				
								7.12					September 2024				
								7.16					December 2024				
(Contract Size: 100 Securities, Physical Deli																	⁄IIG (CR)
80				5.30				4.60					March 2024	1.74%	4.67	4.5	4.67
								4.63					June 2024				
								4.65					September 2024				
								4.67					December 2024				
(Contract Size: 100 Securities, Physical Deli																IL (CR)	/OTOR
500	84	12		26.00				25.67	25.67	25.56	26.00	25.70	March 2024	0.55%	25.56	25.22	25.56
								25.63					June 2024				
								25.76					September 2024				

Fixing prices and final open positions can be retrieved from the following path http://www.helex.gr/el/web/guest/statistics-end-of-day-derivatives

Hellenic Exchanges – Athens Stock Exchange S.A. Sales & Business Development Division

Section 7, 3/5

					ntives Market	Deriva									g Asset	Inderlyin	ı
Open Interest	Volume	Trades	N	Life high Life low	Fixing price*	Last Ask	Last Bid	ing price	st price Clos	rice min Las	rice max P	Open price P	Delivery Month	e change	Closing price	Price min (Price max
(Contract Size: 100 Securities, Physical Deliv																OS (CR)	1YTILINE
3,537	129	38		39.50				39.29	39.29	39.26	39.50	39.40	March 2024	-0.25%	39.2	38.9	39.3
								39.63					June 2024				
								39.83					September 2024				
								40.03					December 2024				
(Contract Size: 100 Securities, Physical Deliv															CR)	BANK	IATIONA
17,295	1,441	97		7.05				6.84	6.84	6.83	6.97	6.93	March 2024	-0.58%	6.85	6.81	6.944
								6.95					June 2024				
								6.98					September 2024				
								7.02					December 2024				
(Contract Size: 100 Securities, Physical Deliv																2)	PAP (CI
1,370	116	14		16.30				16.07	16.07	16.07	16.30	16.15	March 2024	-0.44%	15.99	15.89	16.2
								16.19					June 2024				
								16.28					September 2024				
								16.36					December 2024				
(Contract Size: 100 Securities, Physical Deliv															2)	ANK (CF	PTIMA I
80				7.78				7.26					March 2024	0.27%	7.39	7.33	7.45
								7.43					June 2024				
								7.47					September 2024				
								7.51					December 2024				
(Contract Size: 100 Securities, Physical Deliv																	TE (CR)
8,318	97	20		13.69				13.12	13.12	13.03	13.27	13.03	March 2024	0.31%	13.04	12.95	13.16
								13.11					June 2024				
								13.17					September 2024				
								13.24					December 2024				
(Contract Size: 100 Securities, Physical Deliv																. (CR)	P.A. S.
113	2	2		24.96				24.32	24.32	24.19	24.32	24.19	March 2024	-1.61%	24.5	24	24.55
								25.11					June 2024				
								25.23					September 2024				
								25.36					December 2024				
(Contract Size: 100 Securities, Physical Deliv														D (CR)	AL HOLI	FINANCI	IRAEUS
91,355	3,908	207		3.55				3.47	3.47	3.45	3.53	3.52	March 2024	0.12%	3.45	3.432	3.508
								3.47					June 2024				
								3.49					September 2024				
								3.51					December 2024				

Fixing prices and final open positions can be retrieved from the following path http://www.helex.gr/el/web/guest/statistics-end-of-day-derivatives

Hellenic Exchanges – Athens Stock Exchange S.A. Sales & Business Development Division

Section 7, 4/5

Daily Official List	Year: 145 Trading Day No: 16
Section 7: Stock Futures	Tuesday, 23 January, 2024

U	Inderlyin	g Asset									Derivati	ives Market					
Price max I	Price min C	Closing price	change	Delivery Month	Open price P	rice max	Price min La	st price Clos	sing price	Last Bid	Last Ask	Fixing price*	Life high	Life low	Trades	Volume	Open Interest
PC (CR)																	(Contract Size: 100 Securities, Physical Deliv
12.56	12.2	12.48	1.96%	March 2024	12.49	12.66	12.31	12.52	12.52				12.66		242	1,689	29,246
				June 2024					12.34								
				September 2024					12.40								
				December 2024					12.47								
UEST HC	OLDINGS	(CR)															(Contract Size: 100 Securities, Physical Deliv
5.5	5.36	5.5	1.10%	March 2024	5.43	5.43	5.43	5.43	5.43				5.70		2	10	108
				June 2024					5.49								
				September 2024					5.51								
				December 2024					5.54								
ERNA EN	NERGY (0	CR)															(Contract Size: 100 Securities, Physical Deliv
15.3	14.83	14.87	-2.04%	March 2024	15.38	15.39	14.93	15.05	15.05				16.55		72	279	16,895
				June 2024					15.31								
				September 2024					15.38								
				December 2024					15.46								
ITAN CEN	MENT (CI	B)															(Contract Size: 100 Securities, Physical Deliv
22.7	22.15	22.6	1.57%	March 2024	22.36	22.55	22.36	22.55	22.55				22.55		7	9	405
				June 2024					22.44								
				September 2024					22.55								
				December 2024					22.66								
'IOHALCC	O SA/NV	(CB)															(Contract Size: 100 Securities, Physical Deliv
6.07	5.95	5.98	0.50%	March 2024	6.05	6.10	6.01	6.01	6.01				6.33		26	121	4,494
				June 2024					6.00								
				September 2024					6.03								
				December 2024					6.06								

 $Fixing \ prices \ and \ final \ open \ positions \ can \ be \ retrieved \ from \ the \ following \ path \ \underline{http://www.helex.gr/el/web/guest/statistics-end-of-day-derivatives}$

Hellenic Exchanges – Athens Stock Exchange S.A. Sales & Business Development Division

Section 7, 5/5

Tuesday, 23 January, 2024

FTSE/Athex Large Cap

(Trade Unit: 1 Index Point x 2€ - Excercise Style: European, Cash Settlement)

3		
	Call Options	Put Options

				Februar	-						March				Other Months				Februa	-						March	2024		Other Months	
Excerise Price	Open price	Price ma:	x Price min	Last price	Closing price	Volume	Open Interest	Open price	Price max	Price min	Last price	Closing price	Volume Op	en Interest	Volume Open Interest	Open price	Price max	Price min	Last price	Closing price	Volume	Open Interest	Open price	Price max	Price min	Last price	Closing price	Volume Open Interest	Volume Open Interest	Excerise Price
2,200	-	-	-	-	-	-	-	0.00	0.00	0.00	-	1,106.00	-	-	-	-	-	-	-		-	-	0.00	0.00	0.00	-	0.01			2,200
2,250	-	-	-	-		-	-	0.00	0.00	0.00	-	1,056.00				-	-	-		-	-	-	0.00	0.00	0.00	-	0.01			2,250
2,300		-	-	-	-	-		0.00	0.00	0.00	-	1,006.00		-			-	-	-	-	-	-	0.00	0.00	0.00	-	0.01			2,300
2,350	-			-	-	-	-	0.00	0.00	0.00		956.00				-				-		-	0.00	0.00	0.00		0.01			2,350
2,400		-	-	-	-	-		0.00	0.00	0.00	-	907.00		-			-	-	-	-	-	-	0.00	0.00	0.00	-	0.01			2,400
2,450	-	-	-	-	-	-	-	0.00	0.00	0.00	-	857.00		-		-	-	-	-	-	-	-	0.00	0.00	0.00	-	0.01			2,450
2,500	-	-	-	-	-	-	-	0.00	0.00	0.00	-	807.00		-		-	-	-	-	-	-	-	0.00	0.00	0.00	-	0.01			2,500
2,550	-	-	-	-	-	-	-	0.00	0.00	0.00	-	757.00		-		-	-	-	-	-	-	-	0.00	0.00	0.00	-	0.01			2,550
2,600		-	-	-	-	-		0.00	0.00	0.00	-	707.00		-			-	-	-	-	-	-	0.00	0.00	0.00	-	0.04			2,600
2,650	-	-	-	-	-	-	-	0.00	0.00	0.00	-	657.00		-		-	-	-	-	-	-	-	0.00	0.00	0.00	-	0.10			2,650
2,700	-	-	-	-	-	-	-	0.00	0.00	0.00	-	608.00		-		-	-	-	-	-	-	-	0.00	0.00	0.00	-	0.23			2,700
2,750	-	-	-	-	-	-	-	0.00	0.00	0.00	-	558.00		-		-	-	-	-	-	-	-	0.00	0.00	0.00	-	0.50			2,750
2,800	0.00	0.00	0.00	-	506.00	-	-	0.00	0.00	0.00	-	509.00				0.00	0.00	0.00	-	0.03	-	-	0.00	0.00	0.00	-	1.00			2,800
2,850	0.00	0.00	0.00	-	456.00	-	-	0.00	0.00	0.00	-	460.00				0.00	0.00	0.00	-	0.09	-	-	0.00	0.00	0.00	-	2.00			2,850
2,900	0.00	0.00	0.00	-	406.00	-		0.00	0.00	0.00	-	412.00		-		0.00	0.00	0.00	-	0.28	-	-	0.00	0.00	0.00	-	3.70			2,900
2,950	0.00	0.00	0.00	-	357.00	-	-	0.00	0.00	0.00	-	365.00				0.00	0.00	0.00	-	0.76	-	-	0.00	0.00	0.00	-	6.40			2,950
3,000	0.00	0.00	0.00	-	308.00	-	-	0.00	0.00	0.00	-	319.00		-		0.00	0.00	0.00	-	1.90	-	-	0.00	0.00	0.00	-	10.50			3,000
3,050	0.00	0.00	0.00	-	261.00	-	80	0.00	0.00	0.00	-	275.00		-		0.00	0.00	0.00	-	4.10	-	28	0.00	0.00	0.00	-	16.75			3,050
3,100	0.00	0.00	0.00	-	215.00	-	41	0.00	0.00	0.00	-	234.00				0.00	0.00	0.00	-	8.30	-	4	0.00	0.00	0.00	-	25.50			3,100
3,150	0.00	0.00	0.00	-	172.00	-	61	0.00	0.00	0.00	-	196.00		-		17.00	0.00	17.00	17.00	17.00	1	60	0.00	0.00	0.00	-	37.00			3,150
3,200	135.00	135.00	135.00	135.00	135.00	1	41	0.00	0.00	0.00	-	161.00		-		0.00	135.00	0.00	-	26.75	-	121	0.00	0.00	0.00	-	52.00			3,200
3,250	99.00	99.00	99.00	99.00	99.00	1	2	0.00	0.00	0.00	-	130.00		-		40.00	99.00	40.00	40.00	40.00	1	12	0.00	0.00	0.00	-	71.00	- 1		3,250
3,300	77.00	77.00	71.50	71.50	71.50	2	1	0.00	0.00	0.00	-	103.00		-		55.00	77.00	55.00	55.00	55.00	20	40	0.00	0.00	0.00	-	94.00			3,300
3,350	50.00	57.00	49.00	50.00	50.00	4	40	0.00	0.00	0.00		80.50		-		0.00	57.00	0.00		92.00	-	20	0.00	0.00	0.00	-	121.00			3,350
3,400	0.00	0.00	0.00	-	32.25	-	-	0.00	0.00	0.00	-	61.50		-		0.00	0.00	0.00	-	125.00	-	-	0.00	0.00	0.00	-	152.00			3,400
3,450	0.00	0.00	0.00	-	20.25	-	-	0.00	0.00	0.00		45.75				0.00	0.00	0.00		163.00	-	-	0.00	0.00	0.00	-	186.00			3,450
3,500	0.00	0.00	0.00		12.00	-	-	0.00	0.00	0.00	-	33.50		-		0.00	0.00	0.00	-	205.00	-		0.00	0.00	0.00	-	224.00			3,500
3,550	0.00	0.00	0.00		6.80	-	-	0.00	0.00	0.00	-	24.00				0.00	0.00	0.00		250.00	-		0.00	0.00	0.00		264.00			3,550
	Totals:					8	266						0	0	0 0						22	285						0 1	0 0	
	Number o	of Trades:					8						0		0							3						0	0	

ALPHA SERVICES HOLD (CR)

Number of Trades:

(Contract Size: 100 Securities, Excercise Style: American, Physical Delivery)

				C	all Options	S												Put O	otions					
		February 2024					March 2024			Other Months			Febru	ary 2024						March 2024			Other Months	
Excerise Price	Open Price max Price mi price	in Last price Closing price Vo	olume O _l	pen Interest	Open P price	rice max Pric	e min Last price Closing pric	e Volume	Open Interest	Volume Open Interest	Open price	Price max	Price min Last price	e Closing price	Volume	Open Interest	Open price	Price max	Price min La	ast price Closing price	Volume	Open Interest	Volume Open Interes	Excerise Price
0.800					0.000	0.000 0.0	000 0.772		-							-	0.000	0.000	0.000	0.001	-	-		0.008
0.850			-	-	0.000	0.000 0.0	000 0.722	-	-						-	-	0.000	0.000	0.000	0.001	-	-		0.009
0.900				-	0.000	0.000 0.0	000 0.673	-	-							-	0.000	0.000	0.000	0.002	-	-		0.009
0.950			-	-	0.000	0.000 0.0	000 0.623	-	-							-	0.000	0.000	0.000	0.003		-		0.010
1.000	0.000 0.000 0.000	0.571		-	0.000	0.000 0.0	000 0.573	-	-		0.000	0.000	0.000	0.001		-	0.000	0.000	0.000	0.001	-			0.010
1.100	0.000 0.000 0.000	0.472	-	-	0.000	0.000 0.0	000 0.473	-	-		0.000	0.000	0.000	0.001	-	-	0.000	0.000	0.000	0.001	-	-		0.011
1.200	0.000 0.000 0.000	0.372		-	0.000	0.000 0.0	000 0.374	-	-		0.000	0.000	0.000	0.001		-	0.000	0.000	0.000	0.002	-	-		0.012
1.300	0.000 0.000 0.000	0.273	-	-	0.000	0.000 0.0	000 0.277	-	-		0.000	0.000	0.000	0.001		-	0.000	0.000	0.000	0.003		-		0.013
1.400	0.000 0.000 0.000	0.180		-	0.000	0.000 0.0	000 0.188	-	-		0.000	0.000	0.000	0.008		-	0.000	0.000	0.000	0.014	-			0.014
1.500	0.000 0.000 0.000	0.102	-	-	0.000	0.000 0.0	000 0.114	-	-		0.000	0.000	0.000	0.030		-	0.000	0.000	0.000	0.040		-		0.015
1.600	0.000 0.000 0.000	0.048		-	0.000	0.000 0.0	000 0.061	-	-		0.000	0.000	0.000	0.076		-	0.000	0.000	0.000	0.087	-	-		0.016
1.700	0.000 0.000 0.000	0.018	-	-	0.000	0.000 0.0	000 0.028	-	-		0.000	0.000	0.000	0.146		-	0.000	0.000	0.000	0.154		-		0.017
1.800	0.000 0.000 0.000	0.006		-	0.000	0.000 0.0	000 0.012	-	-		0.000	0.000	0.000	0.234		-	0.000	0.000	0.000	0.238	-			0.018
1.900	0.000 0.000 0.000	0.001	-	-	0.000	0.000 0.0	000 0.004				0.000	0.000	0.000	0.330	-		0.000	0.000	0.000	0.331		-		0.019
2.000	0.000 0.000 0.000	0.001		-	0.000	0.000 0.0	000 0.001				0.000	0.000	0.000	0.430			0.000	0.000	0.000	0.430		-		0.020
2.200	0.000 0.000 0.000	0.001	-	-	0.000	0.000 0.0	000 0.001				0.000	0.000	0.000	0.630			0.000	0.000	0.000	0.630				0.022
2.400					0.000	0.000 0.0	000 0.001										0.000	0.000	0.000	0.830		-		0.024
	Totals:		0	0	-			0	0	0 0					0	0					0	0	0 0	_

0.00

(Contract Size: 100 Securities, Excercise Style: American, Physical Delivery)

National B	ANK (CR)
------------	-------	-----

Call Options

Put	t Options
-----	-----------

			Febr	uary 2024						March 2024			Other Months				February 2024						March 2024			Other Months	
Excerise Price	Open price	Price ma	Price min Last pr	ice Closing price	Volume O	pen Interest	Open price	Price max	Price min L	ast price Closing price	Volume	Open Interest	Volume Open Interes	Open price	Price max	Price min La	ast price Closing price	Volume	Open Interest	Open price	Price max	Price min La	st price Closing price	Volume	Open Interest	Volume Open Intere	est Excerise Price
3.200					-		0.000	0.000	0.000	3.70	-							-		0.000	0.000	0.000	0.001	-	-		0.032
3.400					-	-	0.000	0.000	0.000	3.50	-								-	0.000	0.000	0.000	0.001		-		0.034
3.600					-	-	0.000	0.000	0.000	3.30	-	-						-	-	0.000	0.000	0.000	0.001	-	-		0.036
3.800					-	-	0.000	0.000	0.000	3.10	-							-		0.000	0.000	0.000	0.002				0.038
4.000	0.000	0.000	0.000	2.90	-	-	0.000	0.000	0.000	2.90		-		0.000	0.000	0.000	0.001	-		0.000	0.000	0.000	0.001		-		0.040
4.400	0.000	0.000	0.000	2.50	-	-	0.000	0.000	0.000	2.50	-	-		0.000	0.000	0.000	0.001	-	-	0.000	0.000	0.000	0.001	-	-		0.044
4.800	0.000	0.000	0.000	2.10	-	-	0.000	0.000	0.000	2.10	-	-		0.000	0.000	0.000	0.001	-		0.000	0.000	0.000	0.001	-	-		0.048
5.200	0.000	0.000	0.000	1.70	-	-	0.000	0.000	0.000	1.71	-	-		0.000	0.000	0.000	0.001	-	-	0.000	0.000	0.000	0.004	-	-		0.052
5.600	0.000	0.000	0.000	1.30	-	-	0.000	0.000	0.000	1.33	-	-		0.000	0.000	0.000	0.002	-	10	0.000	0.000	0.000	0.020		-		0.056
6.000	0.000	0.000	0.000	0.913	-	-	0.000	0.000	0.000	0.971	-	-		0.000	0.000	0.000	0.015	-	3	0.000	0.000	0.000	0.063	-	-		0.060
6.400	0.000	0.000	0.000	0.565	-	-	0.000	0.000	0.000	0.661	-	-		0.000	0.000	0.000	0.066	-	-	0.000	0.000	0.000	0.153		-		0.064
6.800	0.000	0.000	0.000	0.298	-	-	0.000	0.000	0.000	0.421	-	-		0.000	0.000	0.000	0.199	-	-	0.000	0.000	0.000	0.312	-	-		0.068
7.200	0.000	0.000	0.000	0.129	-	-	0.000	0.000	0.000	0.246	-	3		0.000	0.000	0.000	0.431	-	-	0.000	0.000	0.000	0.537		-		0.072
7.600	0.000	0.000	0.000	0.046	-	-	0.000	0.000	0.000	0.134	-	-		0.000	0.000	0.000	0.748	-	-	0.000	0.000	0.000	0.826	-	-		0.076
8.000	0.000	0.000	0.000	0.013	-	-	0.000	0.000	0.000	0.066	-	-		0.000	0.000	0.000	1.12	-	-	0.000	0.000	0.000	1.16	-	-		0.080
8.400	0.000	0.000	0.000	0.003	-	-	0.000	0.000	0.000	0.031	-			0.000	0.000	0.000	1.51	-	-	0.000	0.000	0.000	1.53		-		0.084
8.800	0.000	0.000	0.000	0.001	-	-	0.000	0.000	0.000	0.014	-	-		0.000	0.000	0.000	1.91	-	-	0.000	0.000	0.000	1.91		-		0.088
	Totals:				0	0					0	3	0 0					0	13					0	230	0 0	_
	Number	of Trades:			(0						0	0	_					0.00	-					0	0	_

OPAP (CR)

(Contract Size: 100 Securities, Excercise Style: American, Physical Delivery)

			Call Options			Put Options	
	Febr	uary 2024	March 2024	Other Months	February 2024	March 2024	Other Months
xcerise	Open Price max Price min Last priprice	ice Closing price Volume Open Int	erest Open Price max Price min Last price Closing price Volume Open Integrice	erest Volume Open Interest	Open Price max Price min Last price Closing price Volume Open Interest	Open Price max Price min Last price Closing price Volume Open Interest	Volume Open Interest Exc
9.600	0.000 0.000 0.000	6.47	0.000 0.000 0.000 6.49		0.000 0.000 0.000 0.001	0.000 0.000 0.000 0.001	
10.000	0.000 0.000 0.000	6.07	0.000 0.000 0.000 6.09		0.000 0.000 0.000 0.001	0.000 0.000 0.000 0.001	

				duly 2024							Widi Ci i Z					vioritiis				1 CDI dai y 2024							March 2024				Other mor	11110	
Excerise Price	Open price	Price max	Price min Last p	ice Closing price	Volum	Орег	n Interest	Open price	Price max	Price min L	ast price Cl	osing price	Volume	Open Interest	Volume	Open Interest	Open price	Price max	Price min	Last price Closing pri	ce Volun	Open I	nterest	Open price	Price max	Price min	Last price Closing	price V	olume O	pen Interest	Volume Open	Interest	Excerise Price
9.600	0.000	0.000	0.000	6.47			-	0.000	0.000	0.000		6.49	-	-			0.000	0.000	0.000	0.001	-			0.000	0.000	0.000	0.00	01	-				0.096
10.000	0.000	0.000	0.000	6.07	-		-	0.000	0.000	0.000		6.09	-	-			0.000	0.000	0.000	0.001	-			0.000	0.000	0.000	0.00	01	-	-			0.100
11.000	0.000	0.000	0.000	5.08	-		-	0.000	0.000	0.000		5.09	-	-			0.000	0.000	0.000	0.001	-			0.000	0.000	0.000	0.00	01		-			0.110
12.000	0.000	0.000	0.000	4.08	-		-	0.000	0.000	0.000		4.10	-	-			0.000	0.000	0.000	0.001	-			0.000	0.000	0.000	0.00	01	-	-			0.120
13.000	0.000	0.000	0.000	3.08	-		-	0.000	0.000	0.000		3.10	-	-			0.000	0.000	0.000	0.001	-			0.000	0.000	0.000	0.00	02		-			0.130
14.000	0.000	0.000	0.000	2.08	-		-	0.000	0.000	0.000		2.13	-	-			0.000	0.000	0.000	0.002	-			0.000	0.000	0.000	0.02	28	-	-			0.140
15.000	0.000	0.000	0.000	1.13	-		-	0.000	0.000	0.000		1.26	-	-			0.000	0.000	0.000	0.047	-			0.000	0.000	0.000	0.15	54		-			0.150
16.000	0.000	0.000	0.000	0.408	-		167	0.000	0.000	0.000		0.605	-	-			0.000	0.000	0.000	0.327	-			0.000	0.000	0.000	0.50	01	-	-			0.160
17.000	0.000	0.000	0.000	0.083	-		-	0.000	0.000	0.000		0.231	-	-			0.000	0.000	0.000	1.01	-			0.000	0.000	0.000	1.1	3		-			0.170
18.000	0.000	0.000	0.000	0.008	-		-	0.000	0.000	0.000		0.068	-	-			0.000	0.000	0.000	1.94	-			0.000	0.000	0.000	1.9	8	-	-			0.180
19.000	0.000	0.000	0.000	0.001	-		-	0.000	0.000	0.000		0.015	-	-			0.000	0.000	0.000	2.94	-			0.000	0.000	0.000	2.9	4		-			0.190
20.000	0.000	0.000	0.000	0.001	-		-	0.000	0.000	0.000		0.003	-	-			0.000	0.000	0.000	3.94	-			0.000	0.000	0.000	3.9	4	-	-			0.200
22.000	0.000	0.000	0.000	0.001	-		-	0.000	0.000	0.000		0.001	-	-			0.000	0.000	0.000	5.94	-			0.000	0.000	0.000	5.9	4	-	-			0.220
24.000					-		-	0.000	0.000	0.000		0.001	-	-							-			0.000	0.000	0.000	7.9	4	-	-			0.240
	Totals:				0		167						0	0	0	0					0		0						0	0	0	0	
	Number o	of Trades:				0								0		0						0.00								0	0		

OTE (CR) (Contract Size: 100 Securities, Excercise Style: American, Physical Delivery) Call Ontions Put Ontions

	Call Options																					Put O	otions									
				Februar	•						March 2024			Other I	Months				Februar	•						March 2024				Other M	onths	
Excerise Price	Open price	Price ma	x Price mir	Last price	Closing price	Volume	Open Interest	Open price	Price max	Price min L	ast price Closing pric	e Volume	Open Interest	Volume	Open Interest	Open price	Price max	Price min	Last price (Closing price \	Volume	Open Interest	Open price	Price max	Price min L	ast price Closing	price Vol	lume O	pen Interest	Volume Op	en Interest	Excerise Price
9.200	0.000	0.000	0.000		3.81	-	-	0.000	0.000	0.000	3.83		-			0.000	0.000	0.000		0.001	-	-	0.000	0.000	0.000	0.00	1					0.092
9.600	0.000	0.000	0.000		3.41	-	-	0.000	0.000	0.000	3.43	-	-			0.000	0.000	0.000		0.001	-	-	0.000	0.000	0.000	0.00	1	-	-			0.096
10.000	0.000	0.000	0.000		3.01	-	-	0.000	0.000	0.000	3.03					0.000	0.000	0.000		0.001	-		0.000	0.000	0.000	0.00	1		-			0.100
11.000	0.000	0.000	0.000		2.02	-	-	0.000	0.000	0.000	2.05	-	-			0.000	0.000	0.000		0.001	-	-	0.000	0.000	0.000	0.01	4	-	-			0.110
12.000	0.000	0.000	0.000		1.05	-	-	0.000	0.000	0.000	1.15					0.000	0.000	0.000		0.038	-		0.000	0.000	0.000	0.11	5		-			0.120
13.000	0.296	0.296	0.296	0.296	0.296	5	-	0.000	0.000	0.000	0.495	-				0.263	0.263	0.263	0.263	0.263	5	5	0.000	0.000	0.000	0.46	0	-	-			0.130
14.000	0.000	0.000	0.000		0.053	-	1	0.000	0.000	0.000	0.157	-	-			0.000	0.000	0.000		1.04	-		0.000	0.000	0.000	1.12	<u>)</u>		-			0.140
15.000	0.000	0.000	0.000		0.004	-	-	0.000	0.000	0.000	0.036	-	-			0.000	0.000	0.000		2.00	-	-	0.000	0.000	0.000	2.01		-	-			0.150
16.000	0.000	0.000	0.000		0.002	-	-	0.000	0.000	0.000	0.006					0.000	0.000	0.000		3.00	-		0.000	0.000	0.000	3.00)		-			0.160
17.000	0.000	0.000	0.000		0.001	-	-	0.000	0.000	0.000	0.001	-	-			0.000	0.000	0.000		4.00	-		0.000	0.000	0.000	4.00)	-	-			0.170
18.000	0.000	0.000	0.000		0.001	-	-	0.000	0.000	0.000	0.001					0.000	0.000	0.000		5.00	-		0.000	0.000	0.000	5.00)		-			0.180
19.000						-	-	0.000	0.000	0.000	0.001	-	-								-	-	0.000	0.000	0.000	6.00)	-	-			0.190
20.000						-	-	0.000	0.000	0.000	0.001	-	-								-		0.000	0.000	0.000	7.00)		-			0.200
22.000						-	-	0.000	0.000	0.000	0.001		-								-	-	0.000	0.000	0.000	9.00)	-				0.220
	Totals:					5	1					0	0	0	0						5	5						0	0	0	0	
	Number o	of Trades					1						0		0							2.00							0	0		

PIRAEUS FINANCIAL HOLD (CR)

Call Options

(Contract Size: 100 Securities, Excercise Style: American, Physical Delivery)

Put Opi	tions
---------	-------

		ruary 2024						arch 2024	-		Other Months				ary 2024	-					arch 2024	-		Other Months	
Excerise Price	Open Price max Price min Last price	rice Closing price	Volume Op	oen Interest	Open price	Price max I	Price min Last	price Closing price	Volume	Open Interest	Volume Open Interest	Open price	Price max	Price min Last price	e Closing price	Volume O	pen Interest	Open price	Price max P	ice min Last p	rice Closing price	Volume	Open Interest	Volume Open Interest	Excerise Price
1.300					0.000	0.000	0.000	2.15	-	-						-		0.000	0.000	0.000	0.001	-	-		0.013
1.400					0.000	0.000	0.000	2.05	-	-						-		0.000	0.000	0.000	0.001	-	-		0.014
1.500			-	-	0.000	0.000	0.000	1.95	-	-						-		0.000	0.000	0.000	0.001	-	-		0.015
1.600				-	0.000	0.000	0.000	1.85		-								0.000	0.000	0.000	0.001	-	-		0.016
1.700					0.000	0.000	0.000	1.75	-	-						-		0.000	0.000	0.000	0.001	-	-		0.017
1.800					0.000	0.000	0.000	1.66	-	-						-		0.000	0.000	0.000	0.001	-	-		0.018
1.900			-		0.000	0.000	0.000	1.56	-	-						-		0.000	0.000	0.000	0.001	-	-		0.019
2.000	0.000 0.000 0.000	1.45			0.000	0.000	0.000	1.46	-	-		0.000	0.000	0.000	0.001	-		0.000	0.000	0.000	0.001	-	-		0.020
2.200	0.000 0.000 0.000	1.25	-		0.000	0.000	0.000	1.26	-	-		0.000	0.000	0.000	0.001	-		0.000	0.000	0.000	0.001	-	-		0.022
2.400	0.000 0.000 0.000	1.05	-	-	0.000	0.000	0.000	1.06	-	-		0.000	0.000	0.000	0.001	-		0.000	0.000	0.000	0.002	-	-		0.024
2.600	0.000 0.000 0.000	0.854	-	-	0.000	0.000	0.000	0.859	-	-		0.000	0.000	0.000	0.001	-		0.000	0.000	0.000	0.002	-	-		0.026
2.800	0.000 0.000 0.000	0.655		-	0.000	0.000	0.000	0.667	-	-		0.000	0.000	0.000	0.001	-	•	0.000	0.000	0.000	0.009	-	-		0.028
3.000	0.000 0.000 0.000	0.461	-	-	0.000	0.000	0.000	0.487	-	-		0.000	0.000	0.000	0.007	-		0.000	0.000	0.000	0.029	-	-		0.030
3.200	0.000 0.000 0.000	0.285	-	-	0.000	0.000	0.000	0.331	-	-		0.000	0.000	0.000	0.031	-		0.000	0.000	0.000	0.072	-	-		0.032
3.400	0.000 0.000 0.000	0.151	-	10	0.000	0.000	0.000	0.209	-	-		0.000	0.000	0.000	0.096	-		0.000	0.000	0.000	0.150	-	-		0.034
3.600	0.000 0.000 0.000	0.065	-	10	0.000	0.000	0.000	0.121	-	-		0.000	0.000	0.000	0.211	-		0.000	0.000	0.000	0.262	-	-		0.036
3.800	0.000 0.000 0.000	0.023	-	-	0.000	0.000	0.000	0.065	-	-		0.000	0.000	0.000	0.369	-	-	0.000	0.000	0.000	0.406	-	-		0.038
4.000	0.000 0.000 0.000	0.007			0.000	0.000	0.000	0.031	-	-		0.000	0.000	0.000	0.554	-		0.000	0.000	0.000	0.573	-			0.040
4.400	0.000 0.000 0.000	0.001		-	0.000	0.000	0.000	0.006	-	-		0.000	0.000	0.000	0.950	-	-	0.000	0.000	0.000	0.951	-	-		0.044
4.800	0.000 0.000 0.000	0.001			0.000	0.000	0.000	0.001	-	-		0.000	0.000	0.000	1.35	-		0.000	0.000	0.000	1.35	-			0.048
5.200	0.000 0.000 0.000	0.001	-	-	0.000	0.000	0.000	0.001	-	-		0.000	0.000	0.000	1.75	-	-	0.000	0.000	0.000	1.75	-	-		0.052
	Totals:		0	20					0	0	0 0					0	0					0	0	0 0	
	Number of Trades:		0							0	0					0	.00						0	0	

PPC (CR)

(Contract Size: 100 Securities, Excercise Style: American, Physical Delivery)

Call Options	Put Options
--------------	-------------

				February	2024						March 2024			Other Months				February 2024					M	March 2024			Other Months	
Excerise Price	Open price	Price ma	Price min I	ast price C	losing price	Volume	Open Interest	Open price	Price max	Price min	Last price Closing price	Volume	Open Interest	Volume Open Interest	Open price	Price max	Price min	Last price Closing price	e Volume	Open Interest	Open price	Price max Price	min Last	price Closing price	Volume	Open Interest	Volume Open Interes	t Excerise Price
5.600						-	-	0.000	0.000	0.000	6.66	-	-	-					-	-	0.000	0.000 0.0	100	0.001	-	-		0.056
6.000							-	0.000	0.000	0.000	6.26	-									0.000	0.000 0.0	100	0.001	-	-		0.060
6.400							-	0.000	0.000	0.000	5.86	-									0.000	0.000 0.0	100	0.001	-	-		0.064
6.800							-	0.000	0.000	0.000	5.46	-	-							-	0.000	0.000 0.0	100	0.001	-			0.068
7.200						-	-	0.000	0.000	0.000	5.06	-	-						-	-	0.000	0.000 0.0	100	0.001	-	-		0.072
7.600						-	-	0.000	0.000	0.000	4.66	-	-							-	0.000	0.000 0.0	100	0.001	-	-		0.076
8.000	0.000	0.000	0.000		4.25	-	-	0.000	0.000	0.000	4.26	-	-		0.000	0.000	0.000	0.001		-	0.000	0.000 0.0	100	0.001	-	-		0.080
8.400	0.000	0.000	0.000		3.85	-	-	0.000	0.000	0.000	3.86	-	-		0.000	0.000	0.000	0.001		-	0.000	0.000 0.0	100	0.001	-	-		0.084
8.800	0.000	0.000	0.000		3.45	-	-	0.000	0.000	0.000	3.47	-	-		0.000	0.000	0.000	0.001		-	0.000	0.000 0.0	100	0.001	-	-		0.088
9.200	0.000	0.000	0.000		3.05	-	-	0.000	0.000	0.000	3.07	-	-		0.000	0.000	0.000	0.001		-	0.000	0.000 0.0	100	0.003	-	-		0.092
9.600	0.000	0.000	0.000		2.65	-	-	0.000	0.000	0.000	2.68	-	-		0.000	0.000	0.000	0.001		-	0.000	0.000 0.0	100	0.009	-	-		0.096
10.000	0.000	0.000	0.000		2.26	-	-	0.000	0.000	0.000	2.29	-	-		0.000	0.000	0.000	0.001		15	0.000	0.000 0.0	100	0.021	-	-		0.100
11.000	0.000	0.000	0.000		1.29	-	-	0.000	0.000	0.000	1.40	-	-		0.000	0.000	0.000	0.038		-	0.000	0.000 0.0	100	0.132	-	-		0.110
12.000	0.640	0.640	0.640	0.640	0.640	5	-	0.000	0.000	0.000	0.724	-	-		0.000	0.000	0.000	0.272	-	16	0.000	0.000 0.0	100	0.450	-	-		0.120
13.000	0.133	3 0.162	0.133	0.162	0.162	5	18	0.000	0.000	0.000	0.304	-	-		0.000	0.000	0.000	0.882	-	15	0.000	0.000 0.0	100	1.03	-	-		0.130
14.000	0.000	0.000	0.000		0.020		-	0.000	0.000	0.000	0.102	-	-		0.000	0.000	0.000	1.77	-	-	0.000	0.000 0.0	100	1.83	-	-		0.140
15.000	0.000	0.000	0.000		0.002	-	-	0.000	0.000	0.000	0.029	-	-		0.000	0.000	0.000	2.76	-	-	0.000	0.000 0.0	100	2.77	-	-		0.150
16.000	0.000	0.000	0.000		0.001	-	-	0.000	0.000	0.000	0.007	-			0.000	0.000	0.000	3.76	-	-	0.000	0.000 0.0	100	3.76	-	-		0.160
17.000	0.000	0.000	0.000		0.001	-	-	0.000	0.000	0.000	0.001	-			0.000	0.000	0.000	4.76	-		0.000	0.000 0.0	100	4.76	-	-		0.170
	Totals:					10	18					0	0	0 0					10	46					0	0	0 0	-
	Numbe	er of Trades					3						0	0						0.00						0	0	

			Ми	ultilateral Tran	nsactions[1]		Bilateral	Transactions[2]	Stock Borrowing through OTC (volume)[3]
Lending Products	Underlying Title	Open Interest[5]	Volume(Offered)	Average Weighted	Transactions volume	Average Weighted	Transactions Volume	Average Weighted	Transactions Volume
ADMIEBOR	ADMIE (IPTO) HOLDING S.A. (CR)								219,656
AEGNBOR	AEGEAN AIRLINES (CR)								150,234
AETFBOR	ALPHA ETF FTSE Athex Large Cap								
ALPHABOR	ALPHA SERVICES HOLD (CR)								57,294,735
OTOELBOR	AUTOHELLAS SA (CR)	4,300							111,286
AVAXBOR	AVAX S.A. (CR)	2,000							
EEEBOR	CC HBC AG (CR)	1,358							42,277
CENERBOR	CENERGY HOLDINGS (CB)	100							8,567
ELLAKTORBOR	ELLAKTOR (CR)	2,681							88,356
ELHABOR	ELVALHALCOR (CR)	788							64,887
EUROBBOR	EUROBANK HOLDINGS (CR)			***					34,218,731
EYDAPBOR	EYDAP S.A. (CR)	845							266,268
FOYRKBOR	FOURLIS (CR)	230							10,875
GEKTERNABOR	GEK TERNA (CR)								6,103,698
SARBOR	GR. SARANTIS S.A. (CR)	857							49,277
EXAEBOR	HELLENIC EXCHANGES-A.S.E. (CR)	200							167,047
ELPEBOR	HELLENIQ ENERGY (CR)								274,659
INTRKBOR	INTRACOM HOLDINGS (CR)								
INKATBOR	INTRAKAT (CR)								
BELABOR	JUMBO SA (CR)	1,200							212,063
LAMDABOR	LAMDA DEVELOPMENT SA (CR)	400							410,041
MIGBOR	MIG (CR)	1,992							40,179
MOHBOR	MOTOR OIL (CR)	20,881		***					402,738
MYTILBOR	MYTILINEOS (CR)	261							155,660
ETEBOR	NATIONAL BANK (CR)								15,639,603
OPAPBOR	OPAP (CR)	7,504							1,644,753
OPTIMABOR	OPTIMA BANK (CR)	3,900		***					11,005
HTOBOR	OTE (CR)	10,750							1,568,210
PPABOR	P.P.A. S.A. (CR)	1,500							68,311
TPEIRBOR	PIRAEUS FINANCIAL HOLD (CR)								898,097
PPCBOR	PPC (CR)	500							1,278,881

Stock Lending Notes

- [1] Multilateral contracts Lending or Borrowing as per Methods 8-1, 8-2 and 8-3-3 (According to ATHEX BoD Resolution No.17)
- [2] Billateral Contracts Lending or Borrowing as per Methods 8-3-1 and 8-3-2 (According to ATHEX BoD Resolution No.20)
- [3] The information concerning OTC Stock Borrowing Transactions is based on the statements of the Dematerialised Securities System (DSS) operators involved and refers to volumes that have been registered up until the previous working day.
- [4] Average Price (Volume weighted)
- [5] The Data concerning Open Interest before the start of trading session

Hellenic Exchanges – Athens Stock Exchange S.A. Sales & Business Development Division

Daily Official List Year: 145 Trading Day No: 16

Section 7: Stock Lending Analytic Figures

Tuesday, 23 January, 2024

			Transactions[2]	Stock Borrowing through OTC (volume)[3]					
Lending Products	Underlying Title	Open Interest[5]	Volume(Offered)	Average Weighted	Transactions volume	Average Weighted	Transactions Volume	Average Weighted	Transactions Volume
QUALBOR	QUALITY & RELIABILITY SA (CR)								
QUESTBOR	QUEST HOLDINGS (CR)	391							40,366
TENERGYBOR	TERNA ENERGY (CR)	***						***	282,589
TITCBOR	TITAN CEMENT (CB)	8,700					***		235,762
VIOBOR	VIOHALCO SA/NV (CB)	3,244							

Stock Lending Notes

- [1] Multilateral contracts Lending or Borrowing as per Methods 8-1, 8-2 and 8-3-3 (According to ATHEX BoD Resolution No.17)
- [2] Billateral Contracts Lending or Borrowing as per Methods 8-3-1 and 8-3-2 (According to ATHEX BoD Resolution No.20)
- [3] The information concerning OTC Stock Borrowing Transactions is based on the statements of the Dematerialised Securities System (DSS) operators involved and refers to volumes that have been registered up until the previous working day.
- [4] Average Price (Volume weighted)
- [5] The Data concerning Open Interest before the start of trading session

Hellenic Exchanges – Athens Stock Exchange S.A. Sales & Business Development Division

Section 7, 2/2

Daily Official ListYear: 145 Trading Day No: 16Appendix A: Sectors codification for listed companiesTuesday, 23 January, 2024

Sectors codification for listed companies

	'		
12003 -	ETF	10101010	Computer Services
10101015	Software	10102030	Computer Hardware
15101010	Telecommunications Equipment	15102015	Telecommunications Services
20101010	Health Care Facilities	20101025	Health Care Services
20102010	Medical Equipment	20103015	Pharmaceuticals
30101010	Banks	30202000	Diversified Financial Services
30202010	Asset Managers & Custodians	30202015	Investment Services
30204000	Closed End Investments	30302010	Full Line Insurance
30302015	Insurance Brokers	30302025	Property and Casualty Insurance
35101010	Real Estate Holding and Development	35101015	Real Estate Services
35102000	Diversified REITs	35102030	Office REITs
35102045	Retail REITs.	40201040	Rental & Leasing Services: Consumer
40202010	Home Construction	40202015	Household Furnishings
40202020	Household Appliance	40203040	Electronic Entertainment
40204020	Clothing & Accessories	40301010	Entertainment
40301030	Publishing	40301035	Radio & TV Broadcasters
40401010	Diversified Retailers	40401020	Apparel Retailers
40401025	Home Improvement Retailers	40401030	Specialty Retailers
40501010	Airlines	40501015	Travel & Tourism
40501020	Casinos & Gambling	40501025	Hotels & Motels
45101015	Distillers & Vintners	45101020	Soft Drinks
45102010	Farming Fishing Ranching & Plantations	45102020	Food Products
45103010	Tobacco	45201010	Food Retailers & Wholesalers
45201020	Personal Products	50101010	Construction
50101020	Building Roof/Wallboard and Plumbing	50101030	Cement
50101035	Building Materials: Other	50202010	Electrical Components
50203015	Plastics	50203030	Containers & Packaging
50204000	Machinery: Industrial	50204020	Machinery: Construction & Handling
50205010	Industrial Suppliers	50205020	Back Office Support HR & Consulting
50205030	Forms & Bulk Printing Services	50206015	Commercial Vehicles & Parts
50206030	Marine Transportation	50206060	Transportation Services
55101000	Diversified Materials	55101020	Textile Products
55102000	General Mining	55102010	Iron & Steel
55102015	Metal Fabricating	55102035	Aluminum
60101020	Oil Refining and Marketing	65101010	Alternative Electricity
65101015	Conventional Electricity	65102000	Multi-Utilities
65102030	Water		

