
Hellenic Exchanges – Athens Stock Exchange S.A.

23

Ημερήσιο Δελτίο Συναλλακτικής Δραστηριότητας

Daily Official List of Trading Activity

Thursday, 28 September, 2023 Year: 144 Trading Day No: 185





Disclaimer:

Hellenic Exchanges-Athens Stock Exchange S.A endeavours to ensure that the data and other material ("Information") presented on the Daily Official List are accurate and complete, but it is not liable for any errors or omissions of data or /and for the accuracy, credibility, updating and completeness of the aforesaid information nor it has any liability arising directly or indirectly from the use of the above Information.

The Company is not liable for the accuracy of the data included in listed companies' announcements. Only the sender of such an announcement is fully and solely liable for any infringement of third party's rights from the content of such announcement, All contents of the Daily Official List are provided only for information purposes and do not constitute investment advice or solicitation to invest in securities or other products listed for trading on the Exchange.

You acknowledge and agree that the Company is the owner of any property rights related to any Information appearing on the Daily Official List including intellectual property rights copyright, trademarks, etc.

The above data are a property of the Hellenic Exchanges-Athens Exchange and are copyright protected. Users are forbidden to reproduce, modify, copy, sale, transmit or redistribute, by all reproduction means and methods, part or the whole of the above data, without reference to their source.

The commercial exploitation of these data is, also, forbidden by third parties. Hellenic Exchanges-Athens Exchange does not carry any responsibility, direct or indirect, derived from usage or accidental alteration of the above data when used by third parties.

Hellenic Exchanges – Athens Stock Exchange S.A.

Thessalonica Stock Exchange Center (T.S.E.C)

Athex Members Guarantee Fund

16-18 Katouni Str., Thessalonica 546 25 Tel: (2310) 567.667, Fax: (2310) 530.545

14-16 Fidiou Str., Athens 106 78, Tel: (210) 33.04.682, Fax: (210) 33.04.155

Hellenic Republic Capital Market Commission

1 Kolokotroni Str. & 1 Stadiou Str., Athens 10562 Tel: (210) 33.77.100 Fax: (210) 33.77.173

Hellenic Exchanges – Athens Stock Exchange S.A. Market Analysis & Communication Unit Daily Official List

Year: 144 Trading Day No: 185
Thursday, 28 September, 2023

Table of Contents

Section 1: Statistical Figures of Securities, Derivatives and Lending

Summary of Markets

Athex Indices

Analytic Figures for Athex Market's Boards and Categories

Trading Details by Athex Sectors and Financial Instruments (ETFs)

Top 10 best & worst performing Shares

Derivatives Summary

Section 2: Analytic Figures of Shares Transactions

Analytic Figures of Shares Transactions

Shares' Notes

Section 3: Figures of Securities Transactions

Securities Blocks Details

Shares Rights Details

Stock Borrowing

Forced Sales Details

Forced Sales Registered Shares

Exchange Traded Funds (ETFs) Characteristics

Section 5: Bonds traded in Fixed Income Assets Market

Convertible Corporate Bonds - Regulated Market

Non Convertible Corporate Bonds - Regulated Market

Government Bonds

Treasury Bills & Zero Coupon Government Bonds

Government Bonds Traded with the Open Outcry Method

State Banks Bonds

Section 6: Additional Infos

Athex & ATHEXClear Members List

List of Stocks under Market Making operations

Section 7: Derivatives Market Analytic Figures

Index Futures

Stock Futures

Index Options

Stock Options

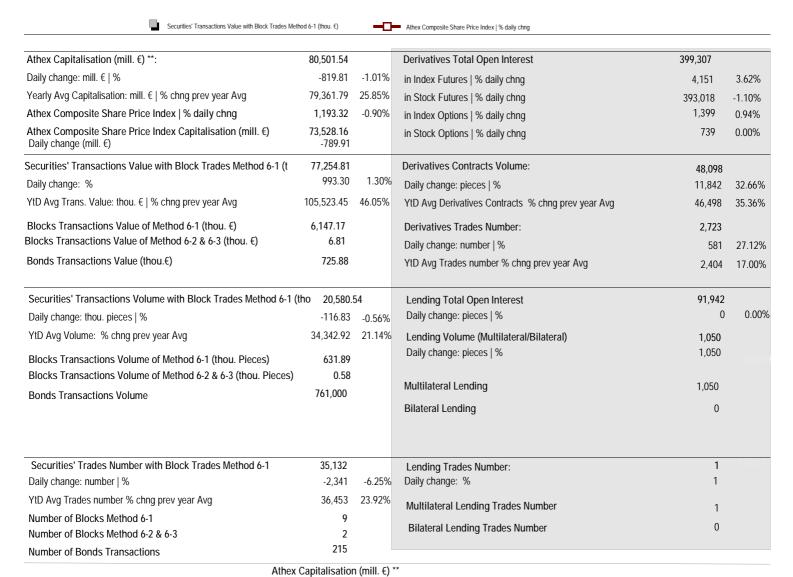
Stock Lending Analytic Figures


Appendix A: Sectors codification for listed companies

Section codification follows the corresponding from the Greek version of Daily Official List for reference purposes.

Summary of Markets









Athex Composite Share Price Index at 27/09/2023

Daily Fluctuation of Athex Composite Share Price Index at 28/09/2023

Athex Indices									
Index name	28/09/2023	27/09/2023	pts.	%	Min	Max	Year min	Year max	Year change
Athex Composite Share Price Index	1,193.32 Œ	1,204.11	-10.79	-0.90%	1,187.04	1,208.70	929.79	1,351.68	28.34% #
Athex ESG Index	1,360.22 Œ	1,376.55	-16.33	-1.19%	1,353.85	1,381.35	1,057.52	1,541.00	28.61% #
FTSE/Athex Large Cap	2,893.56 Œ	2,930.83	-37.27	-1.27%	2,880.40	2,940.30	2,250.77	3,280.71	28.52% #
FTSE/Athex Mid Cap Index	1,947.27 Œ	1,951.96	-4.69	-0.24%	1,941.12	1,986.59	1,411.43	2,224.46	37.96% #
FTSE/ATHEX High Dividend Yield Index	3,619.73 Œ	3,635.03	-15.30	-0.42%	3,595.54	3,661.43	3,028.28	4,088.01	19.53% #
FTSE/ATHEX Global Traders Index Plus	3,622.62 Œ	3,662.38	-39.76	-1.09%	3,600.79	3,679.81	2,616.09	4,115.43	38.47% #
FTSE/ATHEX Mid & Small Cap Factor-Weighted Ind	5,319.39 #	5,286.42	32.97	0.62%	5,242.75	5,328.26	4,353.12	5,946.34	21.02% #
ATHEX Select Index Plus	4,106.54 Œ	4,131.35	-24.81	-0.60%	4,079.08	4,170.91	3,071.06	4,762.60	33.72% #
ATHEX Select Index	5,983.43 Œ	5,995.10	-11.67	-0.19%	5,948.11	6,055.34	4,343.88	7,125.71	37.74% #
FTSE/Athex Market Index	690.54 Œ	699.06	-8.52	-1.22%	687.75	701.38	539.21	780.89	28.03% #
Athex Composite Index Total Return Index	2,157.31 Œ	2,176.82	-19.51	-0.90%	2,145.95	2,185.12	1,641.17	2,440.14	31.45% #
FTSE/Athex Large Cap Total Return	4,738.92 Œ	4,799.96	-61.04	-1.27%			3,623.42	5,338.50	31.60% #
FTSE/Athex Mid Cap Total Return	2,612.09 Œ	2,618.38	-6.29	-0.24%			1,881.61	2,956.50	40.61% #
Hellenic Mid & Small Cap Index	1,766.83 Œ	1,779.26	-12.43	-0.70%	1,754.32	1,789.15	1,365.14	2,011.62	29.42% #
FTSE/Athex Banks	913.35 Œ	932.01	-18.66	-2.00%	907.07	939.74	640.09	1,117.78	42.59% #
FTSE/Athex Financial Services	1,150.12 Œ	1,161.24	-11.12	-0.96%	1,140.24	1,183.47	672.72	1,514.55	67.80% #
FTSE/Athex Industrial Goods & Services	7,693.37 Œ	7,812.46	-119.09	-1.52%	7,574.22	7,859.76	4,603.86	8,651.06	65.86% #
FTSE/Athex Retail	1,188.91 Œ	1,199.88	-10.97	-0.91%	1,185.40	1,225.79	901.21	1,375.58	31.92% #
FTSE/ATHEX Real Estate	4,025.35 #	3,963.57	61.78	1.56%	3,909.61	4,025.35	3,750.22	4,816.41	-1.17% Œ
FTSE/Athex Consumer Goods & Services	14,096.51 Œ	14,325.74	-229.23	-1.60%	13,931.80	14,423.24	8,974.47	16,184.74	53.93% #
FTSE/Athex Food & Beverage	9,653.00 Œ	9,797.87	-144.87	-1.48%	9,609.37	9,797.87	8,101.49	11,188.59	14.02% #
FTSE/Athex Basic Resources	7,929.60 Œ	7,951.16	-21.56	-0.27%	7,818.75	7,993.98	6,463.31	10,590.89	22.19% #
FTSE/Athex Construction & Materials	4,315.67 #	4,286.15	29.52	0.69%	4,254.31	4,320.79	3,204.90	4,808.27	34.66% #
FTSE/Athex Energy	5,343.26 Œ	5,384.16	-40.90	-0.76%	5,299.20	5,393.62	4,780.16	5,856.79	6.23% #
FTSE/Athex Travel & Leisure	2,787.15 Œ	2,845.68	-58.53	-2.06%	2,787.15	2,867.89	2,196.17	3,051.18	25.70% #
FTSE/Athex Technology	2,719.00 Œ	2,736.91	-17.91	-0.65%	2,701.70	2,777.94	2,047.81	3,153.87	32.36% #
FTSE/Athex Telecommunications	3,795.89 #	3,782.18	13.71	0.36%	3,765.19	3,826.46	3,511.53	4,415.99	-6.77% Œ
FTSE/Athex Utilities	5,166.62 Œ	5,166.96	-0.34	-0.01%	5,087.49	5,218.23	4,598.77	6,190.27	12.35% #
FTSE/Athex Health Care	435.61 #	430.07	5.54	1.29%	428.00	444.46	387.42	504.88	3.99% #
FTSE/Athex Personal Products	7,311.64 Œ	7,452.83	-141.19	-1.89%	7,280.23	7,522.41	6,441.87	8,386.11	10.68% #
Athex All Share Index	281.61 Œ	284.49	-2.88	-1.01%	281.61	281.61	231.11	314.56	22.31% #
MSCI GREECE REBASED	4,592.22 Œ	4,660.17	-67.95	-1.46%	4,570.99	4,681.47	4,125.04	5,209.29	¬
Hellenic Corporate Bond Index	125.34 Œ	125.42	-0.08	-0.06%			118.78	125.48	5.34% #
Hellenic Corporate Bond Price Index	88.41 Œ	88.48	-0.07	-0.07%			85.96	88.73	2.54% #

Note 1: FTSE/Med 100, Hellenic Corporate Bond Price Index and Hellenic Corporate Bond Index closing prices refer to the previous trading day of 26/09/2023.

Note 2: The Hellenic Mid & Small Cap Index is a Customized index calculated by the Athens Exchange.

Analytic Figures for Athex Market's Boards and Categories

	Total Traded Securities	Main Market	Surveillance	xchange Traded Funds (ETFs)	
Totals	115	108	6	1	
Gain / Lose / Same:	30 / 60 / 25	29 / 58 / 21	1/1/4	0/1/0	
Athex Capitalisation (mill. €) **	80,501.54	80,102.51	399.03		
Daily Average Trans/ons Value(thou.€)	105,523.45	105,275.35	247.08	47.87	
Transactions Value	77,261.62	76,971.55	108.24	181.83	
Main Board:	71,107.63	70,817.57	108.24	181.83	
Blocks Board 6_2_3:	6,153.99	6,153.99	0.00	0.00	
Forced Sales Board:	0.00	0.00	0.00	0.00	
Special Terms Board:	0.00	0.00	0.00	0.00	
Daily Average Transactions Volume	34,342,918	33,386,618	960,546	1,671	
Transactions Volume	20,581,119	20,262,519	312,380	6,220	
Main Board:	19,948,649	19,630,049	312,380	6,220	
Blocks Board 6_2_3:	632,470	632,470	0	0	
Forced Sales Board:	0	0	0	0	
Special Terms Board:	0	0	0	0	
Daily Average Number of Trades	36,453	36,241	210	3	
Number of Trades	35,134	35,060	68	6	
Main Board:	35,123	35,049	68	6	
Blocks Board 6_2_3:	11	11	0	0	
Forced Sales Board:	0	0	0	0	
Special Terms Board:	0	0	0	0	

Trading Details by Athex Sectors and Financial Instruments (ETFs)

Code	Sectors	Gain / Lose / Same	Number of Trades	Transactions Volume	Transactions Value	% of Total Trans. Value
3010 -	Banks	1/5/0	11,016	14,274,827	26,444,674.81	34.23%
5510 -	Basic Resources	3/5/2	1,513	426,145	1,222,480.00	1.58%
5010 -	Construction & Materials	3/6/4	2,914	1,255,968	6,218,314.88	8.05%
4020 -	Consumer Products & Services	0/4/1	292	69,968	203,806.64	0.26%
6010 -	Energy	2/2/0	1,133	124,566	1,950,157.48	2.52%
12000 -	Financial Instruments	0/1/0	6	6,220	181,829.60	0.24%
3020 -	Financial Services	1/2/2	413	103,740	487,188.30	0.63%
4510 -	Food Beverage & Tobacco	1/2/1	265	72,390	860,892.16	1.11%
2010 -	Health Care	1/2/0	170	217,364	160,159.62	0.21%
5020 -	Industrial Goods & Services	6/8/3	3,982	632,933	10,264,367.52	13.29%
3030 -	Insurance	0/1/0	37	6,810	27,662.59	0.04%
4030 -	Media	0/1/0	13	4,510	2,407.24	0.00%
4520 -	Personal Care, Drug & Grocery Stores	0/2/1	202	40,927	195,550.52	0.25%
3510 -	Real Estate	4/5/2	896	195,292	729,191.24	0.94%
4040 -	Retail	3/2/1	1,786	310,583	5,447,976.82	7.05%
1010 -	Technology	2/6/2	1,355	448,850	1,936,111.07	2.51%
1510 -	Telecommunications	1/1/0	1,466	307,557	4,140,417.90	5.36%
4050 -	Travel & Leisure	0/3/5	3,568	797,365	7,221,205.09	9.35%
6510 -	Utilities	2/2/1	4,107	1,285,104	9,567,226.71	12.38%

Top 10 best & worst performing Shares

		Main	Market		
With positive Price change	Closing price	change	With negative Price change	Closing price	change
VARVERIS - MODA BAGNO SA (CR)	0.86	6.17% #	MATHIOS REFRACTORY SA (CR)	1.06	-15.87% Œ
MPLE KEDROS (CR)	2.62	4.80% #	AEGEAN AIRLINES (CR)	10.2	-3.77% Œ
ALUMIL (CR)	2.42	4.31% #	ELLAKTOR (CR)	2.095	-3.68% Œ
KEKROPS SA (CR)	1.09	4.31% #	LOULIS FOOD (CR)	2.8	-3.45% Œ
TITAN CEMENT (CB)	17.04	3.02% #	INTERWOOD-XYLEMPORIA (CR)	0.339	-2.87% Œ
BIOKARPET S.A.(CR)	2.22	1.83% #	ALPHA SERVICES HOLD (CR)	1.25	-2.80% Œ
LAVIPHARM SA (CR)	0.672	1.82% #	NATIONAL BANK (CR)	5.33	-2.59% Œ
LAMDA DEVELOPMENT SA (CR)	5.95	1.71% #	TPA SA (CR)	24	-2.44% Œ
UNIBIOS (CR)	0.978	1.66% #	TECHNICAL OLYMPIC SA (CR)	2.43	-2.41% Œ
BANK OF GREECE (CR)	15.95	1.59% #	PIRAEUS FINANCIAL HOLD (CR)	2.77	-2.40% Œ
With the highest Transactions Value	Value (thou. €)	change	With the highest Transactions Volume	Volume	change
ALPHA SERVICES HOLD (CR)	9,492.42	-2.80% (E	ALPHA SERVICES HOLD (CR)	7,539,819	-2.80% Œ
PIRAEUS FINANCIAL HOLD (CR)	8,866.25	-2.40% Œ	PIRAEUS FINANCIAL HOLD (CR)	3,202,697	-2.40% Œ
MYTILINEOS (CR)	8,485.49	-1.62% (E	EUROBANK HOLDINGS (CR)	2,809,118	-0.72% Œ
JUMBO SA (CR)	5,191.07	-1.64% Œ	NATIONAL BANK (CR)	714,493	-2.59% Œ
PPC (CR)	5,096.54	0.00% ¬	PPC (CR)	537,647	0.00% ¬
OPAP (CR)	4,261.93	-1.83% G	ADMIE (IPTO) HOLDING S.A. (CR)	451,887	0.71% #
OTE (CR)	4,107.09	0.37% #	INTRAKAT (CR)	340,134	0.00% ¬
EUROBANK HOLDINGS (CR)	4,103.70	-0.72% (E	OTE (CR)	302,830	0.37% #
NATIONAL BANK (CR)	3,844.41	-2.59% Œ	AEGEAN AIRLINES (CR)	278,816	-3.77% Œ
GEK TERNA (CR)	3,664.83	0.00% ¬	GEK TERNA (CR)	278,434	0.00% ¬

Note: Stocks that are not included in the "Under Supervision" category, and the transactions value is more than 10,000 €.

Derivatives Summary

Derivatives Summary			
	Number of Trades	Volume	Open Interest
Index Futures	315	1,536	4,151
FTSE/Athex Banks	8	70	1,433
FTSE/Athex Large Cap	307	1,466	2,613
MSCI GREECE REBASED	0	0	105
Stock Futures	2,392	46,516	393,018
ADMIE (IPTO) HOLDING S.A. (CR)	80	1,098	18,214
AEGEAN AIRLINES (CR)	262	957	5,463
ALPHA SERVICES HOLD (CR)	594	27,534	159,679
AUTOHELLAS SA (CR)	0	0	96
AVAX S.A. (CR)	5	5	1,204
CC HBC AG (CR)	12	48	538
CENERGY HOLDINGS (CB)	20	84	5,150
ELLAKTOR (CR)	4	29	480
ELVALHALCOR (CR)	50	309	1,962
EUROBANK HOLDINGS (CR)	127	3,678	33,722
EYDAP S.A. (CR)	15	34	2,258
FOURLIS (CR)	8	19	512
GEK TERNA (CR)	9	40	6,162
HELLENIC EXCHANGES-A.S.E. (CR)	26	103	7,010
HELLENIQ ENERGY (CR)	7	31	1,492
INTRACOM HOLDINGS (CR)	15	63	4,643
INTRACOM HOLDINGS (CK)	67	300	5,580
JUMBO SA (CR)	7	47	5,360 471
LAMDA DEVELOPMENT SA (CR)	9	18	5,208
MIG (CR)	0	0	5,206
MOTOR OIL (CR)	13	113	1,229
MYTILINEOS (CR)	163	720	3,462
NATIONAL BANK (CR)	173	1,953	17,655
OPAP (CR)	31	170	2,596
OTE (CR)	16	52	7,353
P.P.A. S.A. (CR)	1	2	214
PIRAEUS FINANCIAL HOLD (CR)	340	7,546	58,414
PPC (CR)	144	929	21,026
QUEST HOLDINGS (CR)	14	43	94
TERNA ENERGY (CR)	148	511	15,519
TITAN CEMENT (CB)	3	3	637
VIOHALCO SA/NV (CB)	29	77	4,918
Index Options	16	46	1,399
FTSE/Athex Large Cap	16	46	1,399
Stock Options	0	0	739
ALPHA SERVICES HOLD (CR)	0	0	0
NATIONAL BANK (CR)	0	0	0
OPAP (CR)	0	0	141
OTE (CR)	0	0	70
PIRAEUS FINANCIAL HOLD (CR)	0	0	11
PPC (CR)	0	0	517
Total Derivatives Traded	2,723	48,098	399,307

Year: 144 Trading Day No: 185 Thursday, 28 September, 2023

Number of Outstanding Securities Nominal Value	Dividends 2020 2021	[1] Date of Last Coupon 2022 Dividend [2] Right	Note	Shares	Closing price	% change	Previous closing price/date	Open price	Price Price Last min max price		Last Bid [7]	Last Ask [7]	P/E after ta	_{ax} Year	Volume	Trades	Transactions Value[8]	Company Mk Value (thou. €		low Yea high	ar Sector jh 4]
Main Market - I	High Liqui	dity Class																			
2,348,908,567 0.290		07/04/2008 18/04/2017		ALPHA SERVICES HOLD (CR)	1.25	-2.80 Œ	1.286 27/09/2023	1.2975	1.235 1.3 1.25	5 1	.259 68154@1.25	17362@1.25			7,539,819	4,025	9,492,419.4	0 2,936,135.71	1.0015	1.682	3010101
36,353,868 1.00		(0.025) 10/07/2023 21/08/2023		AUSTRIACARD (CB)	6	7	6 27/09/2023	6	5.95 6.1 6	5 6	.002 60@5.95	250@6.05			6,415	55	38,500.1	0 218,123.21	5.2	7.7	1010101
48,624,764 0.080	0.23 0.46	0.65 24/04/2023 05/12/2022		AUTOHELLAS SA (CR)	13.1	-1.06 Œ	13.24 27/09/2023	13.3	12.84 13.3 13.1	1 13	.006 95@12.86	1857@13.10			12,157	166	158,108.2	0 636,984.41	10.06	14.76	4020104
190,162,681		0.05 19/06/2023 07/12/2016		CENERGY HOLDINGS (CB)	6.54	-2.10 Œ	6.68 27/09/2023	6.68	6.52 6.69 6.54	4 6	.582 6882@6.54	550@6.57			175,443	694	1,154,717.9	1 1,243,663.93	3.015	7.4	5020201
372,553,049 6.70	0.64 0.71	0.78 25/05/2023 29/04/2013		CC HBC AG (CR)	25.72	-1.49 Œ	26.11 27/09/2023	25.96	25.6 25.98 25.72	2 25	5.775 150@25.72	14@25.76			20,256	159	522,105.6	3 9,582,064.42	21.54	29.91	4510102
3,716,479,777 0.220		02/05/2008 20/05/2019		EUROBANK HOLDINGS (CR)	1.456	-0.72 Œ	1.4665 27/09/2023	1.4665	1.4315 1.482 1.456	5 1	.461 17266@1.46	21779@1.46			2,809,118	1,759	4,103,696.4	4 5,411,194.56	1.0495	1.72	3010101
52,131,944 1.00	0.1102	0.11 29/06/2023 23/07/2019		FOURLIS (CR)	4.3	-1.60 Œ	4.37 27/09/2023	4.49	4.3 4.49 4.3	3 4	.342 21@4.30	300@4.37			34,134	188	148,212.3	1 224,167.36	3.26	5	4040101
305,635,185 2.18	0.1 0.1	0.3 28/06/2023 01/10/2003		HELLENIQ ENERGY (CR)	7.43	-0.27 Œ	7.45 27/09/2023	7.51	7.34 7.51 7.43	3 7	.397 8@7.40	88@7.45			41,108	282	304,094.0	3 2,270,869.42	6.93	8.68	6010102
83,600,000 0.760		03/07/2007 17/07/2023		INTRACOM HOLDINGS (CR)	1.994	-0.20 Œ	1.998 27/09/2023	2.03	1.982 2.03 1.994	4 2	.002 312@1.99	400@2.02			118,572	234	237,382.4	7 166,698.40	1.678	2.39	1010101
160,523,985 0.300		12/08/2008 30/12/2022		INTRAKAT (CR)	3	¬	3 27/09/2023	2.99	2.975 3.075 3	3 3	3.007 2000@2.99	4130@3.01			340,134	345	1,022,690.4	2 481,571.96	1.366	3.31	5010101
136,059,759 0.880	0.77 0.77	0.322 23/08/2023 05/03/2014		JUMBO SA (CR)	25.18	-1.64 Œ	25.6 27/09/2023	25.36	24.9 25.78 25.18	3 25	.269 947@25.14	695@25.22			205,430	1,479	5,191,069.5	6 3,425,984.73	15.61	29.2	4040101
176,736,715 0.300		30/05/2007 27/11/2019		LAMDA DEVELOPMENT SA (CR)	5.95	1.71 p	5.85 27/09/2023	5.895	5.74 5.95 5.95	5 5	.876 30@5.92	17@5.97			63,214	603	371,432.1	0 1,051,583.45	5.505	7.42	3510101
24,377,795 0.230		0.04 03/07/2023 08/06/2022		PROFILE SA (CR)	4.08	-0.97 Œ	4.12 27/09/2023	4.12	3.94 4.2 4.08	3	4.07 500@4.03	59@4.08			87,344	277	355,455.8	3 99,461.40	2.575	4.96	1010101
107,222,688 0.440	(0.5667)	0.2 20/06/2023 16/03/2022		QUEST HOLDINGS (CR)	5.6	-1.41 Œ	5.68 27/09/2023	5.68	5.51 5.68 5.6	5 5	5.576 200@5.55	380@5.60			45,900	245	255,923.3	5 600,447.05	4.655	6.73	1010101
78,325,475		0.6 28/06/2023 23/07/2019		TITAN CEMENT (CB)	17.04	3.02 p	16.54 27/09/2023	16.82	16.6 17.2 17.04	1 16	.933 2674@17.04	650@17.06			46,800	529	792,444.8	8 1,334,666.09	12.04	19.44	5010103
259,189,761	0.02 0.1	0.12 19/06/2023 26/02/2016		VIOHALCO SA/NV (CB)	5.25		5.25 27/09/2023	5.24	5.16 5.29 5.25	5 5	.244 28@5.25	313@5.26			121,773	426	638,579.9	2 1,360,746.25	3.995	7.13	5510201
144,321,516 0.300		0.07 19/06/2023 22/01/2020		AVAX S.A. (CR)	1.3	0.77 p	1.29 27/09/2023	1.29	1.274 1.354 1.3	3	1.31 355@1.29	2000@1.31			183,170	533	240,030.1	5 187,617.97	0.748	1.786	5010101
232,000,000 2.12	0.1069 0.0854	0.0682 29/08/2022 19/06/2017		ADMIE (IPTO) HOLDING S.A. (CR)	2.125	0.71 p	2.11 27/09/2023	2.17	2.1 2.17 2.125	5 2	1.132 1000@2.11	5046@2.14	16.94	2022	451,887	664	963,493.2	4 493,000.00	1.64	2.52	6510101
90,167,100 0.500		03/06/2019 24/05/2021		AEGEAN AIRLINES (CR)	10.2	-3.77 Œ	10.6 27/09/2023	10.5	10 10.7 10.2	2 10	0.232 51@10.18	1864@10.22			278,816	1,527	2,852,900.4	4 919,704.42	5.27	13.8	4050101
103,423,291 0.570		01/08/2011 23/08/2023		GEK TERNA (CR)	13.18	¬	13.18 27/09/2023	13.18	12.94 13.28 13.18	3 13	.162 250@13.10	1611@13.20			278,434	570	3,664,831.7	8 1,363,118.98	10.42	14.84	5010101
382,000,000 2.48		20/07/2015 12/12/2001		PPC (CR)	9.5	¬	9.5 27/09/2023	9.41	9.35 9.67 9.5	5 9	.479 50@9.49	175@9.52			537,647	1,640	5,096,539.4	1 3,629,000.00	6.6	11.22	6510101
914,715,153 1.00		16/05/2008 29/08/2018		NATIONAL BANK (CR)	5.33	-2.59 Œ	5.472 27/09/2023	5.47	5.316 5.55 5.33	3 5	i.381 995@5.32	1010@5.36			714,493	1,573	3,844,410.4	5 4,875,431.77	3.746	6.514	3010101
375,241,586 0.390	0.01 0.03	0.06 26/06/2023 14/07/2006		ELVALHALCOR (CR)	1.756	-1.13 Œ	1.776 27/09/2023	1.77	1.744 1.78 1.756	5 1	.754 3@1.75	500@1.76			124,006	568	217,559.4	0 658,924.23	1.52	2.39	5510201
348,192,005 0.040		05/07/2011 16/07/2021		ELLAKTOR (CR)	2.095	-3.68 Œ	2.175 27/09/2023	2.2	2.08 2.2 2.095	5 2	1.105 340@2.09	1500@2.10			124,048	364	261,137.0	8 729,462.25	1.706	2.7	5010101
60,348,000 0.420	0.07 0.1515	0.1565 14/06/2023 04/08/2021		HELLENIC EXCHANGES-A.S.E. (CR)	4.655	-0.96 Œ	4.7 27/09/2023	4.79	4.615 4.79 4.655	5 4	.662 2@4.63	800@4.67			98,801	345	460,590.5	3 280,919.94	3.09	6.13	3020201
106,500,000 0.600	0.28	0.02 13/09/2023 13/09/2021		EYDAP S.A. (CR)	5.68	-1.90 Œ	5.79 27/09/2023	5.79	5.52 5.82 5.68	3 5	.605 5@5.63	5617@5.68			59,341	434	332,626.4	0 604,920.00	5.52	7.34	6510203
110,782,980 0.750	0.9054	1.6299 26/06/2023 04/11/2013		MOTOR OIL (CR)	23.76	-0.92 Œ	23.98 27/09/2023	23.98	23.56 24.1 23.76	5 23	3.793 153@23.72	319@23.78			67,976	744	1,617,324.4	2 2,632,203.60	20.84	25.82	6010102
142,891,161 0.970	0.378 0.4341	1.24 27/06/2023 07/07/2017		MYTILINEOS (CR)	34	-1.62 Œ	34.56 27/09/2023	34.4	33.4 34.76 34	4 33	.876 667@33.90	236@34.08			250,489	2,414	8,485,487.4	8 4,858,299.47	19.94	38.3	5020300
370,062,741 0.300	0.55 0.6	1 06/06/2023 19/06/2023		OPAP (CR)	15.51	-1.83 Œ	15.8 27/09/2023	15.85	15.51 15.92 15.51	1 15	5.653 2426@15.51	688@15.59			272,275	1,982	4,261,928.6	8 5,739,673.111	13.0232 1	6.9242	4050102
426,247,547 2.83	0.6879 0.8231	0.5888 05/07/2023 18/06/1998		OTE (CR)	13.58	0.37 p	13.53 27/09/2023	13.47	13.46 13.69 13.58	3 13	1.562 771@13.57	1500@13.60			302,830	1,423	4,107,087.9	8 5,788,441.69	12.57	15.81	1510201
1,250,367,223 0.930		16/05/2008 14/04/2021		PIRAEUS FINANCIAL HOLD (CR)	2.77	-2.40 Œ	2.838 27/09/2023	2.838	2.712 2.852 2.77	7 2	1.768 95639@2.77	2496@2.77			3,202,697	3,581	8,866,251.2	3 3,463,517.21	1.43	3.596	3010101
66,850,563 0.780	0.2239 0.1493	0.1495 09/05/2023 13/06/2018		GR. SARANTIS S.A. (CR)	7.36	-1.87 Œ	7.5 27/09/2023	7.54	7.32 7.57 7.36	5 7	.444 100@7.35	12609@7.38			23,448	165	174,538.9	7 492,020.14	6.39	8.46	4520102
118,105,090 0.300	0.3407 0.3411	0.3798 26/06/2023 05/03/2020		TERNA ENERGY (CR)	14.5	0.35 p	14.45 27/09/2023	14.45	14.18 14.68 14.5	5 14	.445 173@14.45	188@14.50			215,096	1,293	3,107,160.7	5 1,712,523.81	14.18	21.34	6510101
Main Market - I	Medium I	guidity Class																			
		0.1158 26/07/2023 04/09/2020		AS COMPANY SA (CR)	2.27	1.34 p	2.24 27/09/2023	2.26	2.21 2.27 2.27	7 2	1.222 303@2.23	153@2.26			3,640	23	8,088.1	5 29,796.07	2.02	2.76	4040103
3,114,144 0.360	0.1558 0.3427			ALPHA TRUST (CR)	6.8	p	6.8 27/09/2023	6.8			6.8 100@5.40	500@6.80			613	7	4,168.4			7.05	3020201
215.805.843 0.300	0.05			. ,	2.64		2.64 27/09/2023				2.646859569@2.64	45@2.75			1.223	,		2 569,727.43			4050101
215,805,843 0.300	0.05	30/12/2021 15/11/2022		ATTICA HULDINGS (CR)	2.64	7	2.64 27/09/2023	2.64	2.64 2.64 2.64	+	2.040859569@2.64	45@2.75			1,223	6	3,228.7	2 569,727.43	1.865	2.75	405

Hellenic Exchanges – Athens Stock Exchange S.A. Market Analysis & Communication Unit

Section 2, 1/4

Number of utstanding Securities Nominal		dends [2021	Date o 2022 Dividend		Coupon Right	Note	Shares	Closing price	% change	Previous closing price/date	Open price		Price Last Av max price price		Last Ask [7]	P/E after ta	_x Year	Volume	rades	Transactions Value[8]	Company Mk Value (thou. €		low Yea high	
151,654,947 0.040			01/07/	/2008	21/02/2020)	AVE (CR)	0.536	-2.55 Œ	0.55 27/09/2023	0.53	0.53	0.55 0.536	0.534 960@0.530	4071@0.550			4,510	13	2,407.2	4 81,287.05	0.506	0.586	403010
35,764,593 2.10	0.06	0.075	0.1046 02/05/	/2023	25/11/2019		BRIQ PROPERTIES (CR)	1.915	-0.78 Œ	1.93 27/09/2023	1.93	1.895	1.93 1.91	1.917 250@1.90	960@1.91			19,440	35	37,261.0	68,489.20	1.895	2.11	351020
101,123,806 0.360			22/07/	/2010	28/06/2011		CENTRIC HOLDINGS (CR)	0.351	-1.95 Œ	0.358 27/09/2023	0.351	0.345	0.359 0.351	0.35 1500@0.344	5000@0.352			44,294	48	15,498.5	7 35,494.46	0.263	0.457	402030
784,500 10.00		0.3	24/05/	/2022	31/07/2018		CNL CAPITAL (CR)	6.55	-0.76 Œ	6.6 27/09/2023	6.55	6.55	6.65 6.65	6.552 100@6.50	150@6.60	-(6)-	2022	45	2	294.8	5,138.48	5	8	302020
10,365,100 0.300			06/10/	/2005	13/02/2002		CPI SA (CR)	0.59	$2.08\mathbf{p}$	0.578 27/09/2023	0.596	0.58	0.598 0.59	0.586 1785@0.574	2029@0.590			3,668	19	2,150.5	7 6,115.41	0.548	0.892	101020
18,680,300 0.050					06/07/2022	2	DIMAND (CR)	11.7	$1.30\mathbf{p}$	11.55 27/09/2023	11.65	11.6	11.7 11.7	11.629 290@11.55	1670@11.70			14,780	81	171,881.8	218,559.51	11	14.9	35101
54,200,000 0.075		0.035	0.074 18/07/	/2023	23/11/2021		EPSILON NET (CR)	9.4	$1.08\mathrm{p}$	9.3 27/09/2023	9.68	9.35	9.68 9.4	9.446 583@9.35	300@9.44			36,280	250	342,715.2	5 509,480.00	6.2	12	10101
40,134,921 0.400			30/08/	/1993	26/06/2023		IDEAL HOLDINGS (CR)	5.1	-1.92 Œ	5.2 27/09/2023	5.2	5.08	5.21 5.1	5.134 300@5.08	7995@5.13			13,855	82	71,137.7	3 204,688.10	3.38	5.72	10102
167,868,482 0.300			20/08/	/2007	28/11/2022	2	LAVIPHARM SA (CR)	0.672	1.82 p	0.66 27/09/2023	0.678	0.66	0.684 0.672	0.669 3000@0.668	1000@0.678			210,592	91	140,936.5	112,807.62	0.366	0.78	20103
4,740,000 0.860					14/03/2003	}	LOGISMOS S.A. (CR)	1.29	¬	1.29 27/09/2023				3000@1.04	2000@1.23	-(6)-	2022			-	- 6,114.60	0.91	1.41	10101
17,120,280 0.940	0.06	0.06	27/06/	/2022	26/06/2023		LOULIS FOOD (CR)	2.8	-3.45 Œ	2.9 27/09/2023	3	2.8	3 2.8	2.877 50@2.79	20@2.83			8,147	40	23,437.4	2 47,936.78	2.38	3.7	45102
4,419,616 1.58			0.1531 10/07/	/2023	04/03/2015		MEDICON S.A (CR)	3.27	-1.51 Œ	3.32 27/09/2023	3.38	3.19	3.38 3.27	3.23 100@3.21	856@3.27			4,962	52	16,025.9	3 14,452.14	3.19	4.4	20102
468,700	2.24	3.42	03/05/	/2022	21/05/2004		MERMEREN KOMB. A.D. PR. (GDR)	39.8	$2.58\mathbf{p}$	38.8 27/09/2023	40	39.8	40 39.8	39.922 166@36.40	68@39.80	1.33	2022	18	2	718.6	18,654.26	31	59	55102
10,500,000 0.950			24/06/	/2008	21/07/2023		MEVACO SA (CR)	3.52	¬	3.52 27/09/2023				30@3.42	305@3.50	11.67	2022				- 36,960.00	2.52	4.22	55102
31,317,025 0.400			26/04/	/2007	10/05/2023		MIG (CR)	3.96	$0.25\mathbf{p}$	3.95 27/09/2023	3.9	3.9	3.995 3.96	3.961 220@3.93	192@3.99			2,420	27	9,586.6	5 124,015.42	0.987	8.4	30202
87,127,162 0.500			08/06/	/2023	28/07/2021		PREMIA (CR)	1.182	-1.34 Œ	1.198 27/09/2023	1.2	1.176	1.2 1.182	1.183 1000@1.18	1302@1.19			69,898	109	82,687.6	5 102,984.31	1.07	1.41	35102
27,345,120 0.280			18/07/	/2005	26/02/2014		QUALITY & RELIABILITY SA (CR)	0.678	7	0.678 27/09/2023	0.684	0.664	0.684 0.678	0.676 100@0.662	1466@0.678			9,162	39	6,190.5	2 18,539.99	0.465	0.824	1010
6,456,530 1.08	0.0804	0.12	0.1314 17/07/	/2023	02/08/2010)	SPACE HELLAS SA (CR)	7.04	-0.84 Œ	7.1 27/09/2023	7.12	6.88	7.12 7.04	7.051 307@6.96	137@7.00			4,727	43	33,329.9	2 45,453.97	5.28	10	1510
17,190,046 0.290			16/11/	/1992	30/11/2022		UNIBIOS (CR)	0.978	1.66 p	0.962 27/09/2023	0.96	0.944	0.988 0.978	0.963 200@0.946	500@0.980			19,014	48	18,305.9	2 16,811.86	0.558	1.31	50204
32,413,681 0.370			15/07/	/2009	11/05/2000)	ALUMIL (CR)	2.42	4.31 p	2.32 27/09/2023	2.33	2.28	2.48 2.42	2.396 935@2.40	500@2.45			119,802	270	286,986.9	78,441.11	1.986	4.26	55102
3,534,269 3.44	(0.4452)	0.8907	22/05/	/2023	19/07/2022		ANDROMEDA SA (CR)	6.78	7	6.78 27/09/2023	6.7	6.64	6.86 6.78	6.743 150@6.64	80@6.78		2022	1,861	32	12,547.8	23,962.34	5.9	7.4	30204
18,810,000 0.400			08/07/	/2010	14/11/2007		VARVERIS - MODA BAGNO SA (CR)	0.86	6.17 p	0.81 27/09/2023	0.8	0.8	0.88 0.86	0.85 750@0.810	144@0.860			46,478	55	39,506.4	16,176.60	0.6	0.89	40401
23,986,500 1.04			26/06/	/2009	28/08/2023		BIOKARPET S.A.(CR)	2.22	1.83 p	2.18 27/09/2023	2.27	2.08	2.27 2.22	2.15 26@2.14	1035@2.22			18,962	92	40,761.0	2 53,250.03	1.5	3.47	50101
6,325,000 0.600		0.19	0.153 03/07/	/2023	17/02/2014		VOYATZOGLOU (CR)	2.42	-0.82 Œ	2.44 27/09/2023	2.42	2.42	2.44 2.44	2.423 30@2.38	20@2.44			185	2	448.3	15,306.50	1.97	2.8	50205
24,060,000 0.300	0.035	0.055	0.075 25/04/	/2023	01/07/2019		GEN. COMMERCIAL & IND.SA (CR)	1.56		1.56 27/09/2023	1.59	1.53	1.59 1.56	1.556 40@1.54	332@1.56	9.65	2022	1,738	21	2,704.1	37,533.60	1.175	2.11	50205
15,878,748 0.480			10/07/	/2006	22/03/2004		DOMIKI KRITIS SA (CR)	3.23	-2.12 Œ	3.3 27/09/2023	3.37	3.15	3.37 3.23	3.182 300@3.22	156@3.23			5,174	48	16,464.5	51,288.36	0.71	3.52	50101
34,720,000 0.310			16/06/	/2010	01/08/2007		DROMEAS SA (CR)	0.353	-1.40 Œ	0.358 27/09/2023	0.353	0.353	0.353 0.353	0.353 901@0.344	86@0.353			1,000	2	353.0	12,256.16	0.3	0.45	40202
13,673,200 0.880			18/07/	/2008	26/07/2001		EVROFARMA SA (CR)	1	1.52 p	0.985 27/09/2023	0.99	0.98	1.02 0.98	1.004 50@0.955	75@0.990			6,035	15	6,058.1	3 13,673.20	0.684	1.19	45102
11,250,000 0.520		0.0405	0.08 07/08/	/2023	09/11/2015	·	EKTER SA (CR)	2.23	-0.45 Œ	2.24 27/09/2023	2.25	2.19	2.3 2.23	2.243 2594@2.23	750@2.26			34,486	141	77,335.4	3 25,087.50	1.33	3.34	50101
18,410,839 1.00	0.027	0.262	0.202 23/08/	/2023	10/09/2010)	ELASTRON (CR)	2.62	-0.38 Œ	2.63 27/09/2023	2.61	2.55	2.63 2.62	2.592 1@2.60	3075@2.61			12,368	76	32,058.8	48,236.40	2.21	3.82	55102
60,295,607 0.240			09/07/	/2007	01/07/2021		ELGEKA SA (CR)	0.566	¬	0.566 27/09/2023	0.566	0.566	0.566 0.566	0.56653096@0.566	710@0.568			10,269	7	5,812.2	34,127.31	0.38	0.6	45201
23,828,130 0.500		0.0737	18/07/	/2022	17/02/2009		ELINOIL S.A. (CR)	2.17	2.36 p	2.12 27/09/2023	2.14	2.08	2.19 2.17	2.127 10@2.13	28@2.17			2,314	18	4,921.9	51,707.04	1.82	2.83	60101
19,864,886 5.60	0.672	0.672	0.672 20/04/	/2023	02/07/2008	3	BANK OF GREECE (CR)	15.95	1.59 p	15.7 27/09/2023	15.7	15.7	16.1 15.95	15.935 670@15.85	220@16.15			8,528	62	135,894.4	316,844.93	15.55	18	30101
26,730,187 0.520	0.08	0.1	0.12 29/06/	/2023	01/08/2017		ELTON SA (CR)	1.995	-0.75 Œ	2.01 27/09/2023	2.02	1.925	2.03 1.995	1.967 651@1.93	499@2.00			36,444	240	71,674.9	53,326.72	1.925	2.92	50205
30,000,000 0.050	0.06	0.09	0.1 09/06/	/2023	11/06/2020)	ENTERSOFT (CR)	5.3	-1.85 Œ	5.4 27/09/2023	5.5	5.3	5.5 5.3	5.309 10@5.30	42@5.34			115,080	71	610,959.1	159,000.00	3.61	6.36	10101
36,300,000 1.12	0.223	0.2186	14/09/	/2022	12/12/2007		THESSALONIKA WATER & SEWERAG	E 3.22	-0.31 Œ	3.23 27/09/2023	3.25	3.16	3.25 3.22	3.19 1@3.20	517@3.24			21,133	76	67,406.9	1 116,886.00	3.16	3.92	65102
14,833,480 0.300			02/06/	/2010	04/02/2022	2	EUROCONSULTANTS S.A. (CR)	1.02	¬	1.02 27/09/2023	0.99	0.99	1.03 1.02	1.011 610@1.00	910@1.02			37,642	92	38,041.1	5 15,130.15	0.576	1.14	50205
86,735,980 0.310			06/07/	/2009	07/09/2023		ATHENS MEDICAL CENTER SA (CR)	1.795	-0.28 Œ	1.8 27/09/2023	1.79	1.715	1.795 1.795	1.766 566@1.74	50@1.80			1,810	27	3,197.1	155,691.08	1.375	2.15	20101
114.320.400 0.100		0.01	26/11/	/2021	05/08/2019		IKTINOS HELLAS SA (CR)	0.4965	-2.26 Œ	0.508 27/09/2023	0.504	0.49	0.505 0.4965	0.497 75@0.490	1530@0.497			120,160	188	59,725.3	1 56,760.08	0.4855	0.734	50101

Hellenic Exchanges – Athens Stock Exchange S.A. Market Analysis & Communication Unit

Section 2, 2/4

Number of Outstanding Securities Nominal Value		vidends [1 2021	Date of Last Coupon Dividend [2] Right	Note	Shares	Closing price	% change	Previous closing price/date	Open price	Price Price Last Avenue min max price price		Last Ask [7]	P/E after ta	_{ax} Year	Volume	Trades T	ransactions Value[8]	Company Mkt Value (thou. €		low Year high	
8,226,132 0.450			0.02 17/07/2023 13/10/2014		ILYDA S.A. (CR)	1.29	-0.77 Œ	1.3 27/09/2023	1.27	1.22 1.29 1.29	1.248 1000@1.25	42@1.29	8.26	2022	12,574	83	15,696.09	10,611.71	1.055	1.92	10101015
2,566,836 0.440		0.016	0.016 03/07/2023 09/01/2007		INTERWOOD-XYLEMPORIA (PR)	0.336	7	0.336 27/09/2023			1000@0.266	700@0.364						12,722.86	0.192	0.5	50101020
34,986,430 0.440			25/07/2008 23/02/2010		INTERWOOD-XYLEMPORIA (CR)	0.339	-2.87 Œ	0.349 27/09/2023	0.336	0.326 0.343 0.339	0.336 580@0.336	930@0.339			92,617	64	31,088.65	12,722.86	0.1975	0.49	50101020
18,567,912 0.590	0.12	0.24	05/07/2023 26/01/2021		INTERLIFE G.C.I.(CR)	4.06	-0.98 Œ	4.1 27/09/2023	4.1	4.03 4.15 4.05	4.062 50@4.04	450@4.05		2022	6,810	37	27,662.59	75,385.72	3.47	4.95	30302025
8,424,900 0.500			12/07/2010 04/07/2019		INTERTECH SA (CR)	1.275	-3.41 Œ	1.32 27/09/2023	1.3	1.255 1.3 1.275	1.271 1000@1.26	500@1.28	22.01	2022	3,795	28	4,824.58	10,741.75	0.92	1.72	50205010
19,804,134 0.150			01/07/2004 06/11/2017		KEKROPS SA (CR)	1.09	^{4.31} p	1.045 27/09/2023	1.045	1.02 1.1 1.09	1.047 200@1.05	1147@1.09	2.07	2022	11,325	14	11,853.12	21,586.51	0.903	1.4	35101010
40,219,218 0.260			29/08/2022 10/06/2019		KLOUKINAS - LAPPAS SA (CR)	1.05	-1.41 Œ	1.065 27/09/2023	1.07	1.03 1.07 1.05	1.041 203@1.03	500@1.05			11,127	36	11,583.08	42,230.18	0.5	1.265	50101010
11,510,102 0.890			24/06/2005 06/10/1999		NAFPAKTOS TEXTILE (CR)	1.11	-2.63 Œ	1.14 27/09/2023	1.05	1.05 1.11 1.11	1.077 344@1.06	280@1.11			238	5	256.33	12,776.21	0.91	1.31	55101020
21,224,340 0.420	0.0035	0.02	06/09/2022 25/04/2006		KORDELLOS BROS SA (CR)	0.534	-1.11 Œ	0.54 27/09/2023	0.52	0.506 0.534 0.534	0.519 150@0.512	640@0.534	4.69	2022	14,300	23	7,418.68	11,333.80	0.462	0.74	55102010
33,065,136 0.380	0.2	0.2001	0.2004 24/08/2023 16/09/2013		KRI-KRI S.A. (CR)	8.16		8.16 27/09/2023	8.18	8.14 8.18 8.16	8.15 752@8.14	149@8.18	84.98	2022	37,952	51	309,290.98	269,811.51	6.08	9.8	45102020
7,595,160 0.600			10/09/2019 18/08/2010		KIRIAKOULIS SHIPPING SA (CR)	0.978		0.978 27/09/2023	0.9	0.9 0.978 0.978	0.937 54@0.908	60@0.980			23	4	21.56	7,428.07	0.868	1.265	40501015
6,200,000 0.500			22/06/2010 01/11/1995		MINERVA KNITWEAR (CR)	0.54	¬	0.54 27/09/2023	0.54	0.54 0.545 0.545	0.54 950@0.494	290@0.545			200	2	108.05	3,348.00	0.414	0.68	40204020
5,939,268 0.620			10/07/2003 03/01/2002		LANAKAM SA (CR)	1.05	7	1.05 27/09/2023			96@0.940	97@1.02						6,236.23	0.716	1.4	40401020
9,819,370 0.500			14/08/2007 09/01/2004		MATHIOS REFRACTORY SA (CR)	1.06	-15.87 Œ	1.26 27/09/2023	1.17	0.99 1.18 1.06	1.09 865@1.01	142@1.06			31,025	102	33,806.09	10,408.53	0.565	1.6	55101000
30,150,000 0.360	0.02	0.0401	0.0908 15/06/2023 25/04/2019		MOTODYNAMICS S.A. (CR)	3	$0.67\mathbf{p}$	2.98 27/09/2023	2.95	2.95 3 3	2.973 717@2.96	9923@3.00			11,753	34	34,937.27	90,450.00	2.04	3.77	40401030
43,200,000 1.00		0.0824	07/09/2022 13/09/2023		MPLE KEDROS (CR)	2.62	$^{4.80}\mathbf{p}$	2.5 27/09/2023	2.5	2.5 2.62 2.62	2.577 50@2.60	50@2.63			11,520	23	29,691.10	113,184.00	2.19	2.8	35102000
25,000,000 2.00	0.4	0.628	1.04 07/08/2023 08/08/2003		P.P.A. S.A. (CR)	21.75	$0.69\mathbf{p}$	21.6 27/09/2023	21.9	21.4 22.3 21.75	21.761 80@21.75	380@21.90	10.28	2022	12,371	197	269,207.20	543,750.00	15.86	23.35	50206060
4,971,466 1.46			04/07/2007 08/10/2003		PAIRIS SA (CR)	1.07	$0.94\mathbf{p}$	1.06 27/09/2023	1.07	1.07 1.07 1.07	1.07 100@0.980	120@1.05			88	1	94.16	5,319.47	0.83	1.47	50203030
27,098,594 0.540	0.07	0.05	0.0401 22/05/2023 14/01/2021		PAPOUTSANIS (CR)	2.08	-2.35 Œ	2.13 27/09/2023	2.15	2.08 2.15 2.08	2.108 200@2.07	390@2.10	18.78	2022	7,210	30	15,199.30	56,365.08	2.08	2.51	45201020
7,070,400 0.930	0.1081	0.3242	0.2593 03/07/2023 06/05/2016		PETROPOULOS PETROS (CR)	8.92	-0.45 Œ	8.96 27/09/2023	8.98	8.86 8.98 8.92	8.928 551@8.86	369@8.92			5,251	28	46,878.78	63,067.97	5.9	9.22	50206015
43,741,452 0.660	0.16	0.2723	0.2629 31/05/2023 01/11/1999		THRACE PLASTICS SA (CR)	3.93	-0.13 Œ	3.935 27/09/2023	3.985	3.91 3.99 3.94	3.943 287@3.94	550@3.95			20,170	140	79,526.83	171,903.91	3.76	5.68	50203015
21,912,599 0.300			0.048 18/05/2023 23/02/2007		REVOIL (CR)	1.875	1.35 p	1.85 27/09/2023	1.75	1.75 1.9 1.875	1.809 100@1.86	1420@1.88			13,168	89	23,817.13	41,086.12	1.21	2.3	60101020
13,582,223 1.35			24/06/2008 02/02/2016		SIDMA STEEL (CR)	2.18	¬	2.18 27/09/2023	2.21	2.15 2.22 2.18	2.169 500@2.02	590@2.18			1,013	14	2,196.96	29,609.25	1.85	3.3	55102010
40,693,350 5.00			03/07/2006 26/05/2015		TECHNICAL OLYMPIC SA (CR)	2.43	-2.41 Œ	2.49 27/09/2023	2.42	2.39 2.55 2.43	2.414 500@2.39	387@2.43			12,317	74	29,738.82	98,884.84	1.76	3.12	40202010
3,048,000 0.300			06/07/2007 01/06/2021		TZIRAKIAN PROFIL (CR)	1.855	1.64 p	1.825 27/09/2023	1.845	1.76 1.9 1.855	1.809 100@1.79	50@1.86	32.49	2022	1,602	27	2,898.31	5,654.04	1.755	2.39	55102010
10,203,575 0.730			16/07/2007 18/10/1999		FIERATEX SA (CR)	0.473	¬	0.473 27/09/2023			3000@0.340	156@0.464		2022				4,826.29	0.351	0.56	55101020
8,340,750 1.16			25/06/2009 17/09/2018		HAIDEMENOS SA (CR)	0.565	0.89 p	0.56 27/09/2023	0.545	0.54 0.565 0.565	0.563 21@0.570	26@0.575		2022	104	5	58.51	4,712.52	0.452	0.8	50205030
Main Market - I	Low L	iquid	ity Class																		
14,000,000 4.15		3.42	0.26 19/07/2023 29/06/1999		ALPHA REAL ESTATE SA(CR)	7.2	-2.44 Œ	7.38 27/09/2023	6.72	6.7 7.38 7.2	7.21 106@7.02	500@7.30			1,098	18	7,916.84	100,800.00	6.68	9.22	35101015
45,033,921 0.050			04/06/2008 27/03/2023		ATTICA BANK S.A. (CR)	11.64	-3.00 Œ	12 27/09/2023	11.74	11.54 11.74 11.68	11.644 100@11.56	62@11.68			172	16	2,002.84	524,194.84	10.62	48.75	30101010
11,869,224 0.540	0.087	0.136	0.15 03/07/2023 30/08/2019		FLEXOPACK SA (CR)	7.65	7	7.65 27/09/2023	7.8	7.8 7.8 7.8	7.8 26@7.55	964@7.75			1	1	7.80	90,799.56	7.45	9.45	50203030
10,500,000 4.00	0.37	0.29	0.3 16/05/2023 02/08/2016		INTERCONTINENTAL (CR)	6.15	-2.38 Œ	6.3 27/09/2023	6.3	6.15 6.3 6.2	6.203 250@6.15	250@6.25	11.73	2022	2,000	6	12,405.00	64,575.00	6.15	6.85	35102000
57,434,884 1.17			05/06/2008 12/06/2009		REDS S.A. (CR)	2.27	¬	2.27 27/09/2023	2.26	2.26 2.27 2.27	2.27 55@2.26	100@2.33			1,020	2	2,315.20	130,377.19	2.2	3	35101010
152,360,643 0.500	0.01	0.02	0.03 23/06/2023 10/06/2020		TRASTOR REAL EST. INV. CO.(CR)	1.04	-4.59 Œ	1.09 27/09/2023	1.04	1.03 1.04 1.03	1.038 1000@1.05	800@1.09			869	2	902.07	158,455.07	0.965	1.23	35102000
15,300,000 0.300			30/07/2009 13/12/1999		ATTICA PUBLICATIONS SA (CR)	0.336	¬	0.336 27/09/2023			960@0.306	1250@0.366						5,140.80	0.236	0.39	40301030
15,000,000 0.300			06/07/2007 18/07/2000		DAIOS PLASTICS SA (CR)	3.3	¬	3.3 27/09/2023			540@3.04	400@3.24						49,500.00	2.92	3.54	50203015
3,307,500 0.210			11/08/2010 30/11/2022		ELVE SA (CR)	5.5		5.5 27/09/2023			100@5.15	100@5.50	21.68	2022				18,191.25	4.54	5.8	40204020
2,760,000 11.83	9.4	11	11.8 14/06/2023 16/07/1990		KARELIA (CR)	344	¬	344 27/09/2023			23@342.00	13@356.00						949,440.00	288	364	45103010

Hellenic Exchanges – Athens Stock Exchange S.A. Market Analysis & Communication Unit

Year: 144 Trading Day No: 185

Thursday, 28 September, 2023

Number of Nominal										_			ug Last Bid	Last Ask [7]			_					•	Jei, Zuzs
Outstanding Securities Nominal Value		idends [* 2021	Date of Las 2022 Dividend [2]	Right	Note	Shares	Closing price	% change	Previous closing price/date	Open price		rice Last Av nax price pri	′9 _{гэт}	Last Ask [7]	P/E after tax	Year	Volume	ades Ti		Company Mkt Value (thou. €		low Yea high	
6,700,000 0.800	0.179	0.047	0.047 23/08/2023	3 29/05/201	4	MILLS KEPENOS (CR)	2.34	7	2.34 27/09/2023				460@2.22	174@2.38	17.29	2022				15,678.00	1.93	2.7	4510202
18,017,472 0.360			09/09/2022	28/08/201	7	KTIMA KOSTAS LAZARIDIS SA (CR)	1.89	¬	1.89 27/09/2023				50@1.78	41@1.94						34,053.02	1.55	2.06	4510101
21,364,000 1.12			0.4 21/08/2023	08/03/202	3	LAMPSA HOTEL SA (CR)	29	¬	29 27/09/2023	28.8	28.8	29 29	28.975 100@28.80	391@29.80			8	2	231.80	619,556.00	20.6	29.8	4050102
32,188,050 1.04			21/07/2008	3 20/01/200	0	MOUZAKIS (CR)	0.65	¬	0.65 27/09/2023				635@0.640	419@0.695						20,922.23	0.63	0.806	5510102
8,321,682 0.670			17/08/2007	23/11/199	9	N. LEVENTERIS (CR)	0.312	¬	0.312 27/09/2023					2020@0.342		2022				3,451.93	0.22	0.364	55102010
2,160,524 0.670			03/12/2018	3 23/11/199	9	N. LEVENTERIS (PR)	0.396	¬	0.396 27/09/2023					5914@0.426		2022				3,451.93	0.218	0.434	5510201
6,340,000 0.600	0.134	0.17	0.1 09/12/2022	2 12/01/202	3	NAKAS MUSIC	2.86	7	2.86 27/09/2023	2.84	2.84	3 3	2.86 2000@2.70	917@3.00			9,148	7	26,163.12	18,132.40	2.16	3.02	4040103
10,080,000 3.00	1.42	1.5	1.45 11/05/2023	3 27/08/200	1	TPA SA (CR)	24	-2.44 Œ	24.6 27/09/2023	24.2	23.4	24.2 24	23.729 22@23.30	200@24.10			3,644	52	86,469.70	241,920.00	22.7	26.3	5020606
27,379,200 0.980			0.45 01/08/2023	3 29/08/202	2	CRETE PLASTICS SA (CR)	16	5.26 p	15.2 27/09/2023	15.3	15.3	16 16	15.986 2@14.80	10@15.90			50	2	799.30	438,067.20	14.7	17.9	5020301
255,494,534 2.71	0.352	0.279	0.255 16/06/2023	30/09/202	1	PRODEA (CR)	7	7	7 27/09/2023	7.1	6.6	7.1 6.6	6.604 23@6.60	27@6.80			128	3	845.30	1,788,461.74	6.6	8.6	3510200
4,181,450 0.500			21/08/2000	05/03/200	2	FLOUR MILLS SARANTOPOULOS SA	A 1.16	¬	1.16 27/09/2023											4,850.48	0.875	1.5	45102020
Exchange Trad	led Fu	unds	(ETFs)																				
924,675				15/06/201	6	ALPHA ETF FTSE Athex Large Cap	29.01	-1.19 Œ	29.36 27/09/2023	29.42	28.96 2	29.42 29.01	29.233 350@25.00				6,220	6	181,829.60		22.5	35	1200
Surveillance																							
356,314,416 0.060			07/07/2010	21/09/201	7 5160	FRIGOGLASS SA (CR)	0.077	2.67 p	0.075 27/09/2023	0.077	0.077 (0.077 0.077	0.077 496@0.077	3000@0.078			66,504	17	5,120.81	27,436.21	0.05	0.158	50204000
65,326,268 0.530						SATO SA (CR)	0.043		0.043 27/09/2023					8241@0.043						2,809.03	0.018	0.069	4020201!
13,191,620 0.620						YALCO - CONSTANTINOU (CR)	0.218	7	0.218 27/09/2023					1515@0.218						2,875.77		0.28	4020202
13,000,000 1.00			01/08/2007	7 07/04/200	0 5093	AKRITAS SA (CR)	0.65		0.65 27/09/2023					4802@0.585						8,450.00	0.414	0.67	5010103
221,519,681 0.300			02/07/2008	3 28/02/201	1 4957	ANEK LINES SA (CR)	0.254	7	0.254 27/09/2023	0.252	0.252 (0.254 0.254	0.254 2078@0.252	74067@0.254			140,502	12	35,684.66	57,179.39	0.177	0.3	4050101
312,163 0.300			02/07/2008	3 28/02/201	1 4959	ANEK LINES SA (PR, issue '90)	0.072	7	0.072 27/09/2023	0.072	0.072 (0.072 0.072	0.07339930@0.079				3	1	0.22	57,179.39	0.072	0.086	4050101
2,969,713 0.300			02/07/2008	3 28/02/201	1 4958	ANEK LINES SA (PR, issue '96)	0.3	7	0.3 27/09/2023					768@0.280						57,179.39	0.173	0.38	4050101
17,579,754 4.16			18/08/2006				0.246	7	0.246 27/09/2023	0.258	0.246 (0.258 0.246	0.25410000@0.230	999@0.258			836	3	212.62				50101010
54,654,600 0.050			01/07/1998				0.322	7	0.322 27/09/2023					3515@0.320		2022				17,598.78	0.136	0.378	50203030
51,754,364 0.300			23/12/2003	3 24/01/200	7 5197	' SELECTED TEXT. IND. ASSOC (CR)	0.136		0.136 27/09/2023					2000@0.145						7,038.59	0.11	0.202	55101020
371,337,000 0.300						INTRALOT (CR)	0.64	-1.54 Œ	0.65 27/09/2023	0.65	0.64	0.65 0.64	0.643 116@0.640	44980@0.645			104,515	34	67,209.01	237,655.68	0.565	0.765	40501020
15,842,391 1.51						BITROS HOLDING SA (CR)	0.5	7	0.5 27/09/2023					1500@0.498						7,921.20	0.376	0.82	55102010
24,319,250 0.300			09/07/2002	2 04/07/200	7 5165	PROODEFTIKH SA (CR)	0.494	7	0.494 27/09/2023	0.494	0.494 (0.494 0.494	0.494	100@0.446			20	1	9.88	12,013.71	0.4	0.6	50101010
28,438,268 0.070						S SPIROY AGRICULTURE SA (CR)	0.2		0.2 27/09/2023					3900@0.220						5,687.65	0.144	0.24	45102010
1,011,000 1.00						TRIA ALFA SA (CR)	7.95		7.95 27/09/2023				62@7.40	119@8.45	60.89	2022				8,037.45	7.5	16.9	55101020
Suspension Sta	atus																						
66,948,210 0.300			22/09/2015	22/09/201	5 5179	FOLLI FOLLIE (CR)	4.8	7	4.8 24/05/2018											321,351.41	4.8	4.8	40401030
12,417,000 0.310						B MLS MULTIMEDIA SA (CR)	0.57	¬	0.57 12/05/2020		-										0.57	0.57	1010101!
6,330,002 0.300						VARVARESSOS (CR)	0.24		0.24 02/05/2023											1,519.20		0.25	55101020
3,961,300 1.28						B DUROS SA (CR)	0.25	¬	0.25 24/04/2023		-										0.2	0.3	40204020
7,085,888 1.59						ELVIEMEK (CR)	2.6		2.6 30/09/2019												2.6	2.6	3510101
7,125,216 0.650						KRE.KA SA (CR)	0.28		0.28 06/04/2023		-										0.17	0.43	45102010
7,734,375 1.00						LIVANIS SA (CR)	0.125		0.125 28/04/2023											966.80	0.12		40301030
1,134,313 1.00			07/01/2007	011011201	1 3211	LIVINIO ON (ON)	0.123	7	0.123 20/04/2023											700.00	0.12	0.10	70301030

Hellenic Exchanges – Athens Stock Exchange S.A. Market Analysis & Communication Unit Section 2, 4/4

Daily Official ListYear: 144 Trading Day No: 185Section 2: Shares' NotesThursday, 28 September, 2023

Shares' Notes

Code Note text

- () Adjusted dividends.
 - Last adjusted closing price.
- [1] Net dividends.
- [2] The "Date of Last Coupon" for New listings refers to the date company's stocks started to trade in Athex
- [3] The Company Market Value is referred to the number of outstanding shares
- [4] Sectors codification can be found in Appendix A
- [5] The Market Value refers to the total number of shares listed (including their several classes) in the exchange by the company.
- [6] P/E greater than 100
- [7] Last view of the Order Book before the end of the trading session
- [8] All Blocks Methods' Transactions Value are included.
- 4750 Transfer to the Under Surveillance Category from 8/4/2011.
- 4955 Transfer to the Surveillance Category as from 5/4/2013.
- 4957 Transfer to the Surveillance Category as from 5/4/2013.
- 4958 Transfer to the Surveillance Category as from 5/4/2013.
- 4959 Transfer to the Surveillance Category as from 5/4/2013.
- 5093 Transfer to the Surveillance Category as of 8/4/2015.
- 5141 Transfer to the Surveillance Category as of 10/05/2017.
- 5160 Transfer to the Surveillance Category as of 15/04/2016.
- 5165 Transfer to the Surveillance Category as of 15/02/2018.
- 5179 Suspension of trading as of 25/05/2018.
- 5193 Transfer to the Surveillance Category as of 25/10/2018.
- 5197 Transfer to the Surveillance Category as of 07/11/2018.
- 5216 Suspension of trading as of 01/10/2019.
- 5232 Transfer to the Under Surveillance Category from 08/04/2011.
- 5233 Suspension of trading as of 13/05/2020.
- 5248 Transfer to the Surveillance Category as of 06/09/20116.
- 5253 Transfer to the Surveillance Category as of 14/5/2021
- 5275 Transfer to the Surveillance Category as of 09/07/2020.
- 5277 Suspension of trading as of 02/05/2023.
- 5278 Suspension of trading as of 03/05/2023.

Daily Official List	Year: 144 Trading Day No: 185
Section 3: Figures of Securities Transactions	Thursday, 28 September, 2023

Securities Blocks Details					
Securities	Block Volume	Price	Block Trade Value	Time of approval	Note
KRI-KRI S.A. (CR)	15,000	8.14	122,100.00	11:21:28	20
KRI-KRI S.A. (CR)	15,000	8.16	122,400.00	11:21:51	20
GR. SARANTIS S.A. (CR)	200	7.70	1,540.00	11:23:06	18
PPC (CR)	80,588	9.50	765,586.00	11:39:07	20
INTRAKAT (CR)	150,000	3.00	450,000.00	12:05:06	20
MOTOR OIL (CR)	9,321	23.88	222,585.48	12:21:39	20
ENTERSOFT (CR)	100,000	5.30	530,000.00	14:04:27	20
JUMBO SA (CR)	36,978	25.38	938,501.64	14:21:54	20
OTE (CR)	383	13.77	5,273.91	16:27:27	18
TERNA ENERGY (CR)	25,000	14.40	360,000.00	16:34:41	20
GEK TERNA (CR)	200,000	13.18	2,636,000.00	17:11:48	20

Blocks Notes

^{9 -} Method 6-1 / Special Fees

^{10 -} Method 6-1 / Special Fees, SDS

^{14 -} Method 6-3 / Settlement, Incomplete Buy and Sell

^{18 -} Method 6-2 / SPOT 1

^{19 -} Method 6-2 / SPOT 2

^{20 -} Method 6-1 $\,$ and Method 6-1 $\,$ Same Day Settlement

^{21 -} Other Pre-agreed

Daily Official ListYear: 144 Trading Day No: 185Section 3: Figures of Securities TransactionsThursday, 28 September, 2023

Shares Rights Details

Closing price Trading until Last Bid Last Ask Transactions Occured Exercise Exercise Price Price Trades Rights Volume date from until min Value max

No Rights Transactions.

Daily Official List				Year: 144 Trading	Day No: 185
Section 3: Figures of Securities Transactions				Thursday, 28 Sept	ember, 2023
Forced Sales Details					
Securities	Category of Security	Transactions Volume	Number of Trades	Transactions Value	Note
No Forced Transactions.					

Forced Sales Notes

- 1 Compulsory Public Forced Sales
- 2 Forced Sales of Fixed Registered Shares
- 3 Forced Sales of Remaining Fractional Shares

Daily Official List								Year: 144	Trading I	Day No: 185
Section 3: Figures of Securities Transactions								Thursday	ı, 28 Sept	ember, 2023
Exchange Traded Funds (ETFs) Ch	aracteristics									
	Transactions Date (T)	Creation / Redemption	Units (T-1)	New Units (T-1)	Redemption Units (T-1)	Units (T) [1]	Fund Assets [2]	Net Unit Price	Dividend per Unit	d Dividend t Date
ALPHA ETF FTSE Athex Large Cap	28/09/2023	5,000	924,675			924,675	27,156,370.00	29.3686	0.62	03/07/2023

ETFs Notes

^{[1] -} Units (T) = Units (T-1) + New Units (T-1) - Redemption Units (T-1)

^{[2] -} The Creation / Redemption Units of T-1 are included.

Section 5: Bonds traded in Fixed Income Assets Market

Year: 144 Trading Day No: 185 Thursday, 28 September, 2023

Non Convertible Corporate Bonds - Regulated Market

Num Listed Bonds	Nominal price	Issue price	Today's Rate	Exp. Date	Duration (years)	Note	Common	Coupon Preffered	Tradir	^g Corporate Bonds	Accrued Yi Int.	ield.T.Mat	Price min	Price max	Closing price	Previous closino price/date	Volume	Transactions Value	Last o Price	rder Buy / Sell	Date	ear min	Year max
100,000	1,000.00	1,000.00	2.70	25/05/2026	5		5		1	COSTAMARE PARTICIPATIONS PLC (Non Convertible)	9.7500	5.1070	93.5000	93.9000	93.5217	93.5450 27/09/2	30,000	28,349.00	93.500	0 B	28/09/2023	92.8823	97.0000
320,000	1,000.00	1,000.00	3.40	21/07/2027	7		7		1	LAMDA DEVELOPMENT S.A. (Non Convertible)	6.8944	5.4900	91.3000	91.5000	91.4076	91.4550 27/09/2	28,000	25,787.18	91.350	7 B	28/09/2023	90.9811	95.5000
200,000	1,000.00	1,000.00	2.10	27/10/2027	7		6		1	O.P.A.P. S.A. (Non Convertible)	9.2167	4.4920	89.7683	91.5001	90.6770	91.6170 27/09/2	72,000	65,951.05	90.500	0 B	28/09/2023	89.7683	95.4000
200,000	1,000.00	1,000.00	1.90	23/03/2028	7		6		1	MOTOR OIL CORINTH REFINERIES SA (Non Convertible)	0.3694	4.2060	90.4000	90.6000	90.4122	90.8900 27/09/2	17,000	15,376.35	90.400	0 B	28/09/2023	87.5500	92.6000
100,000	1,000.00	1,000.00	2.95	11/02/2027	5		4		1	SAFE BULKERS PARTICIPATIONS PLC (Non Convertible)	4.2611	5.5610	90.9000	91.8500	91.7143	90.8000 27/09/2	7,000	6,449.83	91.000	0 B	28/09/2023	89.9269	97.9500
230,000	1,000.00	1,000.00	4.70	12/07/2029	7		3		1	LAMDA DEVELOPMENT S.A. (Non convertible)	10.7056	4.6730	98.1000	99.2000	98.8780	98.0000 27/09/2	023 40,000	39,979.43	98.110	0 B	28/09/2023	94.9889	101.0000
100,000	1,000.00	1,000.00	4.40	26/07/2029	7		3		1	CPLP SHIPPING HOLDINGS PLC (Non Convertible)	8.3111	5.2000	92.9123	97.4800	95.1497	97.9980 27/09/2	74,000	71,025.80	95.500	0 B	28/09/2023	95.1497	100.8000
200,000	1,000.00	1,000.00	3.60	12/03/2026	7		10		1	AEGEAN AIRLINES S.A. (Non Convertible)	2.0000	3.8610	97.9000	97.9600	97.9500	97.1860 27/09/2	023 6,000	5,889.00	96.250	0 B	28/09/2023	95.6301	98.9000
500,000	1,000.00	1,000.00	2.75	03/07/2027	7		7		1	GEK TERNA S.A. (Non Convertible)	6.9514	4.8920	90.9000	91.9000	91.6898	91.1330 27/09/2	25,000	23,064.26	91.000	0 B	28/09/2023	86.8000	94.4535
120,000	1,000.00	1,000.00	3.95	04/04/2025	7		11		1	GEK TERNA S.A. (Non Convertible)	19.8597	4.0880	98.5000	98.5010	98.5001	98.6790 27/09/2	26,000	26,126.38	97.950	0 B	28/09/2023	97.5523	100.5000
175,000	1,000.00	1,000.00	3.40	26/07/2024	5		9		1	ATTICA HOLDINGS S.A. (Non Convertible)	6.4222	4.5670	97.5000	98.7000	98.5256	98.6000 27/09/2	73,000	72,129.32	97.500	1 B	28/09/2023	96.6179	99.4500
300,000	1,000.00	1,000.00	2.30	20/07/2028	7		5		1	PRODEA REIC S.A.(Non Convertible)	4.7278	5.3590	86.0000	87.4000	87.1077	87.0770 27/09/2	29,000	25,287.11	86.000	0 B	28/09/2023	82.0100	89.1000
150,000	1,000.00	1,000.00	2.65	22/10/2026	5		4		1	CPLP SHIPPING HOLDINGS PLC (Non Convertible)	11.8514	4.8400	93.3994	93.3994	93.3994	92.4500 27/09/2	2,000	1,891.69	92.360	0 B	28/09/2023	92.4500	96.0000
250,000	1,000.00	1,000.00	2.45	16/11/2028	7		4		1	ELVALHALCOR S.A. (Non Convertible)	9.4597	5.0390	87.7000	88.3499	88.3499	88.8500 27/09/2	25,000	22,179.99	87.410	0 B	28/09/2023	85.6375	92.0000
120,000	1,000.00	1,000.00	2.65	06/12/2028	7		4		1	NOVAL PROPERTY REIC (Non Convertible)	8.6861	5.3070	87.4004	88.4000	88.0000	88.4800 27/09/2	29,000	25,637.73	87.400	0 B	28/09/2023	84.3700	91.9500
300,000	1,000.00	1,000.00	2.30	14/12/2028	7		4		1	GEK TERNA S.A. (Non Convertible)	7.0278	6.2390	83.2100	83.4999	83.3000	83.7900 27/09/2	023 47,000	39,533.45	83.300	0 B	28/09/2023	82.1339	90.3500
100,000	1,000.00	1,000.00	2.80	25/01/2027	5		4		1	PREMIA S.A. (Non Convertible)	5.3667	5.4530				91.7000 27/09/2)23		88.954	4 B	28/09/2023	87.6862	95.9899
500,000	1,000.00	1,000.00	4.00	10/07/2030	7		1		1	MYTILINEOS S.A. (Non Convertible)	9.3333	4.0320	99.6000	99.6999	99.6350	99.7520 27/09/2	215,000	216,234.55	99.610	0 B	28/09/2023	99.5000	100.0700
150,000	1,000.00	1,000.00	2.60	22/10/2026	7	***	8		1	TERNA ENERGY FINANCE S.A. (Non Convertible)	11.6278	4.5500	92.0000	93.4000	93.4000	92.1000 27/09/2	16,000	14,990.04	91.400	0 B	28/09/2023	92.0265	95.7400

Corporate Bonds Notes

Transactions Volume = (Pieces) * (Nominal Price). Transactions Value = (Pieces) * (Nominal Price) * (price %) + (Accrued interest).

The price of a Bond is stated as a percentage (%) of Bond's Nominal Price.

Nominal Price in Euros (€), except if it is noted differently.

Hellenic Exchanges – Athens Stock Exchange S.A. Market Analysis & Communication Unit Section 5, 1/1

Government Bonds

Number Listed Bonds	Nominal price	Today's Rate	Accrued Interest Calc	Exp. Date [1]	Duration (years)	Note	Coupons Date	Curr. coupon value	Tradin Unit	Government Bonds	Price min	Price max	Closing price	Previous price		Volume	Transactions Value		Last orde Buy / Sell	
4,500,000	1,000.00	1.88	Actual/Actual	04/02/2035	15		04/02	1.88	1	GGB-FXD-040235-15Y-1.875-1.000										
1,805,793	1,000.00	3.45	Actual/Actual	02/04/2024	5		02/04	3.45	1	GGB-FXD-020424-05Y-3.450-1.000										
6,000,000	1,000.00	0.75	Actual/Actual	18/06/2031	10		18/06	0.75	1	GGB-FXD-180631-10Y-0.750-1.000										
2,750,000	1,000.00	3.88	Actual/Actual	15/06/2028	5		15/06	3.88	1	GGB-FXD-150628-05Y-3.875-1.000										
5,962,747,327	1.00	3.75	Actual/Actual	30/01/2028	10		/02 - 01/02 - 31/	3.75	1	GGB-FXD-300128-10Y-3.750-1.00				85.4610 1	13/07/2018			1.0000	В	28/11/201
7,067,309,386	1.00	3.90	Actual/Actual	30/01/2033	15		/02 - 01/02 - 31/	3.90	1	GGB-FXD-300133-15Y-3.900-1.00				78.6730 1	3/07/2018			1.0000	В	28/11/20
5,622,848,349	1.00	4.00	Actual/Actual	30/01/2037	19		/02 - 01/02 - 31/	4.00	1	GGB-FXD-300137-19Y-4.000-1.00				77.0370 1	13/07/2018			1.0000	В	28/11/20
5,476,770,669	1.00	4.20	Actual/Actual	30/01/2042	24		/02 - 01/02 - 31/	4.20	1	GGB-FXD-300142-24Y-4.200-1.00				77.7640 1	3/07/2018			1.0000	В	28/11/20
48,794,718	1.00	4.30	Actual/Actual	24/02/2024	12		24/02	4.30	1	GGB-FXD-240224-12Y-2.000-1.00				10.0000 2	22/06/2015					
40,248,141	1.00	4.30	Actual/Actual	24/02/2025	13		24/02	4.30	1	GGB-FXD-240225-13Y-2.000-1.00				10.0000 2	22/06/2015					
59,586,043	1.00	4.30	Actual/Actual	24/02/2026	14		24/02	4.30	1	GGB-FXD-240226-14Y-2.000-1.00				10.0000 2	22/06/2015					
41,118,344	1.00	4.30	Actual/Actual	24/02/2027	15		24/02	4.30	1	GGB-FXD-240227-15Y-2.000-1.00				10.0000 2	22/06/2015					
45,137,734	1.00	4.30	Actual/Actual	24/02/2028	16		24/02	4.30	1	GGB-FXD-240228-16Y-2.000-1.00				10.0000 2	22/06/2015					
61,768,888	1.00	4.30	Actual/Actual	24/02/2029	17		24/02	4.30	1	GGB-FXD-240229-17Y-2.000-1.00				10.0000 2	22/06/2015					
54,567,744	1.00	4.30	Actual/Actual	24/02/2030	18		24/02	4.30	1	GGB-FXD-240230-18Y-2.000-1.00				10.0000 2	22/06/2015					
37,541,515	1.00	4.30	Actual/Actual	24/02/2031	19		24/02	4.30	1	GGB-FXD-240231-19Y-2.000-1.00				10.0000 2	22/06/2015					
37,558,317	1.00	4.30	Actual/Actual	24/02/2032	20		24/02	4.30	1	GGB-FXD-240232-20Y-2.000-1.00				10.0000 2	22/06/2015					
37,473,732	1.00	4.30	Actual/Actual	24/02/2033	21		24/02	4.30	1	GGB-FXD-240233-21Y-2.000-1.00				10.0000 2	22/06/2015					
33,888,293	1.00	4.30	Actual/Actual	24/02/2034	22		24/02	4.30	1	GGB-FXD-240234-22Y-2.000-1.00				10.0000 2	22/06/2015					
35,177,800	1.00	4.30	Actual/Actual	24/02/2035	23		24/02	4.30	1	GGB-FXD-240235-23Y-2.000-1.00				10.0000 2	22/06/2015					
35,547,268	1.00	4.30	Actual/Actual	24/02/2036	24		24/02	4.30	1	GGB-FXD-240236-24Y-2.000-1.00				10.0000 2	22/06/2015					
40,246,306	1.00	4.30	Actual/Actual	24/02/2037	25		24/02	4.30	1	GGB-FXD-240237-25Y-2.000-1.00				10.0000 2	22/06/2015					
37,643,952	1.00	4.30	Actual/Actual	24/02/2038	26		24/02	4.30	1	GGB-FXD-240238-26Y-2.000-1.00				10.0000 2	22/06/2015					
36,977,100	1.00	4.30	Actual/Actual	24/02/2039	27		24/02	4.30	1	GGB-FXD-240239-27Y-2.000-1.00				10.0000 2	22/06/2015					
41,615,000	1.00	4.30	Actual/Actual	24/02/2040	28		24/02	4.30	1	GGB-FXD-240240-28Y-2.000-1.00				10.0000 2	22/06/2015					
42,227,208	1.00	4.30	Actual/Actual	24/02/2041	29		24/02	4.30	1	GGB-FXD-240241-29Y-2.000-1.00				10.0000 2	22/06/2015					
68,288,487	1.00	4.30	Actual/Actual	24/02/2042	30		24/02	4.30	1	GGB-FXD-240242-30Y-2.000-1.00				10.0000 2	22/06/2015					
4,000,000	1,000.00	3.88	Actual/Actual	12/03/2029	10		12/03	3.88	1	GGB-FXD-120329-10Y-3.875-1.000								100.0000	В	15/10/20
4,500,000	1,000.00	0.00	Actual/Actual	12/02/2026	5		12/02	0.00	1	GGB-FXD-120226-05Y-0.000-1.000										
2,209,163	1,000.00	3.38	Actual/Actual	15/02/2025	7		15/02	3.38	1	GGB-FXD-150225-07Y-3.375-1.000										
964,000	1,000.00	3.25	Actual/Actual	20/03/2025	6		20/03	3.25	1	GGB-FXD-200325-06Y-3.250-1.000										
2,100,000	1,000.00	3.55	Actual/Actual	20/03/2026	7		20/03	3.55	1	GGB-FXD-200326-07Y-3.550-1.000										
5,500,000	1,000.00	1.50	Actual/Actual	18/06/2030	10		18/06	1.50	1	GGB-FXD-180630-10Y-1.500-1.000										
3,500,000	1,000.00	4.38	Actual/Actual	18/07/2038	15		18/07	4.38	1	GGB-FXD-180738-15Y-4.375-1.000										
40.000	1,000.00	4.67 FLR	Actual/360	18/09/2024	1		18/09 - 19/03		1	GGB-FLT-180924-01Y-4.670-1.000										

Government Bonds Notes

Transactions Volume = (Pieces) * (Nominal Price). Transactions Value = (Pieces) * (Nominal Price) * (price %) + (Accrued interest).

The Value of current coupon for the issues with NV 0.01 euro refers to NV 100 euros

FLR: Floating Interest Rate.

[1] - The Expiration Date of the interest bearing period and the Date for coupon payment.

Hellenic Exchanges – Athens Stock Exchange S.A. Market Analysis & Communication Unit

Section 5, 1/2

Daily Official List

Section 5: Bonds traded in Fixed Income Assets Market

Thursday

Thursday, 28 September, 2023

Year: 144 Trading Day No: 185

Government Bonds

Number Listed Bond	Nominal price	Today's Rate	Accrued Interest Calc	Exp. Date [1]	Duration (years)	Note	Coupons Date	Curr. coupon value	Tradin Unit	g Government Bonds	Price min	Price max	Closing price	s closing e/date	Volume	Transactions Value	Price	Last order Buy / Sell	Date
5,364	250 1,000.00	3.25	Actual/Actual	20/03/2050	30		20/03	3.25	1	GGB-FXD-200350-30Y-3.250-1.000				 					
3,924	361 1,000.00	2.00	Actual/Actual	22/04/2027	7		22/04	2.00	1	GGB-FXD-220427-07Y-2.000-1.000				 			99.9000	В	22/04/2020
2,500	000 1,000.00	1.88	Actual/Actual	23/07/2026	7		23/07	1.88	1	GGB-FXD-230726-07Y-1.875-1.000				 					
4,250	000 1,000.00	4.25	Actual/Actual	15/06/2033	10		15/06	4.25	1	GGB-FXD-150633-10Y-4.250-1.000				 					
3,500	000 1,000.00	1.88	Actual/Actual	24/01/2052	30		24/01	1.88	1	GGB-FXD-240152-30Y-1.875-1.000				 					
3,700	000 1,000.00	1.75	Actual/Actual	18/06/2032	10		18/06	1.75	1	GGB-FXD-180632-10Y-1.750-1.000				 					
2,200	000 1,000.00	1.13 FLF	Actual/360	15/12/2027	5		- 15/12 - 15/03		1	GGB-FLT-151227-05Y-1.130-1.000				 			102.1600	В	30/12/2022

Government Bonds Notes

Transactions Volume = (Pieces) * (Nominal Price). Transactions Value = (Pieces) * (Nominal Price) * (price %) + (Accrued interest).

The Value of current coupon for the issues with NV 0.01 euro refers to NV 100 euros

FLR: Floating Interest Rate.

[1] - The Expiration Date of the interest bearing period and the Date for coupon payment.

Hellenic Exchanges – Athens Stock Exchange S.A.

Section 5, 2/2

Daily Official List

Year: 144 Trading Day No: 185

Section 5: Bonds traded in Fixed Income Assets Market

Thursday, 28 September, 2023

Treasury Bills & Zero Coupon Government Bonds

				13-W	eek Maturi	ty							26-W	/eek Maturi	ty							52-V	leek Maturit	ty			
Issue	Ехр.	Initial	Num Listed	Nominal	Issue	Last T	rade	Volume	Note	Exp.	Initial	Num Listed	Nominal	Issue	Last 7	Гrade	Volume	Note	Exp.	Initial	Num Listed	Nominal	Issue	Last T	rade	Volume	Note
Date	Date	Rate	Bonds	price	price	Price	Date	Traded	Note	Date	Rate	Bonds	price	price	Price	Date	Traded	Note	Date	Rate	Bonds	price	price	Price	Date	Traded	Note
09/12/2022																			08/12/2023	2.73	600,000	1,000.00	973.10				
10/03/2023																			08/03/2024	3.75	1,000,000	1,000.00	963.46				
09/06/2023																			07/06/2024	3.84	1,600,000	1,000.00	962.60				
08/09/2023																			06/09/2024	3.81	812,500	1,000.00	962.90				

Daily Official List

Section 5: Government Bonds Traded with the Open Outcry Method

Thursday, 28 September, 2023

Bonds in Circulation	Currency / Min nominal traded Value	Coupons Payment Date	Current Coupor Value	Note	Coupon	Trading Unit	Issue Date	Duration (years)	Today's Interest	A.I.C in days	s Bonds		t price of ious days		tcry in Ca Buy / Sel	. ,	Trades in Pieces		Life Max
Corporate	Bonds in Foreig	n Currenc	y and Euro																
103,746	GBP / 10	01/12	0.25		64	1	01/12/1930	98	2.5	360	National Mortgage Bank	2.27	05/02/1996	2.27	S	05/02/1996		2.27	2.27
0	GBP / 10	01/12	0.25		66	1	01/12/1928	100	2.5	360	National Mortgage Bank								

Government Bonds Notes

A.I.C: Accrued Interest Calculation base.

FLR: Floating Interest Rate.

 $\label{thm:continuity:equation:continuity:equation:continuity:equation: The minimum tradeable \ Nominal \ Value \ for \ all \ Demeterialised \ Government \ Titles \ is \ 100 \ Euros.$

(μτφρ-0)

Athex & ATHEXClear Members List

lember Name				Stock Market		Derivati	ives Market	ATHE	XClear Memb
uddress	Phone	Fax	Market	Remote	Market	Proprietary	Market	General	Direct
	1 110110	- ux	Member	Member	Maker	Tropriotary	Maker	Clearing	Clearing
A. SARRIS SECURITIES S.A.	21022/7700		а						
, APACATSANIOY 6 ATHINA	2103367700								
LEONIC SECURITIES C.I.F. P.L.C. AÄÏOY 6, FP. 301B, ANNA COURT	35725337600		а						
	33723337600							а	
ILPHA BANK S.A. ΣΤΑΔΙΟΥ 40 ATHINA	2103260000							а	
LPHA FINANCE INVESTMENT SERVICES SINGLE MEMBER SA	2103200000		-		-				
, ΠΑΝΕΠΙΣΤΗΜΙΟΥ 45 ATHINA	2103677400		а		а	а	а		а
	2103077400								
IRGUS STOCKBROKERS LTD 5 , 25 ΛΕΩΦΟΡΟΣ ΔΗΜΟΣΘΕΝΗ ΣΕΒΕΡΗ	0035722717000		а	а		а			
	0033722717000		а	a					
TLANTIC SECURITIES LTD 7, ΠΡΟΔΡΟΜΟΥ 37	0035722445400		a	64					
	0033722443400		-			-			
XON SECURITIES S.A.	21022/2000		а			а			
B, STADIOY 48 ATHINA	2103363800		_		_	_			_
ETA SECURITIES S.A.	040/470000		а		а	а			а
Ο, Λ.ΑΛΕΞΑΝΔΡΑΣ 29 ΑΤΗΙΝΑ	2106478930								
NP PARIBAS S.A.	21074/0525							а	
NAMΨAKOY 2 ATHINA	2107468525								
OFA SECURITIES EUROPE SA	22.450/55===		а	а					
12 AVENUE KL?BER 75116	+33 153655555								
APITAL SECURITIES S.A.	040004====		а			а			
Β, ΜΗΤΡΟΠΟΛΕΩΣ 58 ΑΤΗΙΝΑ	2103369700								
ITIGROUP GLOBAL MARKETS EUROPE AG	40.4222		а	а					
6, REUTERWEG 16	+49 691366-0								
TIGROUP GLOBAL MARKETS LIMITED			а						
	+44 02079864000								
REDIT SUISSE BANK (EUROPE), S.A.			а	а					
CALLE AYALA 42, 3A PLANTA-B MADRID	+34917916000								
REDIT SUISSE SECURITIES (EUROPE) LIMITED			а						
, ONE CABOT SQUARE LONDON	+44 2078888888								
YCLOS SECURITIES S.A.			а			а			
9, ΧΑΡΙΛΑΟΥ ΤΡΙΚΟΥΠΗ 6-8-10 ATHINA	2103364300								
EUTSCHE BANK S.A.				а					
, GREAT WINCHESTER STREET LONDON	+44 20 754 54209	00441133361437							
UROBANK EQUITIES INVESTMENT FIRM SINGLE MEMBER SA			а		а	а	а		а
ΦΙΛΕΛΛΗΝΩΝ 10 & ΞΕΝΟΦΩΝΤΟΣ 13 ΑΤΗΙΝΑ	2103720425								
UROBANK S.A.								а	
ΟΘΩΝΟΣ 8 ΑΤΗΙΝΑ	2144043907								
JROCORP INVESTMENT SERVICES S.A.			а			а			а
, ΠΛ.ΦΙΛΙΚΗΣ ΕΤΑΙΡΕΙΑΣ 14 ΑΤΗΙΝΑ	2107263600								
JROTRUST INVESTMENT FIRM SA			а						
3, ΣΕΒΑΣΤΟΥΠΟΛΕΩΣ 113 ΑΤΗΙΝΑ	2103363100								
JROXX SECURITIES S.A.			a		а	а	а		а
PALAIOLOGOU CHALANDRI	(210)-6879400	(210)-6879401							
PALEOLOGOU CHALANDRI	+30 2106879400	210-6879401							
REEDOM FINANCE EUROPE LTD			а	а					
PIΣTAKH KPANOY 20	035725257786								
. A. PERVANAS SECURITIES- INVESTMENT SERVICES S.A.			а						
9, ΣΟΦΟΚΛΕΟΥΣ 7-9 ΑΤΗΙΝΑ	2103727200								
OBAL CAPITAL SECURITIES & FINANCIAL SERVICES LTD			а	а					
, Λ.ΑΡΧΙΕΠΙΣΚΟΠΟΥ ΜΑΚΑΡΙΟΥ Γ50	0035722710710								
REENPOST TRADING EUROPE LTD			а	а	a				
IMONOS 3, ACROPOLIS MANSIONS, 2ND FLOOR, FLAT/OFFICE 202	035722521389								
ELLENIC AMERICAN SECURITIES S.A.			а		а	а			а
, ΑΝΔΡΕΑ ΠΑΠΑΝΔΡΕΟΥ 27 MAROUSI	2103311100								
ELLENIC BANK (INVESTMENTS) LTD				а					
VE.KYRIAKOU MATSI 31 - PO BOX 24747 NICOSIA	+357 22500100	357 22500110							
SBC CONTINENTAL EUROPE								а	
09-111, Λ.ΜΕΣΟΓΕΙΩΝ 109-111	2106960000							••	
IDEX SECURITIES S.A.	2.00700000		а						
DEN SEGUNITES S.A.			64						

Athex & ATHEXClear Members List

ember Name				Stock Market		Derivat	ives Market	ATHE:	XClear Membe
ddress	Phone	Fax	Market Member	Remote Member	Market Maker	Proprietary	Market Maker	General Clearing	Direct Clearing
CHR. MAVRIKIS SECURITIES S.A.			а						
ΣΟΦΟΚΛΕΟΥΣ 5 ΑΤΗΙΝΑ	2103216730								
APPA SECURITIES S.A.			а			а			
5, ΒΑΛΑΩΡΙΤΟΥ 15 ΑΤΗΙΝΑ	2103678600								
ARAMANOF SECURITIES & INVESTMENT SERVICES S.A.			а						
ΠΛ.ΑΓ.ΘΕΟΔΩΡΩΝ 2 ΑΤΗΙΝΑ	2103212947								
AIKI FINANCIAL SERVICES LTD				а					
, AVE. VYRONOS NICOSIA	357 22367367	357 22718567							
EON DEPOLAS SECURITIES S.A.			а		а	а			
ΧΡΗΣΤΟΥ ΛΑΔΑ 1 ΑΤΗΙΝΑ	2103213276 -28								
EGA EQUITY SECURITIES & FINANCIAL SERVICES PUBLIC LTD	2100210270 20		а	а		а			
2-44, ΛΕΩΦ.ΓΡΙΒΑ ΔΙΓΕΝΗ 42-44	0035722711711								
	0033722711711		а		а	а			а
ERIT SECURITIES S.A	2103671880		а		а	а			а
ΣΟΦΟΚΛΕΟΥΣ 5 ΑΤΗΙΝΑ	2103071000		_						
ERRILL LYNCH INTERNATIONAL			а						
, 2 KING EDWARD STREET LONDON	+44 20276281000								
. CHRYSSOCHOIDIS SECURITIES S.A.			а			а			а
9, ΣΟΦΟΚΛΕΟΥΣ 7-9 ΑΤΗΙΝΑ	2103213913								
ATIONAL BANK OF GREECE S.A.			а		а	а		а	
o, AIOLOU STR. ATHINA	(210)-3341000	(210)-3228187							
B, AKADIMIAS STR. ATHINA	(210)-3328817	(210)-3328678							
ATIONAL SECURITIES SINGLE MEMBER SA			а		а	а	а		
, ΛΕΩΦΟΡΟΣ ΑΘΗΝΩΝ 128-132 & ΙΦΙΓΕΝΙΑΣ ΑΤΗΙΝΑ	2103328784								
UNTIUS BROKERAGE AND INVESTMENT SERVICES S.A			а						
ΔΡΑΓΑΤΣΑΝΙΟΥ 6 ΑΤΗΙΝΑ	2103350599								
NE PLUS CAPITAL LIMITED			а	а					
75 PRODROMOU AVENUE NICOSIA 1307	35722873760								
PTIMA BANK S.A.			а		а	а	a	a	
2 , ΑΙΓΙΑΛΕΙΑΣ 32 & ΠΑΡΑΔΕΙΣΟΥ MAROUSI	2108173663								
ANCRETA BANK S.A								а	
KAPOY 5	2810338746								
ANTELAKIS SECURITIES S.A.			а		а	а	а		
7, ΕΘΝΙΚΗΣ ΑΝΤΙΣΤΑΣΕΩΣ 57, KTIPIO B CHALANDRI	2106965000				•		•		
	2100703000		-						
IRAEUS BANK S.A.	2103335000		а			а		а	
AMEPIKHS 4 ATHINA	2103333000		_		_				
IRAEUS SECURITIES S. A.	2102254100		а		а	а	а		а
Ο, ΣΤΑΔΙΟΥ 10 ΑΤΗΙΝΑ	2103354100								
ROCHOICE SECURITIES LTD			а	а					
7, ΛΕΩΦ.ΣΠΥΡΟΥ ΚΥΠΡΙΑΝΟΥ 57, ΑΚΙΝΗΤΑ Φ	035724661192								
HARELINK SECURITIES & FINANCIAL SERVICES LTD			а			а			
, HOUSE-ΘΕΟΤΟΚΗ 6 ΜΕΓΑΡΟ ΕΛΛΗΝΑ	+357 22554200								
OCIETE GENERALE S.A.			а	а		а			
17 COURS VALMY, CEDEX	+157290504								
OLIDUS SECURITIES S.A			a			а			а
1, ΛΟΥΙΖΗΣ PIANKOYP 64 ATHINA	2106900600								
T. EM. LAVRENTAKIS SECURITIES S.A.			a			а			
9, ΣΟΦΟΚΛΕΟΥΣ 7-9 ΑΤΗΙΝΑ	2103213336								
HE CYPRUS INVESTMENT & & SECURITIES CORPORATION LTD			а	а					
54, ΑΓΙΟΥ ΠΡΟΚΟΠΙΟΥ & ΠΟΣΕΙΔΩΝΟΣ 1	0035722121700								
BS EUROPE SE			а	а					
DPERNTURM, BOCKENHEIMER LANDSTRASSE 2-4	496921790								
				а					
BS LIMITED									

Securities	Stock Category
Market Maker	Start Market Making
ILS MULTIMEDIA SA (CR)	Suspension Status
PIRAEUS SECURITIES S. A.	01/08/2019
LPHA ETF FTSE Athex Large Cap	Exchange Traded Funds (ETFs)
ALPHA FINANCE INVESTMENT SERVICES SINGLE MEMBER SA	02/01/1900
NATIONAL SECURITIES SINGLE MEMBER SA	02/01/1900
DMIE (IPTO) HOLDING S.A. (CR)	Main Market
EUROBANK EQUITIES INVESTMENT FIRM SINGLE MEMBER SA	24/05/2021
HELLENIC AMERICAN SECURITIES S.A.	09/03/2020
PIRAEUS SECURITIES S. A.	29/06/2017
EGEAN AIRLINES (CR)	Main Market
EUROBANK EQUITIES INVESTMENT FIRM SINGLE MEMBER SA	22/09/2020
LPHA SERVICES HOLD (CR)	Main Market
ALPHA FINANCE INVESTMENT SERVICES SINGLE MEMBER SA	29/02/2016
EUROBANK EQUITIES INVESTMENT FIRM SINGLE MEMBER SA	22/10/2006
GREENPOST TRADING EUROPE LTD	12/06/2023
HELLENIC AMERICAN SECURITIES S.A.	25/07/2014
LEON DEPOLAS SECURITIES S.A.	04/01/2016
MERIT SECURITIES S.A	03/09/2012
NATIONAL SECURITIES SINGLE MEMBER SA	02/01/1900
PIRAEUS SECURITIES S. A.	28/05/2009
LPHA TRUST (CR)	Main Market
EUROBANK EQUITIES INVESTMENT FIRM SINGLE MEMBER SA	06/02/2023
LEON DEPOLAS SECURITIES S.A.	04/01/2021
LUMIL (CR)	Main Market
PIRAEUS SECURITIES S. A.	31/07/2023
NDROMEDA SA (CR)	Main Market
BETA SECURITIES S.A.	15/02/2021
OPTIMA BANK S.A.	03/04/2023
ITTICA BANK S.A. (CR)	Main Market
EUROXX SECURITIES S.A.	22/01/2016
PIRAEUS SECURITIES S. A.	20/09/2017
JUSTRIACARD (CB)	Main Market
BETA SECURITIES S.A.	23/03/2023
EUROBANK EQUITIES INVESTMENT FIRM SINGLE MEMBER SA	15/05/2023
UTOHELLAS SA (CR)	Main Market
ALPHA FINANCE INVESTMENT SERVICES SINGLE MEMBER SA	01/07/2019
EUROXX SECURITIES S.A.	02/07/2018
VAX S.A. (CR)	Main Market
EUROBANK EQUITIES INVESTMENT FIRM SINGLE MEMBER SA	14/12/2015
OPTIMA BANK S.A.	04/09/2023
PIRAEUS SECURITIES S. A.	01/02/2021
VE (CR)	Main Market
EUROXX SECURITIES S.A.	05/06/2020
IRIQ PROPERTIES (CR)	Main Market
EUROBANK EQUITIES INVESTMENT FIRM SINGLE MEMBER SA	09/09/2019
LEON DEPOLAS SECURITIES S.A.	22/02/2021
CC HBC AG (CR)	Main Market
BETA SECURITIES S.A.	08/03/2021
NATIONAL SECURITIES SINGLE MEMBER SA	02/01/1900
PIRAEUS SECURITIES S. A.	04/05/2015
ENERGY HOLDINGS (CB)	Main Market
ALPHA FINANCE INVESTMENT SERVICES SINGLE MEMBER SA	02/01/2016
EUROBANK EQUITIES INVESTMENT FIRM SINGLE MEMBER SA	02/01/2016
OPTIMA BANK S.A.	14/03/2022
PANTELAKIS SECURITIES S.A.	27/12/2022
NL CAPITAL (CR)	Main Market
MERIT SECURITIES S.A	01/10/2018
MAND (CR)	Main Market
ALPHA FINANCE INVESTMENT SERVICES SINGLE MEMBER SA	08/08/2022
EUROBANK EQUITIES INVESTMENT FIRM SINGLE MEMBER SA	08/08/2022
PANTELAKIS SECURITIES S.A.	15/05/2023
	15/U5/2U23 Main Market
KTER SA (CR)	
BETA SECURITIES S.A.	26/09/2022 14/10/2017
EUROBANK EQUITIES INVESTMENT FIRM SINGLE MEMBER SA	16/10/2017
LEON DEPOLAS SECURITIES S.A.	21/05/2018
(LASTRON (CR)	Main Market
LEON DEPOLAS SECURITIES S.A.	20/02/2017

Securities	Stock Category
Market Maker	Start Market Making
LLAKTOR (CR)	Main Market
ALPHA FINANCE INVESTMENT SERVICES SINGLE MEMBER SA	18/03/2019
EUROBANK EQUITIES INVESTMENT FIRM SINGLE MEMBER SA	01/06/2012
EUROXX SECURITIES S.A.	24/09/2018
NATIONAL SECURITIES SINGLE MEMBER SA	02/01/1900
PIRAEUS SECURITIES S. A.	22/10/2018
LTON SA (CR)	Main Market
EUROBANK EQUITIES INVESTMENT FIRM SINGLE MEMBER SA	28/11/2022
OPTIMA BANK S.A.	30/01/2023
LVALHALCOR (CR)	Main Market
ALPHA FINANCE INVESTMENT SERVICES SINGLE MEMBER SA	07/05/2018
BETA SECURITIES S.A.	09/01/2023
EUROBANK EQUITIES INVESTMENT FIRM SINGLE MEMBER SA	07/05/2018
NTERSOFT (CR)	Main Market
ALPHA FINANCE INVESTMENT SERVICES SINGLE MEMBER SA	23/03/2023
EUROBANK EQUITIES INVESTMENT FIRM SINGLE MEMBER SA	22/06/2020
UROBANK HOLDINGS (CR)	Main Market
ALPHA FINANCE INVESTMENT SERVICES SINGLE MEMBER SA	09/01/2006
EUROBANK EQUITIES INVESTMENT FIRM SINGLE MEMBER SA	01/06/2012
GREENPOST TRADING EUROPE LTD	12/06/2023
HELLENIC AMERICAN SECURITIES S.A.	25/07/2014
LEON DEPOLAS SECURITIES S.A.	30/11/2018
MERIT SECURITIES S.A	06/11/2017
NATIONAL SECURITIES SINGLE MEMBER SA	02/01/1900
PIRAEUS SECURITIES S. A.	28/09/2009
UROCONSULTANTS S.A. (CR)	Main Market
OPTIMA BANK S.A.	01/02/2023
YDAP S.A. (CR)	Main Market
ALPHA FINANCE INVESTMENT SERVICES SINGLE MEMBER SA	27/01/2020
EUROBANK EQUITIES INVESTMENT FIRM SINGLE MEMBER SA	10/06/2019
DURLIS (CR)	Main Market
EUROBANK EQUITIES INVESTMENT FIRM SINGLE MEMBER SA	01/12/2016
PIRAEUS SECURITIES S. A.	06/03/2017
EK TERNA (CR)	Main Market
BETA SECURITIES S.A.	08/03/2021
EUROBANK EQUITIES INVESTMENT FIRM SINGLE MEMBER SA	24/05/2021
PIRAEUS SECURITIES S. A.	29/08/2019
	Main Market
R. SARANTIS S.A. (CR)	
BETA SECURITIES S.A.	14/05/2012
EUROBANK EQUITIES INVESTMENT FIRM SINGLE MEMBER SA	24/10/2016
ELLENIC EXCHANGES-A.S.E. (CR)	Main Market
HELLENIC AMERICAN SECURITIES S.A.	01/09/2014
NATIONAL SECURITIES SINGLE MEMBER SA	02/01/1900
PIRAEUS SECURITIES S. A.	04/05/2015
ELLENIQ ENERGY (CR)	Main Market
HELLENIC AMERICAN SECURITIES S.A.	14/09/2015
PIRAEUS SECURITIES S. A.	20/03/2017
EAL HOLDINGS (CR)	Main Market
EUROBANK EQUITIES INVESTMENT FIRM SINGLE MEMBER SA	07/06/2021
PIRAEUS SECURITIES S. A.	07/06/2021
ITERCONTINENTAL (CR)	Main Market
LEON DEPOLAS SECURITIES S.A.	03/06/2019
TERLIFE G.C.I.(CR)	Main Market
BETA SECURITIES S.A.	24/10/2022
ITERWOOD-XYLEMPORIA (CR)	Main Market
EUROBANK EQUITIES INVESTMENT FIRM SINGLE MEMBER SA	05/07/2021
PANTELAKIS SECURITIES S.A.	01/07/2021
TRAKAT (CR)	Main Market
BETA SECURITIES S.A.	04/10/2021
PANTELAKIS SECURITIES S.A.	10/10/2022
IMBO SA (CR)	Main Market
BETA SECURITIES S.A.	01/02/2021
EUROBANK EQUITIES INVESTMENT FIRM SINGLE MEMBER SA	25/05/2020
	12/06/2023
GREENPOST TRADING EUROPE LTD	
MERIT SECURITIES S.A	06/11/2017
PIRAEUS SECURITIES S. A.	06/03/2017

Securities	Stock Category
Market Maker	Start Market Making
LOUKINAS - LAPPAS SA (CR)	Main Market
OPTIMA BANK S.A.	02/01/2023
RI-KRI S.A. (CR)	Main Market
EUROBANK EQUITIES INVESTMENT FIRM SINGLE MEMBER SA	07/05/2018
LEON DEPOLAS SECURITIES S.A.	16/01/2017
AMDA DEVELOPMENT SA (CR)	Main Market
EUROBANK EQUITIES INVESTMENT FIRM SINGLE MEMBER SA	08/12/2014
PANTELAKIS SECURITIES S.A.	06/11/2017
PIRAEUS SECURITIES S. A.	29/06/2017
AMPSA HOTEL SA (CR)	Main Market
LEON DEPOLAS SECURITIES S.A. IG (CR)	16/01/2017 Main Market
PIRAEUS SECURITIES S. A.	02/02/2009
OTODYNAMICS S.A. (CR)	Main Market
OPTIMA BANK S.A.	25/08/2023
IOTOR OIL (CR)	Main Market
BETA SECURITIES S.A.	08/03/2021
EUROBANK EQUITIES INVESTMENT FIRM SINGLE MEMBER SA	22/10/2006
GREENPOST TRADING EUROPE LTD	12/06/2023
LEON DEPOLAS SECURITIES S.A.	01/04/2019
MERIT SECURITIES S.A	25/02/2019
NATIONAL SECURITIES SINGLE MEMBER SA	02/01/1900
PIRAEUS SECURITIES S. A.	04/05/2015
IPLE KEDROS (CR)	Main Market
MERIT SECURITIES S.A IYTILINEOS (CR)	30/09/2022 Main Market
ALPHA FINANCE INVESTMENT SERVICES SINGLE MEMBER SA	15/04/2019
BETA SECURITIES S.A.	11/04/2022
EUROBANK EQUITIES INVESTMENT FIRM SINGLE MEMBER SA	20/09/2017
GREENPOST TRADING EUROPE LTD	12/06/2023
MERIT SECURITIES S.A	25/02/2019
NATIONAL SECURITIES SINGLE MEMBER SA	02/01/1900
PIRAEUS SECURITIES S. A.	04/05/2015
IATIONAL BANK (CR)	Main Market
ALPHA FINANCE INVESTMENT SERVICES SINGLE MEMBER SA	09/01/2006
EUROBANK EQUITIES INVESTMENT FIRM SINGLE MEMBER SA	22/10/2006
GREENPOST TRADING EUROPE LTD	12/06/2023
HELLENIC AMERICAN SECURITIES S.A.	25/07/2014
LEON DEPOLAS SECURITIES S.A.	20/05/2015
MERIT SECURITIES S.A NATIONAL SECURITIES SINGLE MEMBER SA	03/09/2012 02/01/1900
PIRAEUS SECURITIES SINGLE MEMBER SA	08/09/2008
PAP (CR)	Main Market
ALPHA FINANCE INVESTMENT SERVICES SINGLE MEMBER SA	09/01/2006
BETA SECURITIES S.A.	11/04/2022
EUROBANK EQUITIES INVESTMENT FIRM SINGLE MEMBER SA	22/10/2006
GREENPOST TRADING EUROPE LTD	12/06/2023
HELLENIC AMERICAN SECURITIES S.A.	25/07/2014
MERIT SECURITIES S.A	20/03/2017
NATIONAL SECURITIES SINGLE MEMBER SA	02/01/1900
PIRAEUS SECURITIES S. A.	04/05/2015
TE (CR)	Main Market
ALPHA FINANCE INVESTMENT SERVICES SINGLE MEMBER SA	09/01/2006
BETA SECURITIES S.A.	11/04/2022
EUROBANK EQUITIES INVESTMENT FIRM SINGLE MEMBER SA GREENPOST TRADING EUROPE LTD	22/10/2006 12/06/2023
HELLENIC AMERICAN SECURITIES S.A.	12/06/2023 25/07/2014
LEON DEPOLAS SECURITIES S.A.	20/04/2015
MERIT SECURITIES S.A	20/03/2017
NATIONAL SECURITIES SINGLE MEMBER SA	02/01/1900
PIRAEUS SECURITIES S. A.	08/09/2008
.P.A. S.A. (CR)	Main Market
EUROBANK EQUITIES INVESTMENT FIRM SINGLE MEMBER SA	06/02/2019
APOUTSANIS (CR)	Main Market
ALPHA FINANCE INVESTMENT SERVICES SINGLE MEMBER SA	19/11/2018
BETA SECURITIES S.A.	25/11/2013

Securities	Stock Category
Market Maker	Start Market Making
ETROPOULOS PETROS (CR)	Main Market
EUROBANK EQUITIES INVESTMENT FIRM SINGLE MEMBER SA	01/04/2019
PANTELAKIS SECURITIES S.A.	16/03/2020
IRAEUS FINANCIAL HOLD (CR)	Main Market
ALPHA FINANCE INVESTMENT SERVICES SINGLE MEMBER SA	15/04/2019
EUROBANK EQUITIES INVESTMENT FIRM SINGLE MEMBER SA	22/10/2006
EUROXX SECURITIES S.A.	15/02/2016
GREENPOST TRADING EUROPE LTD	12/06/2023
HELLENIC AMERICAN SECURITIES S.A.	25/07/2014
LEON DEPOLAS SECURITIES S.A.	30/11/2018
MERIT SECURITIES S.A	16/09/2013
NATIONAL SECURITIES SINGLE MEMBER SA	02/01/1900
PIRAEUS SECURITIES S. A.	16/02/2009
PC (CR)	Main Market
ALPHA FINANCE INVESTMENT SERVICES SINGLE MEMBER SA	09/01/2006
BETA SECURITIES S.A.	01/02/2021
EUROBANK EQUITIES INVESTMENT FIRM SINGLE MEMBER SA	22/10/2006
GREENPOST TRADING EUROPE LTD	12/06/2023
HELLENIC AMERICAN SECURITIES S.A.	01/09/2014
MERIT SECURITIES S.A	06/11/2017
NATIONAL SECURITIES SINGLE MEMBER SA	02/01/1900
PIRAEUS SECURITIES S. A.	28/09/2009
REMIA (CR)	Main Market
BETA SECURITIES S.A.	01/06/2021
LEON DEPOLAS SECURITIES S.A.	05/12/2022
PANTELAKIS SECURITIES S.A.	23/12/2021
ROFILE SA (CR)	Main Market
OPTIMA BANK S.A.	03/04/2023
PANTELAKIS SECURITIES S.A.	01/07/2019
UALITY & RELIABILITY SA (CR)	Main Market
OPTIMA BANK S.A.	03/01/2023
UEST HOLDINGS (CR)	Main Market
BETA SECURITIES S.A.	26/03/2018
EUROBANK EQUITIES INVESTMENT FIRM SINGLE MEMBER SA	28/01/2019
EVOIL (CR)	Zo/U1/2019 Main Market
BETA SECURITIES S.A.	26/06/2023
IDMA STEEL (CR)	Main Market
OPTIMA BANK S.A.	25/05/2023 Main Market
PACE HELLAS SA (CR)	09/12/2022
MERIT SECURITIES S.A	
ECHNICAL OLYMPIC SA (CR)	Main Market
OPTIMA BANK S.A.	05/07/2023
ERNA ENERGY (CR)	Main Market
EUROBANK EQUITIES INVESTMENT FIRM SINGLE MEMBER SA	24/05/2021
PIRAEUS SECURITIES S. A.	09/12/2019
HRACE PLASTICS SA (CR)	Main Market
ALPHA FINANCE INVESTMENT SERVICES SINGLE MEMBER SA	26/03/2018
EUROBANK EQUITIES INVESTMENT FIRM SINGLE MEMBER SA	26/03/2018
TAN CEMENT (CB)	Main Market
BETA SECURITIES S.A.	01/02/2021
EUROBANK EQUITIES INVESTMENT FIRM SINGLE MEMBER SA	06/11/2019
PIRAEUS SECURITIES S. A.	18/01/2021
ZIRAKIAN PROFIL (CR)	Main Market
LEON DEPOLAS SECURITIES S.A.	19/07/2021
IOHALCO SA/NV (CB)	Main Market
ALPHA FINANCE INVESTMENT SERVICES SINGLE MEMBER SA	11/03/2008
EUROBANK EQUITIES INVESTMENT FIRM SINGLE MEMBER SA	04/03/2014

Daily Official List

Year: 144 Trading Day No: 185

Section 7: Index Futures

Thursday, 28 September, 2023

1	Under	lying A	sset									Derivatives Market					
Price max	Price n	min Closir	ng price change	Delivery Month	Open price	Price max	Price min	Last price	Closing price	Last Bid	Last Ask	Fixing price*	Life high	Life low	Trades	Volume	Open Interest
FTSE/Ath	hex La	ırge Ca)														(Trade Unit: 1 Index Point x 2€, Cash Settlement)
2,940.30	2,880.4	40 2,8	93.56 -1.27%	October 2023	2,926.00	2,929.50	2,873.00	2,894.00	2,894.00				3,239.25		273	989	2,141
				November 2023	2,929.00	2,929.00	2,868.00	2,874.75	2,874.75				3,094.00		34	477	472
				December 2023					2,943.75								
				March 2024					2,958.50								
				June 2024					2,974.50								
				September 2024					2,989.25								
FTSE/Ath	hex Ba	anks															(Trade Unit: 1 Index Point x 15€, Cash Settlement)
939.74	907.0	7 91	3.35 -2.00%	December 2023	954.00	958.00	915.00	915.00	915.00				1,024.75		8	70	1,433
				March 2024					940.75								
				June 2024					946.00								·
				September 2024					950.50								
MSCI GR	REECE	REBAS	SED														(Trade Unit: 1 Index Point x 2€, Cash Settlement)
4,681.47	4,570.9	99 4,5	92.22 -1.46%	October 2023					4,679.00				5,169.00				85
				November 2023					4,656.00				4,708.25				
				December 2023					4,829.25				5,012.25				20
				January 2024					4,631.25				4,683.25				
				February 2024					4,697.00								
				March 2024					4,704.25								
				June 2024					4,729.50								
				September 2024					4,753.00								

Derivatives notes

Fixing prices and final open positions can be retrieved from the following path http://www.helex.gr/el/web/guest/statistics-end-of-day-derivatives

					tives Market	Derivat									g Asset	Underlyi	
Open Interest	Volume	Trades	_ife low	Life high L	Fixing price*	Last Ask	Last Bid	ing price	st price Clos	rice min Las	rice max P	Open price P	Delivery Month	change	Closing price	Price min	Price ma
(Contract Size: 100 Securities, Physical Deli														A. (CR)	DING S.A	IPTO) HO	ADMIE
18,214	1,098	80		2.42				2.10	2.10	2.09	2.18	2.14	December 2023	0.71%	2.125	2.1	2.17
								2.13					March 2024				
								2.14					June 2024				
	 -	-	-					2.15					September 2024				
(Contract Size: 100 Securities, Physical Deli															S (CR)	N AIRLINE	AEGEA
5,463	957	262		13.64				10.17	10.17	10.01	10.61	10.61	December 2023	-3.77%	10.2	10	10.7
								10.70					March 2024				
								10.76					June 2024				
	 							10.81					September 2024				
(Contract Size: 100 Securities, Physical Deli														CR)	HOLD (C	SERVICES	ALPHA
159,679	27,534	594		1.65				1.25	1.25	1.24	1.31	1.30	December 2023	-2.80%	1.25	1.235	1.3
								1.30					March 2024				
								1.31					June 2024				
	 							1.31					September 2024				
(Contract Size: 100 Securities, Physical Deli															(CR)	ELLAS SA	AUTOH
96				14.22				13.17					December 2023	-1.06%	13.1	12.84	13.3
								13.37					March 2024				
								13.44					June 2024				
	 							13.50					September 2024				
(Contract Size: 100 Securities, Physical Deli																.A. (CR)	AVAX S
1,204	5	5		1.49				1.30	1.30	1.30	1.30	1.30	December 2023	0.77%	1.3	1.274	1.354
								1.30					March 2024				
								1.31					June 2024				
	 							1.32					September 2024				
(Contract Size: 100 Securities, Physical Deli																AG (CR)	CC HB(
538	48	12		27.19				25.90	25.90	25.59	25.90	25.65	December 2023	-1.49%	25.72	25.6	25.98
								26.36					March 2024				
								26.50					June 2024				
	 							26.63					September 2024				
(Contract Size: 100 Securities, Physical Deli															IGS (CB)	GY HOLDI	CENER
5,150	84	20		7.22				6.58	6.58	6.57	6.69	6.69	December 2023	-2.10%	6.54	6.52	6.69
								6.74					March 2024				
								6.78					June 2024				
<u>-</u>								6.81					September 2024				

Derivatives notes

Fixing prices and final open positions can be retrieved from the following path http://www.helex.gr/el/web/guest/statistics-end-of-day-derivatives

Hellenic Exchanges – Athens Stock Exchange S.A. Market Analysis & Communication Unit

Section 7, 1/5

						ives Market	Derivat									Asset	Jnderlyin g	ľ
Open Interest	olume	Vol	Trades	Life low	Life high	Fixing price*	Last Ask	Last Bid	ing price	st price Clos	rice min Las	rice max Pi	Open price P	Delivery Month	change	sing price	Price min CI	Price max
(Contract Size: 100 Securities, Physical De																	R (CR)	ELLAKTO
480	29		4		2.31				2.09	2.09	2.08	2.11	2.11	December 2023	-3.68%	2.095	2.08	2.2
									2.20					March 2024				
									2.21					June 2024				
									2.22					September 2024				
(Contract Size: 100 Securities, Physical De)	ALCOR (CF	ELVALH <i>F</i>
1,962	309		50		2.09				1.75	1.75	1.73	1.76	1.76	December 2023	-1.13%	1.756	1.744	1.78
									1.79					March 2024				
									1.80					June 2024				
									1.81					September 2024				
(Contract Size: 100 Securities, Physical De															R)	IGS (CF	NK HOLDI	EUROBA
33,722	3,678	3	127		1.60				1.47	1.47	1.44	1.49	1.47	December 2023	-0.72%	1.456	1.4315	1.482
									1.48					March 2024				
									1.49					June 2024				
									1.50					September 2024				
(Contract Size: 100 Securities, Physical De																	.A. (CR)	EYDAP S
2,258	34		15		6.52				5.69	5.69	5.61	5.82	5.82	December 2023	-1.90%	5.68	5.52	5.82
									5.84					March 2024				
									5.88					June 2024				
									5.91					September 2024				
(Contract Size: 100 Securities, Physical De																	(CR)	FOURLIS
512	19		8		4.65				4.35	4.35	4.30	4.41	4.36	December 2023	-1.60%	4.3	4.3	4.49
									4.41					March 2024				
									4.44					June 2024				
									4.46					September 2024				
(Contract Size: 100 Securities, Physical De																	NA (CR)	GEK TER
6,162	40		9		13.71				13.16	13.16	13.15	13.28	13.18	December 2023	0.00%	13.18	12.94	13.28
									13.30					March 2024				
									13.38					June 2024				
									13.44					September 2024				
(Contract Size: 100 Securities, Physical De															.S.E. (CR)	GES-A.	C EXCHAN	HELLENI [,]
7,010	103		26		5.13				4.67	4.67	4.67	4.75	4.74	December 2023	-0.96%	4.655	4.615	4.79
									4.74					March 2024				
									4.77					June 2024				
									4.79					September 2024				

Derivatives notes

Fixing prices and final open positions can be retrieved from the following path http://www.helex.gr/el/web/guest/statistics-end-of-day-derivatives

Hellenic Exchanges – Athens Stock Exchange S.A. Market Analysis & Communication Unit

Section 7, 2/5

Underlying Asset Derivatives Market Life high Life low Price max Price min Closing price change **Delivery Month** Open price Price max Price min Last price Closing price Last Bid Last Ask Fixing price* Trades Volume Open Interest (Contract Size: 100 Securities, Physical Delivery) HELLENIQ ENERGY (CR) 7.51 7.34 7.43 -0.27% December 2023 7.42 7.42 7.35 7.35 7.35 7.93 31 1,492 March 2024 7.52 June 2024 7.56 September 2024 7.60 (Contract Size: 100 Securities, Physical Delivery) INTRACOM HOLDINGS (CR) 1.994 2.34 2.03 1.982 December 2023 2.01 2.01 1.99 2.00 2.00 15 63 4,643 March 2024 2.02 June 2024 2.03 September 2024 2.04 INTRAKAT (CR) (Contract Size: 100 Securities, Physical Delivery) 3.075 2.975 0.00% December 2023 2.99 3.05 2.97 2.97 2.97 3.14 67 300 5,580 3.03 March 2024 3.04 June 2024 September 2024 3.06 (Contract Size: 100 Securities, Physical Delivery) JUMBO SA (CR) 47 24.9 25 18 -1.64% December 2023 23.98 24.10 23.76 23.76 23.76 28.13 471 March 2024 25.84 June 2024 25.98 26.11 September 2024 LAMDA DEVELOPMENT SA (CR) (Contract Size: 100 Securities, Physical Delivery) 5.94 5.95 5.95 1.71% December 2023 5.89 5.94 5.82 5.94 6.77 18 5,208 March 2024 5.91 5.94 June 2024 ------

4.70

24.04

113

13

5.97

3.84

3.99

4.01 4.03

23.55

24.21

24.34

24.46

Derivatives notes

MOTOR OIL (CR)

MIG (CR)

3.9

23.56

3.96

23.76

0.25%

-0.92%

Fixing prices and final open positions can be retrieved from the following path http://www.helex.gr/el/web/quest/statistics-end-of-day-derivatives

23.96

23.96

23.50

23.55

Hellenic Exchanges – Athens Stock Exchange S.A. Market Analysis & Communication Unit

September 2024

December 2023

September 2024

December 2023

September 2024

March 2024

June 2024

March 2024

June 2024

Section 7, 3/5

(Contract Size: 100 Securities, Physical Delivery)

(Contract Size: 100 Securities, Physical Delivery)

57

1,229

						tives Market	Derivat									g Asset	Jnderlyin	
Open Interest	ume	Vo	Trades	ife low	Life high Li	Fixing price*	Last Ask	Last Bid	ing price	st price Clos	Price min Las	rice max F	Open price P	Delivery Month	change	losing price	Price min (Price max
(Contract Size: 100 Securities, Physical Deliv																	OS (CR)	MYTILINE
3,462	720		163		38.12				34.10	34.10	33.65	35.01	35.01	December 2023	-1.62%	34	33.4	34.76
									34.89					March 2024				
									35.07					June 2024				
***									35.25					September 2024				
(Contract Size: 100 Securities, Physical Deliv																CR)	L BANK (NATION/
17,655	,953		173		6.43				5.40	5.40	5.34	5.56	5.44	December 2023	-2.59%	5.33	5.316	5.55
									5.52					March 2024				
<u></u>									5.55					June 2024				
									5.58					September 2024				
(Contract Size: 100 Securities, Physical Deliv																	₹)	OPAP (C
2,596	170		31		16.20				14.68	14.68	14.68	14.87	14.87	December 2023	-1.83%	15.51	15.51	15.92
									15.95					March 2024				
									16.04					June 2024				
									16.12					September 2024				
(Contract Size: 100 Securities, Physical Deliv																		OTE (CR)
7,353	52		16		14.02				13.74	13.74	13.55	13.74	13.60	December 2023	0.37%	13.58	13.46	13.69
									13.66					March 2024				
									13.73					June 2024				
									13.80					September 2024				
(Contract Size: 100 Securities, Physical Deliv																	A. (CR)	P.P.A. S.
214	2		1		22.35				22.35	22.35	22.35	22.35	22.35	December 2023	0.69%	21.75	21.4	22.3
									21.80					March 2024				
-									21.92					June 2024				
									22.03					September 2024				
(Contract Size: 100 Securities, Physical Deliv															CR)	AL HOLE	FINANCI	PIRAEUS
58,414	,546		340		3.36				2.78	2.78	2.73	2.86	2.85	December 2023	-2.40%	2.77	2.712	2.852
									2.86					March 2024				
-									2.88					June 2024				
									2.89					September 2024				
(Contract Size: 100 Securities, Physical Deliv																		PPC (CR)
21,026	929		144		10.69				9.53	9.53	9.42	9.75	9.51	December 2023	0.00%	9.5	9.35	9.67
									9.59					March 2024				
									9.64					June 2024				
									9.69					September 2024				

Derivatives notes

Fixing prices and final open positions can be retrieved from the following path http://www.helex.gr/el/web/guest/statistics-end-of-day-derivatives

Hellenic Exchanges – Athens Stock Exchange S.A. Market Analysis & Communication Unit

Section 7, 4/5

Section 7: Stock Futures Thursday, 28 September, 2023

U	Inderlyir	ng Asset									Deriva	tives Market					
Price max I	Price min	Closing pric	e change	Delivery Month	Open price P	rice max I	Price min La	st price Clos	sing price	Last Bid	Last Ask	Fixing price*	Life high	Life low	Trades	Volume	Open Interest
QUEST HC	OLDING:	S (CR)															(Contract Size: 100 Securities, Physical Delivery
5.68	5.51	5.6	-1.41%	December 2023	5.64	5.64	5.51	5.51	5.51				6.25		14	43	94
				March 2024					5.73								
				June 2024					5.76								
				September 2024					5.79								
TERNA EN	IERGY ((CR)															(Contract Size: 100 Securities, Physical Delivery
14.68	14.18	14.5	0.35%	December 2023	14.60	14.75	14.30	14.60	14.60				17.23		148	511	15,519
				March 2024					14.59								
				June 2024					14.67								
				September 2024					14.74								
TITAN CEN	MENT (C	CB)															(Contract Size: 100 Securities, Physical Delivery
17.2	16.6	17.04	3.02%	December 2023	16.63	17.13	16.63	17.13	17.13				18.01		3	3	637
				March 2024					16.70								
				June 2024					16.79								
				September 2024					16.87								
VIOHALCO	SA/NV	/ (CB)															(Contract Size: 100 Securities, Physical Delivery
5.29	5.16	5.25	0.00%	December 2023	5.25	5.36	5.16	5.30	5.30				6.66		29	77	4,918
				March 2024					5.30								
				June 2024					5.33								
				September 2024					5.35								

Derivatives notes

Fixing prices and final open positions can be retrieved from the following path http://www.helex.gr/el/web/guest/statistics-end-of-day-derivatives

Year: 144 Trading Day No: 185

Thursday, 28 September, 2023

FTSE/Athex Large Cap

(Trade Unit: 1 Index Point x 2€ - Excercise Style: European, Cash Settlement)

_			
	Call	Options	Put Options

				Octobe	er 2023						Novembe				Other Months				Octobe							Novembe	er 2023			Other Months	
Excerise Price	Open price	Price max	Price min	Last price	Closing price	Volume	Open Interest	Open price	Price max	Price min	Last price	Closing price	Volume Op	en Interest	Volume Open Interest	Open price	Price max	Price min	Last price	Closing price	Volume	Open Interest	Open price	Price max	Price min	Last price	Closing price	Volume	Open Interest	Volume Open Interest	Excerise Price
1,975	-	-	-	-		-	-	-	-	-	-	-	-	-		-	-	-	-	-	-	-	-	-	-	-		-		-	1,975
2,000		-			-	-	-	-	-			-				-			-	-			-						-		2,000
2,050	-	-	-	-		-	-	-	-	-	-	-	-	-		-	-	-	-	-	-		-	-	-	-		-			2,050
2,100	-	-	-	-	-	-	-	-	-	-	-	-	-	-		-	-	-	-	-	-		-	-	-	-		-	-		2,100
2,150	-	-	-	-	-	-	-	-	-	-	-	-	-	-		-	-	-	-	-	-		-	-	-	-	-	-	-		2,150
2,200	-	-	-	-		-	-	-	-	-		-	-	-		-	-	-	-	-		-	-	-	-	-		-	-		2,200
2,250	-	-	-	-	-	-	-	-	-	-	-	-	-	-		-	-	-	-	-	-	-	-	-	-	-	-	-	-		2,250
2,300	-	-	-	-	-	-	-	-	-		-	-	-			-	-	-	-	-		-	-	-		-			-		2,300
2,350	-	-	-	-	-	-	-	-	-	-	-	-	-			-	-	-	-	-	-	-	-	-	-	-	-	-	-		2,350
2,400	-	-	-	-	-	-	-	-	-	-	-	-		-		-	-	-	-	-	-		-	-	-	-		-	-		2,400
2,450	-	-	-	-	-	-	-	-	-	-	-	-	-	-		-	-	-	-	-	-	•	-	-	-	-		-	-		2,450
2,500	-	-	-	-	•	-	-	-	-	•	-	-	-	•		-	-	•	-	-	•	-	-	-	•	•	•	•	-		2,500
2,550	•	-	-	-	-	-	-	-	-	-	-	-				-		•	-	-	•	•	-	-	-	-		-	-		2,550
2,600	-	-	•	-	-	•	-	-	-	-		-	-	-		-		-	-	-	-	•	-	•	-	-	•	-	-		2,600
2,650	0.00	0.00	0.00	-	276.00	•	-	0.00	0.00	0.00	•	280.00	•			0.00	0.00	0.00	-	2.30	-	•	0.00	0.00	0.00	-	13.25	-	-		2,650
2,700	0.00	0.00	0.00	-	229.00	•	-	0.00	0.00	0.00		238.00	-	-		0.00	0.00	0.00	-	5.20	-	•	0.00	0.00	0.00	-	21.00	-	-		2,700
2,750	0.00	0.00	0.00	-	185.00	-	-	0.00	0.00	0.00		198.00	•			0.00	0.00	0.00	-	10.50	•		0.00	0.00	0.00	•	31.50	•	-		2,750
2,800	0.00	0.00	0.00	-	144.00	•	-	0.00	0.00	0.00	•	163.00	-	•		0.00	0.00	0.00	•	19.75	•	50	0.00	0.00	0.00	-	45.75	-	•		2,800
2,850	0.00	0.00	0.00	-	108.00	•	-	0.00	0.00	0.00	-	131.00	•	-		0.00	0.00	0.00	-	33.50		-	0.00	0.00	0.00	-	64.00	-	-		2,850
2,900	0.00	0.00	0.00	-	77.50	4	83	0.00	0.00	0.00		103.00	-	20		70.00	0.00	70.00	70.00	70.00	1	12	0.00	0.00	0.00	•	86.00	-	-		2,900
2,950		39.25	39.25		39.25	•	4 20		67.50	65.00	67.50	67.50	3	22		0.00	39.25	0.00	125.00	78.50 135.00	-	21	0.00	0.00	0.00		112.00	-	40 40		2,950
3,000 3,050	0.00	26.25	20.00	20.00	20.00	25	100	0.00	0.00	0.00 36.00	36.00	60.50 36.00	10	22 25		0.00	26.25	0.00		147.00	3	11 38	0.00	0.00	0.00		143.00 177.00		20		3,000 3,050
3,100	0.00	0.00	0.00	-	12.75	-	100	0.00	0.00	0.00	-	32.25	10	17		0.00	0.00	0.00		188.00	-	61	0.00	0.00	0.00		215.00		21		3,100
3,150	0.00	0.00	0.00		7.10		120	0.00	0.00	0.00		23.00		3		0.00	0.00	0.00		232.00		101	0.00	0.00	0.00		255.00		40		3,150
3,200	0.00	0.00	0.00		3.70	-	67	0.00	0.00	0.00		16.00				0.00	0.00	0.00		279.00		40	0.00	0.00	0.00		298.00		-		3,200
3,250	0.00	0.00	0.00		1.90		21	0.00	0.00	0.00		10.75				0.00	0.00	0.00	_	327.00		220	0.00	0.00	0.00		343.00				3,250
3,300	0.00	0.00	0.00		0.90		20	0.00	0.00	0.00		7.20				0.00	0.00	0.00		376.00		40	0.00	0.00	0.00		389.00				3,300
3,350	0.00	0.00	0.00		0.41		-	0.00	0.00	0.00		4.70				0.00	0.00	0.00		425.00		-	0.00	0.00	0.00		436.00				3,350
3,400	0.00	0.00	0.00		0.18			0.00	0.00	0.00		3.00	-			0.00	0.00	0.00		475.00		-	0.00	0.00	0.00		484.00		-		3,400
3,450	0.00	0.00	0.00		0.07	-	-	0.00	0.00	0.00		1.90				0.00	0.00	0.00		525.00			0.00	0.00	0.00		533.00				3,450
3,500	0.00	0.00	0.00		0.03	-	-	-	-	-	-	-		-				0.00		575.00	-		-	-	-						3,500
	Totals:					29	535						13	109	0 0						4	594						0	161	0 0	
	Number o	f Trades:					5						7		0							4							0	0	=

Year: 144 Trading Day No: 185 Thursday, 28 September, 2023

(Contract Size: 100 Securities, Excercise Style: American, Physical Delivery)

Put Options

ALPHA SERVICES HOLD (CR)

Call Options

				ber 2023						lovember 2023			Other Months				October 2	023						lovember 2023			Other Months	
Excerise Price	Open price	Price max	Price min Last pri	ice Closing price	Volume	Open Interest	Open price	Price max	Price min L	ast price Closing price	Volume	Open Interest	Volume Open Interest	Open price	Price ma:	Price min	Last price Clo	sing price V	/olume	Open Interest	Open price	Price max Pr	ice min La	ast price Closing price	Volume	Open Interest	Volume Open Interest	Excerise Price
0.750	-					-					-	-	=======================================						-	-	-				-	-		0.008
0.800					-						-														-	-		0.008
0.850					-						-														-			0.009
0.900	0.000	0.000	0.000	0.391	-		0.000	0.000	0.000	0.393	-			0.000	0.000	0.000		0.001			0.000	0.000	.000	0.001	-	-		0.009
0.950	0.000	0.000	0.000	0.341	-	-	0.000	0.000	0.000	0.343	-			0.000	0.000	0.000		0.002			0.000	0.000	.000	0.001		-		0.010
1.000	0.000	0.000	0.000	0.292	-		0.000	0.000	0.000	0.295	-			0.000	0.000	0.000		0.001			0.000	0.000	.000	0.002	-	-		0.010
1.100	0.000	0.000	0.000	0.197	-		0.000	0.000	0.000	0.203	-			0.000	0.000	0.000		0.005			0.000	0.000	.000	0.010	-			0.011
1.200	0.000	0.000	0.000	0.115	-	-	0.000	0.000	0.000	0.125	-	-		0.000	0.000	0.000		0.023	-	-	0.000	0.000	.000	0.032	-	-		0.012
1.300	0.000	0.000	0.000	0.056	-	-	0.000	0.000	0.000	0.068	-			0.000	0.000	0.000		0.065			0.000	0.000	.000	0.075		-		0.013
1.400	0.000	0.000	0.000	0.023	-	-	0.000	0.000	0.000	0.032	-	-		0.000	0.000	0.000		0.131		-	0.000	0.000	.000	0.139	-	-		0.014
1.500	0.000	0.000	0.000	0.008	-	-	0.000	0.000	0.000	0.014	-			0.000	0.000	0.000		0.216			0.000	0.000	.000	0.221		-		0.015
1.600	0.000	0.000	0.000	0.002	-	-	0.000	0.000	0.000	0.005	-	-		0.000	0.000	0.000		0.311	-	-	0.000	0.000	.000	0.313	-	-		0.016
1.700	0.000	0.000	0.000	0.001	-	-	0.000	0.000	0.000	0.002	-			0.000	0.000	0.000		0.410			0.000	0.000	.000	0.410		-		0.017
1.800	0.000	0.000	0.000	0.001	-	-	0.000	0.000	0.000	0.001	-	-		0.000	0.000	0.000		0.510		-	0.000	0.000	.000	0.510	-	-		0.018
1.900	0.000	0.000	0.000	0.001	-	-	0.000	0.000	0.000	0.001	-			0.000	0.000	0.000		0.610			0.000	0.000	.000	0.610		-		0.019
2.000	0.000	0.000	0.000	0.001	-	-	0.000	0.000	0.000	0.002	-	-		0.000	0.000	0.000		0.710		-	0.000	0.000	.000	0.710	-	-		0.020
2.200	0.000	0.000	0.000	0.003	-	-	0.000	0.000	0.000	0.001	-	-		0.000	0.000	0.000		0.910			0.000	0.000	.000	0.910	-	-		0.022
2.400	0.000	0.000	0.000	0.001	-	-					-	-		0.000	0.000	0.000		1.11		-					-	-		0.024
	Totals:				0	0					0	0	0 0						0	0					0	0	0 0	_
	Number	of Trades:				0						0	0							0.00						0	0	

(Contract Size: 100 Securities, Excercise Style: American, Physical Delivery)

NATIONAL BANK (CR)		
	Call Options	Put Options

		ctober 2023					November 2023	-		Other Months				October 2023				N	ovember 2023			Other Months	
Excerise Price	Open Price max Price min Last price	price Closing price	Volume (Open Interest	Open Price	e max Price min	Last price Closing price	Volume	Open Interest	Volume Open Interest	Open price	Price ma:	Price min Las	st price Closing price	Volume	Open Interest	Open price	Price max Price min La	ast price Closing price	Volume	Open Interest	Volume Open Intere	est Excerise Price
2.600			-	-				-							-	-					-		0.026
2.800			-	-				-	-						-	-				-	-		0.028
3.000			-	-				-	-						-	-				-	-		0.030
3.200			-	-				-	-						-	-				-	-		0.032
3.400			-	-				-	-						-	-				-	-		0.034
3.600	0.000 0.000 0.000	1.87	-	-	0.000 0.0	0.000 0.000	1.88	-	-		0.000	0.000	0.000	0.001		-	0.000	0.000 0.000	0.001		-		0.036
3.800	0.000 0.000 0.000	1.67	-	-	0.000 0.0	0.000	1.68	-	-		0.000	0.000	0.000	0.001	-	-	0.000	0.000 0.000	0.002	-	-		0.038
4.000	0.000 0.000 0.000	1.48	-	-	0.000 0.0	0.000 0.000	1.49	-			0.000	0.000	0.000	0.001	-	-	0.000	0.000 0.000	0.005	-	-		0.040
4.400	0.000 0.000 0.000	1.08	-	-	0.000 0.0	0.000 0.000	1.11	-	-		0.000	0.000	0.000	0.002	-	-	0.000	0.000 0.000	0.023	-	-		0.044
4.800	0.000 0.000 0.000	0.696	-	-	0.000 0.0	0.000 0.000	0.763	-			0.000	0.000	0.000	0.020	-	-	0.000	0.000 0.000	0.079	-	-		0.048
5.200	0.000 0.000 0.000	0.373	-	-	0.000 0.0	0.000 0.000	0.484	-	-		0.000	0.000	0.000	0.097	-	-	0.000	0.000 0.000	0.200	-	-		0.052
5.600	0.000 0.000 0.000	0.158	-	-	0.000 0.0	0.000 0.000	0.281	-	•		0.000	0.000	0.000	0.281	-	-	0.000	0.000 0.000	0.396	-	-		0.056
6.000	0.000 0.000 0.000	0.052	-	-	0.000 0.0	0.000 0.000	0.147	-	-		0.000	0.000	0.000	0.576	-	-	0.000	0.000 0.000	0.663	-	-		0.060
6.400	0.000 0.000 0.000	0.013	-	-	0.000 0.0	0.000 0.000	0.072	-			0.000	0.000	0.000	0.938	-	-	0.000	0.000 0.000	0.989	-	-		0.064
6.800	0.000 0.000 0.000	0.002	-	-	0.000 0.0	0.000 0.000	0.032	-	-		0.000	0.000	0.000	1.33	-	-	0.000	0.000 0.000	1.35	-	-		0.068
7.200	0.000 0.000 0.000	0.001	-	-	0.000 0.0	0.000 0.000	0.014	-	-		0.000	0.000	0.000	1.73	-	-	0.000	0.000 0.000	1.73	-	-		0.072
7.600	0.000 0.000 0.000	0.003	-	-	0.000 0.0	0.000	0.005	-	-		0.000	0.000	0.000	2.13	-	-	0.000	0.000 0.000	2.13	-	-		0.076
8.000	0.000 0.000 0.000	0.001	-	-	0.000 0.0	0.000 0.000	0.002	-	-		0.000	0.000	0.000	2.53		-	0.000	0.000 0.000	2.53		-		0.080
8.400	0.000 0.000 0.000	0.001	-	-	0.000 0.0	0.000	0.001	-	-		0.000	0.000	0.000	2.93	-	-	0.000	0.000 0.000	2.93	-	-		0.084
	Totals:		0	0				0	0	0 0					0	0				0	0	0 0	_
	Number of Trades:			0					0	0						0.00					0	0	

Year: 144 Trading Day No: 185 Thursday, 28 September, 2023

(Contract Size: 100 Securities, Excercise Style: American, Physical Delivery)

Put Options

OPAP (CR)		
	Call Options	

			Octo	ober 2023					No	vember 2023			Other Months				October 2023				No	vember 2023			Other Months	
Excerise Price	Open price	Price max	Price min Last pr	rice Closing pri	Ce Volume	Open Interest	Open price	Price max	Price min Las	st price Closing price	e Volume	Open Interest	Volume Open Interest	Open price	Price max	x Price min	Last price Closing price	Volume	Open Interest	Open price	Price max Price min Las	t price Closing price	Volume	Open Interest	Volume Open Interest	Excerise Price
9.200					-	-					-	-						-	-				-			0.092
9.600					-							-							-				-	-		0.096
10.000	0.000	0.000	0.000	5.81	-		0.000	0.000	0.000	5.83	-			0.000	0.000	0.000	0.001	-	-	0.000	0.000 0.000	0.001	-	-		0.100
11.000	0.000	0.000	0.000	4.81	-		0.000	0.000	0.000	4.83		-		0.000	0.000	0.000	0.001		-	0.000	0.000 0.000	0.001	-	-		0.110
12.000	0.000	0.000	0.000	3.82	-		0.000	0.000	0.000	3.84	-			0.000	0.000	0.000	0.003	-	-	0.000	0.000 0.000	0.003	-	-		0.120
13.000	0.000	0.000	0.000	2.82			0.000	0.000	0.000	2.86	-	-		0.000	0.000	0.000	0.001	-	-	0.000	0.000 0.000	0.024	-	-		0.130
14.000	0.000	0.000	0.000	1.82	-		0.000	0.000	0.000	1.95				0.000	0.000	0.000	0.005			0.000	0.000 0.000	0.112	-	-		0.140
15.000	0.000	0.000	0.000	0.906	-	10	0.000	0.000	0.000	1.19		-		0.000	0.000	0.000	0.087		-	0.000	0.000 0.000	0.347	-	-		0.150
16.000	0.000	0.000	0.000	0.286	-	65	0.000	0.000	0.000	0.635	-			0.000	0.000	0.000	0.468	-	50	0.000	0.000 0.000	0.793	-	-		0.160
17.000	0.000	0.000	0.000	0.050	-	6	0.000	0.000	0.000	0.294		-		0.000	0.000	0.000	1.24		-	0.000	0.000 0.000	1.45	-	-		0.170
18.000	0.000	0.000	0.000	0.004	-		0.000	0.000	0.000	0.117	-			0.000	0.000	0.000	2.20	-	-	0.000	0.000 0.000	2.28	-	-		0.180
19.000	0.000	0.000	0.000	0.001	-		0.000	0.000	0.000	0.041		-		0.000	0.000	0.000	3.20		-	0.000	0.000 0.000	3.21	-	-		0.190
20.000	0.000	0.000	0.000	0.001	-		0.000	0.000	0.000	0.013	-	-		0.000	0.000	0.000	4.20	-	-	0.000	0.000 0.000	4.20	-	-		0.200
22.000	0.000	0.000	0.000	0.001		-	0.000	0.000	0.000	0.001		-		0.000	0.000	0.000	6.20		-	0.000	0.000 0.000	6.20		-		0.220
24.000	0.000	0.000	0.000	0.001	-		0.000	0.000	0.000	0.001	-	-		0.000	0.000	0.000	8.20	-	-	0.000	0.000 0.000	8.20	-	-		0.240
	Totals:				0	81					0	0	0 0					0	50				0	10	0 0	_
	Number	of Trades:				0						0	0						0.00					0	0	_

Year: 144 Trading Day No: 185 Thursday, 28 September, 2023

(Contract Size: 100 Securities, Excercise Style: American, Physical Delivery)

OTE (CR)

	Call Options										Put Options																		
	October 2023								Other Months	October 2023					November 2023					Other Months									
Excerise Price	Open price	Price ma	x Price m	nin Last price	Closing price	Volume	Open Interes	ot Open price	Price ma	Price min L	ast price Closing price	Volume	Open Interest	Volume Open Interest	Open price	Price ma	Price min La	ast price Closing price	Volume	Open Interest	Open price	Price ma:	Price min Last	price Closing pric	Volume	Open Interest	Volume Ope	n Interest	Excerise Price
9.200	0.000	0.000	0.000	0	4.34	-		0.000	0.000	0.000	4.36	-	-		0.000	0.000	0.000	0.001	-	-	0.000	0.000	0.000	0.001	-	-	-		0.092
9.600	0.000	0.000	0.000	0	3.94	-	-	0.000	0.000	0.000	3.96	-	-		0.000	0.000	0.000	0.001	-	-	0.000	0.000	0.000	0.001	-	-			0.096
10.000	0.000	0.000	0.000	0	3.54	-	-	0.000	0.000	0.000	3.56	-	-		0.000	0.000	0.000	0.001	-	-	0.000	0.000	0.000	0.001	-	-			0.100
11.000	0.000	0.000	0.000	0	2.54		-	0.000	0.000	0.000	2.57		-		0.000	0.000	0.000	0.001		-	0.000	0.000	0.000	0.004		-			0.110
12.000	0.000	0.000	0.000	0	1.56	-	-	0.000	0.000	0.000	1.62	-	-		0.000	0.000	0.000	0.015		-	0.000	0.000	0.000	0.052	-	-			0.120
13.000	0.000	0.000	0.000	0	0.708	-	5	0.000	0.000	0.000	0.828		-		0.000	0.000	0.000	0.162	-	-	0.000	0.000	0.000	0.262		-			0.13
14.000	0.000	0.000	0.000	0	0.205	-	-	0.000	0.000	0.000	0.324	-	5		0.000	0.000	0.000	0.659		-	0.000	0.000	0.000	0.759	-	-			0.14
15.000	0.000	0.000	0.000	0	0.034	-	55	0.000	0.000	0.000	0.093		-		0.000	0.000	0.000	1.49	-	-	0.000	0.000	0.000	1.53		-			0.15
16.000	0.000	0.000	0.000	0	0.003	-	-	0.000	0.000	0.000	0.021	-	-		0.000	0.000	0.000	2.47		-	0.000	0.000	0.000	2.47	-	-			0.16
17.000	0.000	0.000	0.000	0	0.001	-	-	0.000	0.000	0.000	0.003		-		0.000	0.000	0.000	3.47	-	-	0.000	0.000	0.000	3.47	-	-			0.17
18.000	0.000	0.000	0.000	D	0.001	-	-	0.000	0.000	0.000	0.001	-	-		0.000	0.000	0.000	4.47	-	-	0.000	0.000	0.000	4.47	-	-			0.18
19.000	0.000	0.000	0.000	D	0.001	-	-	0.000	0.000	0.000	0.001	-	-		0.000	0.000	0.000	5.47	-	-	0.000	0.000	0.000	5.47	-	-			0.19
20.000						-	-					-	-						-	-					-	-			0.20
22.000						-	-						-						-	-						-			0.220
	Totals:					0	60					0	5	0 5					0	0					0	0	0	0	
	Number	of Trades:	:				0						0	0						0.00						0	0		

Year: 144 Trading Day No: 185 Section 7: Stock Options

Thursday, 28 September, 2023

(Contract Size: 100 Securities, Excercise Style: American, Physical Delivery)

0

0

PIRAEUS FINANCIAL HOLD (CR)

Call Options Put Options October 2023 November 2023 Other Months October 2023 November 2023 Other Months Open Price max Price min Last price Closing price Volume Open Price max Price min Last price Closing price Volume Open Price max Price min Last price Closing price Volume Price max Price min Last price Closing price Volume Open Interest Excerise Excerise Open Interest Open Interest Open Interest Open Interest Open Open Interest Volume Price price Price 0.010 0.950 1.000 0.010 1.100 0.011 1.200 0.012 1.300 0.013 1.400 0.014 1.500 0.015 1.600 0.016 1.700 0.017 0.000 0.000 0.000 1.04 0.000 0.000 0.000 1.05 0.000 0.000 0.000 0.001 0.000 0.000 0.000 0.001 0.018 1.800 1.900 0.000 0.000 0.000 0.942 0.000 0.000 0.000 0.946 0.000 0.000 0.000 0.001 0.000 0.000 0.000 0.001 0.019 2.000 0.000 0.000 0.000 0.843 0.000 0.000 0.000 0.847 0.000 0.000 0.000 0.001 0.000 0.000 0.000 0.001 0.020 2.200 0.000 0.000 0.000 0.643 0.000 0.000 0.652 0.000 0.000 0.000 0.001 0.000 0.000 0.000 0.006 0.022 2.400 0.000 0.000 0.000 0.446 0.000 0.000 0.000 0.470 0.000 0.000 0.000 0.003 0.000 0.000 0.000 0.023 0.024 2.600 0.000 0.000 0.000 0.265 0.000 0.000 0.000 0.313 2 0.000 0.000 0.000 0.022 0.000 0.000 0.000 0.066 0.026 0.000 0.127 0.000 0.000 0.000 0.000 0.084 0.000 0.000 0.000 0.145 0.028 2.800 0.000 0.000 0.000 0.192 0.000 0.000 0.000 0.000 0.046 0.000 0.000 0.000 0.108 0.000 0.000 0.000 0.203 0.000 0.000 0.000 0.260 0.030 3.000 0.000 0.000 0.000 0.013 0.000 0.000 0.000 0.055 0.000 0.000 0.000 0.370 0.000 0.000 0.000 0.032 3.200 0.408 3.400 0.000 0.000 0.000 0.003 0.000 0.000 0.000 0.000 0.000 0.000 0.561 0.000 0.000 0.000 0.580 0.034 0.001 0.012 0.000 0.000 0.760 0.766 0.036 3.600 0.000 0.000 0.000 0.000 0.000 0.000 0.000 0.000 0.000 0.000 3 800 0.000 0.000 0.000 0.002 0.000 0.000 0.000 0.005 0.000 0.000 0.000 0.960 0.000 0.000 0.000 0.961 0.038 4.000 0.000 0.000 0.000 0.001 0.000 0.000 0.000 0.002 0.000 0.000 0.000 1.16 0.000 0.000 0.000 1.16 0.040 4.400 0.000 0.000 0.000 0.001 0.000 0.000 0.000 0.001 0.000 0.000 0.000 1.56 0.000 0.000 0.000 1.56 0.044 4.800 0.000 0.000 0.000 0.004 0.000 0.000 0.000 0.001 0.000 0.000 0.000 1.96 0.000 0.000 0.000 1.96 0.048 0.000 0.052 5.200 0.000 0.000 0.000 0.001 0.000 0.000 2.36

Ω

0

0

0.00

n

Totals:

Number of Trades

(Contract Size: 100 Securities, Excercise Style: American, Physical Delivery)

PPC (CR)		
	Call Options	Put Options

	October 2023									Other Months October 2023							Noven	nber 2023			Other Months						
Excerise Price	Open price	Price max	Price min Last	t price Closing pric	e Volume	Open Interest	Open price	Price max	Price min La	ast price Closing price	Volume	Open Interest	Volume Open Interest	Open price	Price max	Price min Last	price Closing price	Volume O	pen Interest	Open F price	rice max Pr	ce min Last prid	ce Closing price	/olume	Open Interest	Volume Open I	Interest Excerise Price
4.400					-	-					-	-						-	-					-	-		0.044
4.800					-	-					-	-						-						-	-		0.048
5.200					-	-					-	-												-	-		0.052
5.600					-	-					-	-						-						-	-		0.056
6.000					-	-					-	-						-						-	-		0.060
6.400					-	-					-	-						-	-					-	-		0.064
6.800					-	-					-	-						-						-	-		0.068
7.200	0.000	0.000	0.000	2.31	-	-	0.000	0.000	0.000	2.33	-	-		0.000	0.000	0.000	0.001	-	-	0.000	0.000	.000	0.006	-	-		0.072
7.600	0.000	0.000	0.000	1.91	-	-	0.000	0.000	0.000	1.94	-	-		0.000	0.000	0.000	0.001	-		0.000	0.000	.000	0.018	-	-		0.076
8.000	0.000	0.000	0.000	1.52	-	-	0.000	0.000	0.000	1.57	-	-		0.000	0.000	0.000	0.006	-	-	0.000	0.000	.000	0.048	-	-		0.080
8.400	0.000	0.000	0.000	1.13	-	-	0.000	0.000	0.000	1.23	-	-		0.000	0.000	0.000	0.024	-		0.000	0.000	.000	0.104	-	-		0.084
8.800	0.000	0.000	0.000	0.788	-	5	0.000	0.000	0.000	0.921	-	-		0.000	0.000	0.000	0.077	-	112	0.000	0.000	.000	0.197	-	-		0.088
9.200	0.000	0.000	0.000	0.499	-	5	0.000	0.000	0.000	0.665	-	-		0.000	0.000	0.000	0.188	-	139	0.000	0.000	.000	0.340	-	-		0.092
9.600	0.000	0.000	0.000	0.285	-	52	0.000	0.000	0.000	0.461	-	-		0.000	0.000	0.000	0.373	-	69	0.000	0.000	.000	0.536	-	-		0.096
10.000	0.000	0.000	0.000	0.143	-	11	0.000	0.000	0.000	0.306	-	5		0.000	0.000	0.000	0.632	-	5	0.000	0.000	.000	0.781	-	-		0.100
11.000	0.000	0.000	0.000	0.015	-	64	0.000	0.000	0.000	0.089	-	-		0.000	0.000	0.000	1.51	-	10	0.000	0.000	.000	1.57	-	-		0.110
12.000	0.000	0.000	0.000	0.001	-	-	0.000	0.000	0.000	0.021	-	-		0.000	0.000	0.000	2.50	-		0.000	0.000	.000	2.51	-	-		0.120
13.000	0.000	0.000	0.000	0.001	-	-	0.000	0.000	0.000	0.004	-	-		0.000	0.000	0.000	3.50	-	-	0.000	0.000	.000	3.50	-	-		0.130
14.000	0.000	0.000	0.000	0.001	-	-	0.000	0.000	0.000	0.001	-	-		0.000	0.000	0.000	4.50	-		0.000	0.000	.000	4.50	-	-		0.140
15.000	0.000	0.000	0.000	0.001	-	-	0.000	0.000	0.000	0.001	-	-		0.000	0.000	0.000	5.50	-	-	0.000	0.000	.000	5.50	-	-		0.150
16.000	0.000	0.000	0.000	0.001	-	-						-		0.000	0.000	0.000	6.50								-		0.160
	Totals:				0	137					0	5	0 0					0	335					0	40	0	0
	Number of	f Trades:				0						0	0					0.	.00						0	0	

Thursday, 28 September, 2023

			M	ultilateral Trar	nsactions[1]		Bilateral ²	Transactions[2]	Stock Borrowing through OTC (volume)[3]		
Lending Products	Underlying Title	Open Interest[5]	Volume(Offered)	Average Weighted	Transactions volume	Average Weighted	Transactions Volume	Average Weighted	Transactions Volume		
ADMIEBOR	ADMIE (IPTO) HOLDING S.A. (CR)	11,500					***		289,606		
AEGNBOR	AEGEAN AIRLINES (CR)								166,789		
ALPHABOR	ALPHA SERVICES HOLD (CR)	200							60,220,726		
OTOELBOR	AUTOHELLAS SA (CR)	1,500							171,191		
AVAXBOR	AVAX S.A. (CR)										
EEEBOR	CC HBC AG (CR)	4,239			1,050	4.88%			47,768		
CENERBOR	CENERGY HOLDINGS (CB)	790							75,073		
ELLAKTORBOR	ELLAKTOR (CR)	2,681							47,963		
ELHABOR	ELVALHALCOR (CR)	848							64,887		
EUROBBOR	EUROBANK HOLDINGS (CR)	16,000							34,120,608		
EYDAPBOR	EYDAP S.A. (CR)	845							224,199		
FFGRPBOR	FOLLI FOLLIE (CR)								886,279		
FOYRKBOR	FOURLIS (CR)	230							11,123		
GEKTERNABOR	GEK TERNA (CR)								3,698		
SARBOR	GR. SARANTIS S.A. (CR)	1,947							70,276		
EXAEBOR	HELLENIC EXCHANGES-A.S.E. (CR)	4,200							211,933		
ELPEBOR	HELLENIQ ENERGY (CR)								324,492		
INTRKBOR	INTRACOM HOLDINGS (CR)										
INKATBOR	INTRAKAT (CR)										
BELABOR	JUMBO SA (CR)	6,505							196,329		
LAMDABOR	LAMDA DEVELOPMENT SA (CR)	400							562,454		
MIGBOR	MIG (CR)	1,586							40,179		
MOHBOR	MOTOR OIL (CR)	19,981							483,624		
MYTILBOR	MYTILINEOS (CR)	2,351							130,689		
ETEBOR	NATIONAL BANK (CR)	541							10,261,148		
OPAPBOR	OPAP (CR)	2,500							1,560,706		
HTOBOR	OTE (CR)	1,000							1,803,393		
PPABOR	P.P.A. S.A. (CR)								65,287		
TPEIRBOR	PIRAEUS FINANCIAL HOLD (CR)	5,000							1,379,230		
PPCBOR	PPC (CR)	3,000							1,279,023		
QUALBOR	QUALITY & RELIABILITY SA (CR)		***				***	***			

Stock Lending Notes

- [1] Multilateral contracts Lending or Borrowing as per Methods 8-1, 8-2 and 8-3-3 (According to ATHEX BoD Resolution No.17)
- [2] Billateral Contracts Lending or Borrowing as per Methods 8-3-1 and 8-3-2 (According to ATHEX BoD Resolution No.20)
- [3] The information concerning OTC Stock Borrowing Transactions is based on the statements of the Dematerialised Securities System (DSS) operators involved and refers to volumes that have been registered up until the previous working day.
- [4] Average Price (Volume weighted)
- [5] The Data concerning Open Interest before the start of trading session

Hellenic Exchanges – Athens Stock Exchange S.A. Market Analysis & Communication Unit

Section 7, 1/2

Daily Official List

Section 7: Stock Lending Analytic Figures

Year: 144 Trading Day No: 185

Thursday, 28 September, 2023

			Mu	ultilateral Tran	sactions[1]		Bilateral ⁻	Fransactions[2]	Stock Borrowing through OTC (volume)[3]
Lending Products	Underlying Title	Open Interest[5]	Volume(Offered)	Average Weighted	Transactions volume	Average Weighted	Transactions Volume	Average Weighted	Transactions Volume
QUESTBOR	QUEST HOLDINGS (CR)	200							46,564
TENERGYBOR	TERNA ENERGY (CR)								262,546
TITCBOR	TITAN CEMENT (CB)	3,154							295,423
VIOBOR	VIOHALCO SA/NV (CB)	744							

Stock Lending Notes

- [1] Multilateral contracts Lending or Borrowing as per Methods 8-1, 8-2 and 8-3-3 (According to ATHEX BoD Resolution No.17)
- [2] Billateral Contracts Lending or Borrowing as per Methods 8-3-1 and 8-3-2 (According to ATHEX BoD Resolution No.20)
- [3] The information concerning OTC Stock Borrowing Transactions is based on the statements of the Dematerialised Securities System (DSS) operators involved and refers to volumes that have been registered up until the previous working day.
- [4] Average Price (Volume weighted)
- [5] The Data concerning Open Interest before the start of trading session

Hellenic Exchanges – Athens Stock Exchange S.A. Market Analysis & Communication Unit

Section 7, 2/2

Daily Official ListYear: 144 Trading Day No: 185Appendix A: Sectors codification for listed companiesThursday, 28 September, 2023

Sectors codification for listed companies

0001010 00	ourioution for notou companies		
12003 -	ETF	10101010	Computer Services
10101015	Software	10102030	Computer Hardware
15101010	Telecommunications Equipment	15102015	Telecommunications Services
20101010	Health Care Facilities	20101025	Health Care Services
20102010	Medical Equipment	20103015	Pharmaceuticals
30101010	Banks	30202000	Diversified Financial Services
30202010	Asset Managers & Custodians	30202015	Investment Services
30204000	Closed End Investments	30302010	Full Line Insurance
30302015	Insurance Brokers	30302025	Property and Casualty Insurance
35101010	Real Estate Holding and Development	35101015	Real Estate Services
35102000	Diversified REITs	35102030	Office REITs
40201040	Rental & Leasing Services: Consumer	40202010	Home Construction
40202015	Household Furnishings	40202020	Household Appliance
40203040	Electronic Entertainment	40204020	Clothing & Accessories
40301010	Entertainment	40301030	Publishing
40301035	Radio & TV Broadcasters	40401010	Diversified Retailers
40401020	Apparel Retailers	40401025	Home Improvement Retailers
40401030	Specialty Retailers	40501010	Airlines
40501015	Travel & Tourism	40501020	Casinos & Gambling
40501025	Hotels & Motels	45101015	Distillers & Vintners
45101020	Soft Drinks	45102010	Farming Fishing Ranching & Plantations
45102020	Food Products	45103010	Tobacco
45201010	Food Retailers & Wholesalers	45201020	Personal Products
50101010	Construction	50101020	Building Roof/Wallboard and Plumbing
50101030	Cement	50101035	Building Materials: Other
50202010	Electrical Components	50203000	Diversified Industrials
50203015	Plastics	50203030	Containers & Packaging
50204000	Machinery: Industrial	50204020	Machinery: Construction & Handling
50205010	Industrial Suppliers	50205020	Back Office Support HR & Consulting
50205030	Forms & Bulk Printing Services	50206015	Commercial Vehicles & Parts
50206030	Marine Transportation	50206060	Transportation Services
55101000	Diversified Materials	55101020	Textile Products
55102000	General Mining	55102010	Iron & Steel
55102015	Metal Fabricating	55102035	Aluminum
60101020	Oil Refining and Marketing	65101010	Alternative Electricity
65101015	Conventional Electricity	65102030	Water

