Εναλλακτική Αγορά Ημερήσιο Δελτίο Συναλλακτικής Δραστηριότητας Alternative Market Daily Official List of Trading Activity

Friday, 13 September, 2024 Year: 17 Trading Day No: 174



ENA Daily Statistical Bulletin

Year: 17 Trading Day No: 174

Friday, 13 September, 2024

Disclaimer:

Hellenic Exchanges – Athens Stock Exchange S.A. (HELEX), endeavors to ensure that the data and other material ("Information") presented on the Daily Official List of the Alternative Market (ena) are accurate and complete, but it is not liable for any errors or omissions of data or /and for the accuracy, credibility, updating and completeness of the aforesaid information nor it has any liability arising directly or indirectly from the use of the above Information.

All contents of the Daily Official List of the Alternative Market (ENA) are provided only for information purposes and do not constitute investment advice or solicitation to invest in securities or other products listed for trading on HELEX.

You acknowledge and agree that HELEX is the owner of any property rights related to any Information appearing on the Daily Official List of the Alternative Market (ENA) including intellectual property rights copyright, trademarks, etc.

The above data are a property of the Hellenic Exchanges – Athens Stock Exchange S.A. and are copyright protected. Users are forbidden to reproduce, modify, copy, sale, transmit or redistribute, by

all reproduction means and methods, part or the whole of the above data, without reference to their source.

Hellenic Exchanges - Athens Stock Exchange S.A.

Thessalonica Stock Exchange Center (T.S.E.C)

Athex Members Guarantee Fund

16-18 Katouni Str., Thessalonica 546 25 Tel: (2310) 567.667, Fax: (2310) 530.545

14-16 Fidiou Str., Athens 106 78, Tel: (210) 33.04.682, Fax: (210) 33.04.155

Hellenic Republic Capital Market Commission

1 Kolokotroni Str. & 1 Stadiou Str., Athens 10562 Tel: (210) 33.77.100 Fax: (210) 33.77.173

Hellenic Exchanges - Athens Stock Exchange S.A. Sales & Business Development Division

ENA Daily Statistical Bulletin

Year: 17 Trading Day No: 174

Friday, 13 September, 2024

Table of Contents

Section 1: Trading Session Statistical Data

Summary of Market

Athex Indices

Analytic Figures for Athex Market's Boards and Categories

Section 2: Shares Transactions Data

Shares Transactions Data

Shares' Notes

Section 3: Shares Other Transactions Data

Blocks Data

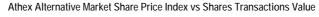
Rights Data

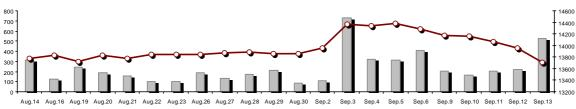
Section 4: Bonds Transactions Data

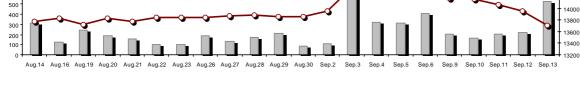
Non Convertible Corporate Bonds - Alternative Market

Section codification follows the corresponding from the Greek version of Daily Official List for reference purposes.

Summary of Market







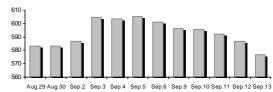
Total Transactions Value (€): Athex Capitalisation (€): Daily change: € | % Yearly Avg Capitalisation: € | % chng prev year Avg Athex Alternative Market Share Price Index | % daily chng Athex Alternative Market Share Price Index Capitalisation (€) Daily change (€)

Shares Transactions Value (€)

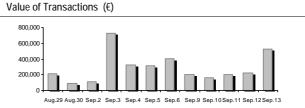
523,044.45 576,681,961.15 -10,313,748.67 -1.76% 614,996,015.68 49.16% 13,704.49 -1.76% 576,681,961.15 -10,313,748.67



Athex Alternative Market Share Price Index | % daily



Shares Transactions Value (€)	523,044.45	
Daily change: € %	301,329.93	135.91%
YtD Avg Trans. Value: € % chng prev year Avg	1,008,184.30	87.21%
Blocks of Shares Transactions Value (€)	0.00	



Bonds Transactions Value (thou. €)

0.00

Shares Transactions Volume (pieces)	4,261,204.00	Volume of Transactions
Daily change: pieces %	3,246,899.00 320.11%	5,000,000
YtD Avg Volume: pieces % chng prev year Avg	4,347,747.77 24.64%	
Blocks of Shares Transactions Volume (pieces)	0.00	3,000,000 2,000,000 1,000,000 Aug.29 Aug.30 Sep.2 Sep.3 Sep.4 Sep.5 Sep.9 Sep.10Sep.11Sep.12Sep.13

Bonds Transactions Volume

0

Shares Trades Number	533	ľ	Number of Trades	
Daily change: number %	257	93.12%	1,000]	
YtD Avg Derivatives Trades number % chng prev year Avg	926	36.81%	800 -	
Number of Blocks of Shares	0		400 - 200 - Aug.29 Aug.30 Sej	p.2 Sep.3 Sep.4 Sep.5 Sep.6 Sep.9 Sep.10 Sep.11 Sep.12 Sep.13

Number of Bonds Transactions

Daily Fluctuation of Athex Alternative Market Price Index

0



ENA Daily Statistical Bulletin Section 1: Trading Session Statistical Data							Υ		ng Day No: 174 eptember, 2024
Athex Indices									
Index name	13/09/2024	12/09/2024	pts.	%	Min	Max	Year min	Year max	Year change
ATHEX Alternative Market Price Index	13,704.49 Œ	13,949.59	-245.10	-1.76%	13,704.49	13,949.59	9,352.11	15,217.49	46.54% #

Analytic Figures for Athex Market's Boards and Categories

Total Traded
Shares
10
0/6/4
576,681,961.15
1,008,184.30
523,044.45
523,044.45
0.00
0.00
0.00
4,347,748
4,261,204
4,261,204
0
0
0
926
533
533
0
0
0

Trading Details by Sector

Code	Sectors	Gain / Lose / Same	Number of Trades	Transactions Volume	Transactions Value	% of Total Trans. Value
3020 -	Financial Services	0 / 4 / 0	468	4,252,068	510,553.06	97.61%
4510 -	Food Beverage & Tobacco	0/0/0				
2010 -	Health Care	0/0/0				
5020 -	Industrial Goods & Services	0/1/1	14	3,151	2,035.71	0.39%
4040 -	Retail	0/0/1	25	3,610	2,713.95	0.52%
1010 -	Technology	0/1/2	26	2,375	7,741.73	1.48%

ENA Daily Statistical Bulletin

Section 1: Trading Session Statistical Data

Year: 17 Trading Day No: 174

Friday, 13 September, 2024

Top 10 best & worst performing Shares

With positive Price change	Closing price	change	With negative Price change	Closing price	change
SOFTWeb (CR)	1.76	0.00% ¬	PHOENIX VEGA (CR)	0.085	-3.73% Œ
MED S.A. (CR)	0.770	0.00% ¬	DOPPLER (CR)	0.690	-2.82% Œ
FOODLINK S.A. (CR)	0.348	0.00% ¬	GALAXY COSMOS MEZZ (CR)	0.700	-2.78% Œ
OPTRONICS TECHNOLOGIES (CR)	1.48	0.00% ¬	CAIRO MEZZ (CR)	0.380	-2.56% Œ
			SUNRISEMEZZ (CR)	0.311	-1.58% Œ
			REAL CONSULTING (CR)	3.54	-0.28% Œ
With the highest Transactions Value	Value (thou. €)	change	With the highest Transactions Volume	Volume	change
PHOENIX VEGA (CR)	320.65	-3.73% Œ	PHOENIX VEGA (CR)	3,748,366	-3.73% Œ
CAIRO MEZZ (CR)	112.93	-2.56% Œ	CAIRO MEZZ (CR)	296,814	-2.56% Œ
SUNRISEMEZZ (CR)	54.04	-1.58% Œ	SUNRISEMEZZ (CR)	174,262	-1.58% Œ
GALAXY COSMOS MEZZ (CR)	22.93	-2.78% Œ	GALAXY COSMOS MEZZ (CR)	32,626	-2.78% Œ
REAL CONSULTING (CR)	7.08	-0.28% Œ	MED S.A. (CR)	3,610	0.00% ¬
MED S.A. (CR)	2.71	0.00% ¬	DOPPLER (CR)	2,600	-2.82% Œ
DOPPLER (CR)	1.84	-2.82% Œ	REAL CONSULTING (CR)	1,995	-0.28% Œ
SOFTWeb (CR)	0.59	0.00% ¬	FOODLINK S.A. (CR)	551	0.00% ¬
FOODLINK S.A. (CR)	0.20	0.00% ¬	SOFTWeb (CR)	330	0.00% ¬
OPTRONICS TECHNOLOGIES (CR)	0.07	0.00% ¬	OPTRONICS TECHNOLOGIES (CR)	50	0.00% ¬

Number of Listed Shares	Nominal Value		nds [1] 022 20	Date of L 23 Dividend [2	ast Coupon P] Right	Note	Shares	Closing price	% change	Previous closing price/date	Open Price price min	Price La max pr	ast Avg rice price	Last Bid [7]	Last Ask [7]	P/E after tax	_K Year	Volume	Trades	Transactions Value	Company Mkt Year lo Value (€) [3,5]	w Year Sector[high 4]
309,096,827	0.100				29/09/2020		CAIRO MEZZ (CR)	0.380	-2.56 Œ	0.390 12/09/2024	0.385 0.37	7 0.389 0	.380 0.380	2997@0.378	4118@0.380	0.96	2023	296,814	140	112,926.56	117,456.790.160	0.470 30202010
12,481,290	0.040			19/08/200	8 14/06/2024		DOPPLER (CR)	0.690	-2.82 Œ	0.710 11/09/2024	0.720 0.69	0.720 0	.690 0.707	20@0.690	250@0.715			2,600	10	1,839.00	8,612.090.568	1.33 50204000
3,120,000	0.100				10/08/2023		DOTSOFT (CR)	13.50		13.50 03/09/2024				440@13.70	50@14.80						42,120.00 4.24	13.50 10101010
14,791,000	0.360			05/05/201	0 12/05/2008		EUROXX (CR)	4.20	¬	4.20 12/07/2024						16.80	2023				62,122.20 4.00	4.20 30202015
33,352,551	0.100			12/06/201	2 25/08/2023		FOODLINK S.A. (CR)	0.348	7	0.348 12/09/2024	0.357 0.35	7 0.357 0	.357 0.357	1500@0.344	400@0.359			551	4	196.71	11,606.690.340	0.590 50205010
86,941,164	0.164				14/12/2023		GALAXY COSMOS MEZZ (CR)	0.700	-2.78 Œ	0.720 12/09/2024	0.701 0.69	5 0.715 0	.700 0.703	1999@0.701	150@0.705	11.24	2023	32,626	58	22,934.11	60,858.810.482	0.890 30202010
11,917,870	0.240				07/07/2023		MED S.A. (CR)	0.770	¬	0.770 12/09/2024	0.780 0.73	0.780 0	.780 0.752	200@0.730	821@0.780			3,610	25	2,713.95	9,176.760.725	1.23 40401020
7,300,000	0.500		0.03870.	0499 26/08/202	4 28/02/2008		MEDITERRA (CR)	1.44	¬	1.44 02/09/2024				50@1.31	100@1.54	27.37	2023				10,512.00 1.22	1.74 45102020
3,333,500	0.300			13/07/202	0 09/12/2008		OPTRONICS TECHNOLOGIES (CR)	1.48	¬	1.48 05/08/2024	1.47 1.4	7 1.47	1.47 1.47		370@1.47	23.17	2023	50	1	73.50	4,933.58 1.25	1.86 10102015
1,250,367,229	0.021				29/11/2023		PHOENIX VEGA (CR)	0.085	-3.73 Œ	0.088 12/09/2024	0.088 0.08	0.088 0	.085 0.086	38600@0.085	4000@0.086	9.51	2023	3,748,366	215	320,654.03	106,406.250.045	0.106 30202010
21,500,000	0.400	0.03	0.03	0.04 29/08/202	4 06/08/2021		REAL CONSULTING (CR)	3.54	-0.28 Œ	3.55 12/09/2024	3.55 3.5	4 3.64	3.54 3.55	11262@3.52	150@3.63			1,995	16	7,082.28	76,110.00 2.55	4.32 10101010
5,130,000	0.120				23/07/2024		SOFTWeb (CR)	1.76	7	1.76 12/09/2024	1.82 1.7	5 1.82	1.75 1.78	80@1.66	450@1.75			330	9	585.95	9,003.150.900	2.68 10101015
178,623,895	0.081				29/11/2023		SUNRISEMEZZ (CR)	0.311	-1.58 Œ	0.316 12/09/2024	0.307 0.30	7 0.316 0	.314 0.310	203@0.316	91840@0.314	14.07	2023	174,262	55	54,038.36	55,552.030.210	0.399 30202010
857,210	1.05			08/06/201	0 12/03/2010		VIDAVO (CR)	2.58	7	2.58 22/08/2024						17.84	2023				2,211.60 2.00	2.74 20101025

ENA Daily Statistical Bulletin

Section 2: Shares' Notes

Year: 17 Trading Day No: 174

Friday, 13 September, 2024

Shares' Notes

Code Note text

- () Adjusted dividends.
 - Last adjusted closing price.
- [1] Net dividends.
- [2] The "Date of Last Coupon" for New listings refers to the date company's stocks started to trade in Athex
- [3] The Company Market Value is refered to the number of listed shares
- [4] Sectors codification can be found in Appendix A
- [5] The Market Value refers to the total number of shares listed (including their several classes) in the exchange by the company.
- [6] P/E greater than 100
- [7] Last view of the Order Book before the end of the trading session

ENA Daily Statistical Bulletin		Year: 17 Trading Day No: 17						
Section 3: Shares Other Transactions Data		Friday, 13 Septe	mber, 2024					
Blocks Data								
Stocks	Block Volume	Price	Block Trade Value	Time of approval	Note			
No Blocks Transactions.								

Blocks Notes		
2 - SPOT 1 or SPOT 2 Packet	11 - Total Assets > 500 bil	
3 - Block with Short Selling	12 - Sell Offer through Athex	
4 - Buy to Close Block	13 - Forced Sale of NMOE	
6 - Simultaneous Constitution	14 - Restoration Packet	
7 - Repurchase Agreement	15 - Market Maker Packet	
8 - Dispersion's Achievement (Not Listed)	16 - Short Selling	
9 - Dispersion's Achievement (Listed)	18 - SPOT 1 Packet	
10 - Share Capital Majority of Greek State (> 50 bil)	20 - Method 6-1 Packet	

ENA Daily Statistical Bulletin Year: 17 Trading Day No: 174 Section 3: Shares Other Transactions Data Friday, 13 September, 2024 Rights Data Trading until Transactions Value Last Bid Occured Exercise Exercise Price Price Closing Last Ask Trades Rights Volume date from until min price max

No Rights Transactions.

ENA Daily Statistical Bulletin

Year: 17 Trading Day No: 174

Bonds Transactions Data

Friday, 13 September, 2024

Non Convertible Corporate Bonds - Alternative Market

Num Listed Nominal price Bonds	Issue price	Today's Rate	Exp. Date	Duration (years)	Note		attached Preffered	Tradin	Non Convertible Corporate Bonds -	Accrued Int.	Yield.T.Mat	Price min	Price ma	x :losing price	Previous closing price/date	Volume	Transactions Value	Last order Price Buy	/ Sell	Date	Year min	Year max
4,075 1,000.00	1,000.00	4.50	22/12/2026	5		6		1	R ENERGY 1 S.A. (Non Convertible)	10.5000	4.0020				100.0000 12/09/2024			99.0000	В	13/09/2024	98.0000	100.0000
6,500 506.00	1,000.00	5.50	22/12/2024	7		14		1	DELTA TECHNIKH S.A. (Non Convertible)	6.4937	6.1290				99.2000 11/09/2024			98.5005	В	13/09/2024	97.7978	100.0000

Corporate Bonds Notes

Transactions Volume = (Pieces) * (Nominal Price). Transactions Value = (Pieces) * (Nominal Price) * (price %) + (Accrued interest).

The price of a Bond is stated as a percentage (%) of Bond's Nominal Price.

Nominal Price in Euros (€), except if it is noted differently.

Hellenic Exchanges - Athens Stock Exchange S.A. Sales & Business Development Division

